HALCYON INNOVATE SUSTAIN SUCCEED

CORPORATE REPORT 2020

Book Two: Corporate Governance and Financial Reports

CONTENTS



91	Supplemental Information on Directors Seeking Re-election

- **101** Audited Financial Statements
- **168** Statistics of Shareholdings

CORPORATE INFORMATION

Board of Directors

Liu Hongsheng (Non-Executive Chairman) Li Xuetao (Executive Director and CEO) Alan Nisbet (Lead Independent Director) Liew Choon Wei (Independent Director) Lam Chun Kai (Independent Director) Eddie Chan Yean Hoe (Independent Director) Wang Wei (Non-Executive Director) Qin Jinke (Non-Executive Director)

Audit Committee

Alan Nisbet (Chairman) Liew Choon Wei Lam Chun Kai Eddie Chan Yean Hoe Qin Jinke

Remuneration Committee Liew Choon Wei (Chairman)

Alan Nisbet Liu Hongsheng

Nominating Committee

Lam Chun Kai (Chairman) Alan Nisbet Liew Choon Wei Qin Jinke

Strategy and Investment Committee Liu Hongsheng (Chairman) Alan Nisbet Lam Chun Kai Li Xuetao

Company Secretary Liew Guat Yi

Halcyon Agri | Corp Book 2: Corporate G

Registered Office and Corporate Headquarters

180 Clemenceau Avenue #05-02 Haw Par Centre Singapore 239922 Tel: +65 6460 0200 Fax: +65 6460 0850 Website: www.halcyonagri.com

Investor Relations

180 Clemenceau Avenue #05-02 Haw Par Centre Singapore 239922 Email: investor@halcyonagri.com

Share Registrar

Boardroom Corporate & Advisory Services Pte Ltd 50 Raffles Place #32-01 Singapore Land Tower Singapore 048623 Tel: +65 6536 5355 Website: www.boardroomlimited.com

Auditors

Ernst & Young LLP One Raffles Quay North Tower Level 18 Singapore 048583 Tel: +65 6535 7777 Audit Engagement Partner: Yee Woon Yim (from financial year ended 31 December 2019)

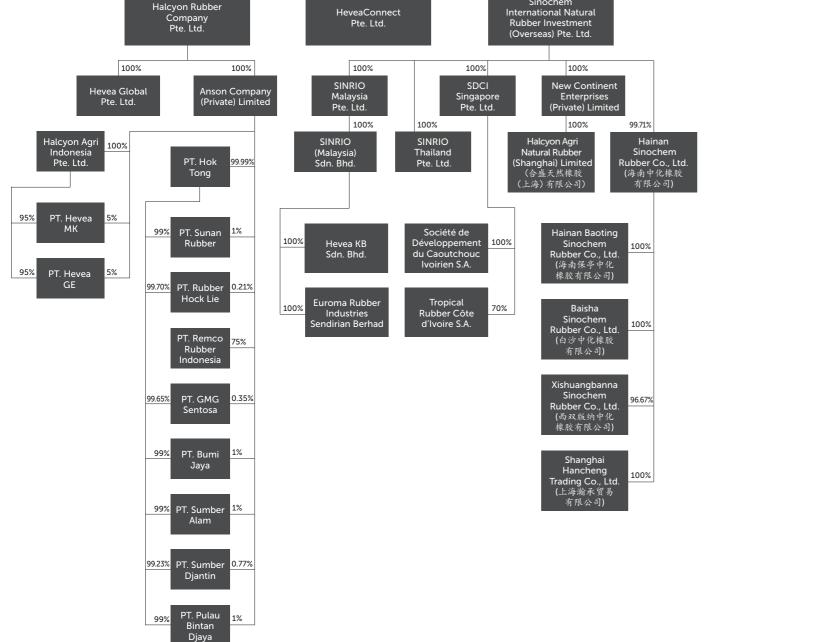
Principal Bankers China Construction Bank Corporation DBS Bank Ltd. PT. Bank Central Asia ING Bank N.V. Crédit Agricole Corporate and Investment Bank Deutsche Bank AG Wells Fargo Bank Afriland First Bank CIMB Bank Berhad United Overseas Bank

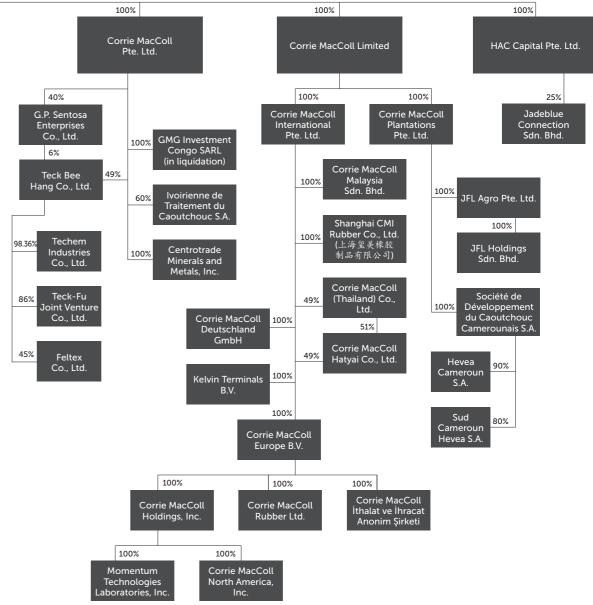


CORPORATE STRUCTURE

100%







CORPORATE STRUCTURE

As at 30 April 2021

Halcyon Agri Corporation Limited (the "Company" or "HAC" and together with its subsidiaries, the "Group") aspires to the highest standard of corporate governance practices, and continues to integrate sustainability development into the Group's business approach as the Group believes that these are the pillars that support long-term value creation. The global COVID-19 pandemic has affected the world in different ways. The robust corporate governance framework has helped the Company to navigate the unprecedented challenges brought by the COVID-19 pandemic. Good governance will continue to be the cornerstone for the Company to manage and thrive in the post-pandemic environment.

The Board of Directors (the "Board") continue to focus on driving sustainable business growth, business model innovation and embrace the key tenets of good governance. It adopts an inclusive approach to balance the needs and interests of the Company's material stakeholders, and remains committed to create and maximise long-term shareholder value during these challenging times.

This report describes the Group's ongoing efforts to enforce best practices in corporate governance in all aspects of the Group's operations, as well as the practices implemented throughout the financial year ended 31 December 2020 ("FY2020"). The Board is pleased to report that the Group has adhered to all material principles and provisions of the Code of Corporate Governance 2018 (the "Code"), and wherever applicable, the disclosure guide developed by the Singapore Exchange Securities Trading Limited ("SGX-ST") in January 2015, together with other applicable laws, rules and regulations, including the Listing Manual (the "Listing Manual") of the SGX-ST.

The disclosure of our corporate governance framework and practices in this report has been approved by the Board. To provide shareholders of the Company (the "Shareholders") a quick access to particular area(s) of interest, a summary disclosure on the Company's compliance with the Code can be found on pages 89 to 90 of this annual report.

KEY FEATURES OF THE BOARD

Overview of Board Composition

- 1 Non-executive
- Non-independent Chairman (the "Chairman")Liu Hongsheng
- 1 Executive Director • Li Xuetao
- 4 Independent and Non-executive Directors (the "Independent Directors")
 - Alan Nisbet
 - Liew Choon Wei
 - Lam Chun KaiEddie Chan Yean Hoe
- 2 Non-executive and Non-independent Directors
 - Wang WeiQin Jinke

- Separation of the role of Chairman and Chief Executive Officer ("CEO")
- Chairman and CEO are not related to each other, there is no familial relationship existing between them
- Independent Directors make up 50% of the Board
- Non-executive Directors make up a majority of the Board
- None of the Independent Directors have served for more than nine
 (9) years
- Diversity of skills, knowledge and broad range of experience the Board comprises members with political or geopolitical savvy, retired audit firm partners and Directors who have years of experience in formulating corporate strategy and have in-depth knowledge of the rubber business
- Collectively they possess extensive global business experience
- None of the Directors hold more than six (6) directorships (without other executive roles) or four (4) directorships (with other executive roles) in listed companies
- No alternate directors appointed
- Each Director has been submitted for re-nomination and re-appointment at least once during the past three (3) years

Overview	of	Board	Committees
----------	----	-------	------------

Board Committee	Composition	Key Areas of Oversight Delegated to it by the (Not exhaustive)
Audit Committee ("AC")	Five (5) members:	Financial reporting
	Alan Nisbet (Chairman)	Internal and external audit processes
	Liew Choon Wei	Interested person transactions
	• Lam Chun Kai	Internal controls and risk management syst
	• Qin Jinke	Whistleblowing arrangements
	Eddie Chan Yean Hoe	
	Four (4) out of five (5) members are Independent Directors	
	All members are Non-executive Directors	
Nominating Committee ("NC")	Four (4) members: Lam Chun Kai (Chairman) 	 Succession plans for Directors, in particular the appointment and/or replacement of the Chairman, the CEO and key management personnel ("KMP")
	Alan NisbetLiew Choon Wei	Performance of the Board
	• Qin Jinke	Board and Director independence
	Three (3) out of four (4) members are Independent Directors	Board orientation, training and developmer
	All members are Non-executive Directors	
Remuneration Committee	Three (3) members:	Remuneration policies and framework
("RC")	Liew Choon Wei (Chairman)	Remuneration for the Board and KMP
	Alan Nisbet	Specific remuneration packages for each Di
	• Liu Hongsheng	and KMP
	Two (2) out of three (3) are Independent Directors	
	All members are Non-executive Directors	
Strategy and Investment	Four (4) members:	Strategy development and strategic direction
Committee ("StratCom")	• Liu Hongsheng (Chairman)	Major investment or divestment plans
	• Alan Nisbet	Capital and assets management
	• Lam Chun Kai	
	• Li Xuetao	
	Three (3) out of four (4) members are Non- executive Directors	

CORPORATE GOVERNANCE REPORT

Key Information of Directors

	Rey mormation of Directors									
DI	RECTOR			MEETING AT nuary to 31 [TENDANCE December 20	20)		тоти	(FY2020)	ON (SGD)
•	Age	General Meeting	Board	AC	NC	RC	StratCom	Basic/ Fixed	Directors' Fee	Other Compensation
•	Position and appointment date		()			hold)		Salary		
•	Last re-elected date (if applicable)				led meetings					
•	Length of Directorship as of 31 December 2021	1	8	4	1	1	1			
•	Present and past three (3) years Directorships in other listed companies (if any)									
Liu	Hongsheng									
•	54	1	5	-	-	-	1		Total: 114,103	.26
•	Non-executive Non-independent Chairman since 16 January 2017							NA ⁽²⁾	114,103.26	NA ⁽²⁾
•	Last re-elected on 23 April 2019									
•	4.9 years									
•	Executive Director of Sinochem International Corporation									
Ala	an Nisbet									
•	70	1	8	4	1	1	1		Total: 112,12	25
•	Lead Independent Director since 7 January 2013							NA ⁽²⁾	112,125	NA ⁽²⁾
•	Last re-elected on 23 April 2018									
•	8.9 years									
•	Independent Director of KrisEnergy Ltd, Standard Chartered Bank (Singapore) Limited, Ascendas Property Fund Trustee Pte Ltd (trustee-manager of Ascendas India Trust) and Keppel REIT Management Limited (manager of Keppel REIT)									

DIRECTOR MEETING ATTENDAN (1 January to 31 Decembe General AC NC . Age Board Meeting Position and appointment date (Number of scheduled meet Last re-elected date (if applicable) 1 1 8 4 Length of Directorship as of 31 December 2021 Present and past three (3) years Directorships in other listed companies (if any) Liew Choon Wei • 66 1 1 8 4 Independent Director since 1 October 2014 Last re-elected on 23 April 2019 • 7.2 years Independent Director of F J Benjamin Holdings Ltd, The Holdings Ltd, The Hour Glass Limited, Frasers Hospitality Asset Management Pte Ltd (manager of Frasers Hospitality Real Estate Investment Trust) and Frasers Hospitality Trust Management Pte Ltd (trustee-manager of (trustee-manager of Frasers Hospitality Business Trust) Wang Wei • 41 1 8 -_ Non-executive Nonindependent Director since 3 May 2017 Last re-elected on 26 June 2020 • 4.6 years Qin Jinke **4**⁽¹⁾ • 50 1 8 _ Non-executive Nonindependent Director since 1 January 2018 Last re-elected on 26 June 2020



CORPORATE GOVERNANCE REPORT

NCE er 2020)			ΤΟΤΑ	L REMUNERATIO (FY2020)	N (SGD)
	RC	StratCom	Basic/ Fixed Salary	Directors' Fee	Other Compensation
tings hel	d)				
	1	1			
	1	-		Total: 90,250	
			NA ⁽²⁾	90,250	NA ⁽²⁾
				Total: 59 000	
	_	-	NA ⁽²⁾	Total: 58,000 58,000	NA ⁽²⁾
	_	-		Total: 66,559.7	8
			NA ⁽²⁾	66,559.78	NA ⁽²⁾

DI	RECTOR				TENDANCE December 20	020)		τοτα	L REMUNERATIO (FY2020)	ON (SGD)
•	Age	General Meeting	Board	AC	NC	RC	StratCom	Basic/ Fixed	Directors' Fee	Other Compensation
•	Position and appointment date _							Salary		
•	Last re-elected date (if		(Numbe	er of schedu	led meetings	s held)				
	applicable)	1	8	4	1	1	1			
•	Length of Directorship as of 31 December 2021									
•	Present and past three (3) years Directorships in other listed companies (if any)									
La	m Chun Kai									
•	73	1	8	2	-	-	-		Total: 69,722.	11
•	Independent Director since 23 April 2019							NA ⁽²⁾	69,722.11	NA ⁽²⁾
•	2.7 years									
Li	Xuetao									
•	50	-	7 ⁽¹⁾	2 ⁽¹⁾	-	-	-		Total: 200,00	0
•	Executive Director and CEO since 26 June 2020							200,000	NA ⁽³⁾	None
•	1.5 years									
Ed	die Chan Yean Hoe									
•	65	-	2	1 ⁽¹⁾	-	-	-		Total: 23,331.	52
•	Independent Director since 28 July 2020							NA ⁽²⁾	23,331.52	NA ⁽²⁾
•	1.4 years									
Je	remy Goon Kin Wai									
•	48	1	5	-	-	-	-		Total: 31,902.	17
•	Independent Director from 2 November 2017 to 14 July 2020 (Resigned)							NA ⁽²⁾	31,902.17	NA ⁽²⁾
Ro	bert Meyer									
•	47	1	5	2 ⁽¹⁾	1 ⁽¹⁾	1 ⁽¹⁾	1		Total: 723,18	5
•	Executive Director and CEO from 8 July 2010 to 26 June 2020 (Resigned)							450,000	NA ⁽³⁾	273,185
Pa	scal Demierre									
•	47	1	5	2	1 ⁽¹⁾	1	-		Total: 432,44	4
•	Executive Director and Chief Corporate Officer from 8 July 2010 to 26 June 2020 (Resigned)							330,000	NA ⁽³⁾	102,444

DIRECTOR		-	NEETING AT nuary to 31	
• Age	General Meeting	Board	AC	NC
Position and appointment date				
Last re-elected date	(;¢	(Numbe	er of schedu	led meetin
applicable)	1	8	4	1
Length of Directorsh as of 31 December 20				
 Present and past thre (3) years Directorship in other listed companies (if any) 				
Randolph Khoo				
• 57	1	5	2	1
 Independent Direct from 7 January 2012 to 26 June 2020 (Retired) 				
Notes:				
(1) Including attendance	by invitation			

(2) Non-executive Directors are not paid salary, allowance and bonus

(3) Executive Directors are not paid director's fee

The aggregate remuneration of \$\$611,725.84 paid to the non-executive Directors (the "Directors' Fees") for FY2020 is within the threshold limit of \$\$750,000 approved by Shareholders on 26 June 2020. The Directors were remunerated according to the Directors' Fee structure disclosed in the annual report for the financial year ended 31 December 2019.

Remuneration of each of the Executive Directors comprising basic salary as well as a variable bonus (if any) which is subject to review by the RC and the Board, and is paid in accordance with his service agreement with the Company.

The profile of each Director (including academic and professional qualifications) is presented in this annual report under the section "Board of Directors". For shareholdings of Directors in the Company and its related corporations (if any), please refer to page 101 of this annual report.

BOARD MATTERS

The Board's Conduct of Affairs

The Company is committed to conduct its business with integrity, fairness and transparency and will not tolerate any acts, attempted acts, or assistance with any form of bribery or corruption whether direct or indirect. The Board embraces value creation, innovation, sustainability and ethical business practices, and has embedded them in setting the strategic directions of the Company. It upholds high standards of corporate governance, puts in place a code of conduct and ethics, sets appropriate tone-from-the-top and desired organisational culture, and ensures proper accountability within the Company.

Although COVID-19 crisis has fundamentally changed the way businesses operate, the Company has been able to adapt and adjust to the changing environment, and deliver business outcome while conforming to the prevailing lockdown and other health and safety measures.

The Board has considered that the Company's business model and fundamentals remain resilient to disruption.

Duties of the Board. The principal functions of the Board are to:

- (a) establish corporate values and ethical standards of conduct for the Group;
- (b) oversee the business performance and affairs of the Group and provide entrepreneurial leadership;
- set strategic direction for the Group, maintain the policy and decision-making framework in which the strategy is implemented; (c)
- (d) appropriate balance between risk and the Group's performance;



CORPORATE GOVERNANCE REPORT

CE r 2020)			τοτα	L REMUNERATIO (FY2020)	ON (SGD)
	RC	StratCom	Basic/ Fixed Salary	Directors' Fee	Other Compensation
ings hel	.d)				
	1	1			
	1	-		Total: 45,73	2
			NA ⁽²⁾	45,732	NA ⁽²⁾

establish and maintain a sound risk management framework and adequate internal controls, setting risk appetite to achieve an

- (e) supervise, monitor and review the function and performance of the Group's management and ensure that necessary resources are in place for the Company to meet its strategic objectives;
- (f) review and approve annual budgets, financial plans, major acquisitions and divestment plans, funding and investment proposals;
- (g) ensure transparency and accountability to key stakeholder groups including compliance with relevant laws and regulations as well as the financial reporting standards;
- (h) ascertain and ensure the environmental, social and governance factors that are most material to the Company's long-term goal and viability are integrated into overall company strategy;
- (i) review and approve the appointment of Directors and KMP; and
- (j) instil an ethical corporate culture and promote sustainable development

Delegation of Authority. The Board capitalises on the expertise of the Independent Directors and benefits from delegating certain functions and authority of the Board to the four (4) board committees, namely, the AC, NC, RC and StratCom (collectively, the "Board Committees"). Each Board Committee functions within clearly defined terms of reference ("TOR") which have been approved by the Board. The TOR, committee structure and membership of each committee are reviewed by the Board from time to time.

Except for the chairman of StratCom who is not an independent director, all other Board Committees are led by an Independent Director, to encourage independent oversight and enable the Board to discharge its obligations more effectively. Detailed functions and involvement of the Board Committees are described on pages 79 to 85 of this annual report.

The Board embraces the principle of empowerment, and believes that governance and management are more effective and efficient when they are separated. The day-to-day management, operation and administration of the Group are led by the CEO and the senior management of the Group (collectively, the "Management"), whose are accountable to the Board for their performance in pursuing the long-term success of the Group. The Management collaborates closely with the non-executive Directors and provide insights on the Group's operations.

While the Board Committees and Management are tasked with certain responsibilities all major decision-making remains the ultimate responsibility of the Board as a whole. A written Policy on Board Delegation of Authority (the "Delegation Policy") which set out the framework and mechanisms by which the Board delegates specific standing powers and limits of authority to specified positions, has been adopted. The Delegation Policy aims to balance the need to empower and devolve decision-making to appropriate levels for operational efficiency and to ensure proper systems of control are in place. It provides clear directions to Management on matters that are reserved for the Board's decision and approval, which include the followings:

- (a) overall Group business and budget strategies;
- (b) capital expenditures, investments or divestments exceeding certain material thresholds;
- (c) all capital-related matters including capital issuance and redemption:
- (d) significant policies governing the operations of the Company:
- (e) corporate strategic development and restructuring:
- (f) material interested person transactions which fall within the meaning of the Listing Manual; and
- (g) risk management strategies.

All material transactions are reserved for the Board's decision as a whole, without any individual or group of individuals exercising any considerable concentration of power or influence, or being allowed to dominate the Board's decision making.

In times of heightened uncertainty, it is vital that the Management with a global vision of Group's operation has the capacity and authority to make timely and agile decisions. Delegation of crisis response to the Management has facilitated the Company's ability to guickly adopt the measures required or restrictions relating to COVID-19 pandemic which are imposed by the governing bodies in the countries where it operates.

Conflict of Interest. Directors have a duty to act in the best interests of the Company and are required to take all reasonable steps to avoid situations in which their own personal or business interests directly or indirectly conflict, or appear to conflict, with the interests of the Company. The Policy on Director's Conflicts of Interest complements the Company's corporate governance practices, and serves to guide the Directors in recognising and handling conflict situations. This policy requires any member of the Board or Board Committees who has an interest in a matter being deliberated upon by the Directors to recuse himself from discussions and abstain from participating in the approval process involving the issue of conflict. The Directors are also obliged to comply with disclosures obligations to avoid any possible conflicts of interest.

Board Meetings. The Board meets on a quarterly basis and as warranted by particular circumstances. Eight (8) meetings were scheduled and held in FY2020 to review, discuss and receive updates from Management on the Group's financial performance, annual budget, corporate strategy, business plans, potential corporate actions, capital plans, risk management policies, appointment and re-appointment of Directors, executive remuneration, significant operational matters and development of corporate actions that took place during the year.

The Board believes that meetings between Directors who do not hold executive positions in the Group encourage and promote greater openness and facilitate provision of well-balanced viewpoints to the Board. Lead Independent Director may summon a meeting without the presence of the Management whenever deemed appropriate. Any recommendations or suggestions arising from such meeting will be communicated to the Board or to the Management as appropriate.

The Chairman oversees the setting of Board meeting agendas, and the Directors are encouraged to propose any topic that is deemed appropriate to be discussed. Draft meeting agendas are circulated to the chairmen of the Board and Board Committees in advance for comments, to make sure that all material topics are attended to.

To ensure meetings are held with maximum Director participation, all Board meetings are planned and scheduled in advance after consultation with Directors. In addition, Directors who are not able to be physically present in the Board meetings may participate in the Board and Board Committee meetings by telephone or video conference, as permitted under the Company's Constitution (the "Constitution"). The Constitution also provides that the Board may make decisions and grant approval by way of written resolutions. A list of written resolutions approved by the Board and Board Committees is compiled and circulated during Board and Board Committee meetings.

Social distancing measures and travel restrictions to curb the spread of coronavirus have made virtual Board meeting a necessity, and all the Company's Board and Board Committee meetings held after February 2020 were conducted remotely via electronic means. As the Board has employed board portal technologies since 2014, it is technologically equipped to have virtual meetings. All materials for Board and Board Committee meetings prior to COVID-19 pandemic have been disseminated through the encrypted, secure board portal. The switch from the regular physical meetings to virtual ones does not affect the effectiveness of the Board process and all meeting materials continued to be readily accessible in a timely manner on Directors' tablet devices, laptops or desktop computers. The board portal enhances effectiveness in the boardroom and is especially important to facilitate information flow to and amongst Board members during this pandemic.

The record of Directors' attendance at the Board and Board Committee meetings for FY2020 is set out on pages 73 to 76 of this annual report.

Board Access to Information. The Board has unrestricted access to the Company's records and information. Directors are furnished with complete, adequate and timely information, and they are promptly alerted of changes to the Group's business and financial condition, to assist the Board to make a balanced and informed assessment to decide on matters as and when they arise. Management has been maintaining close coordination and open dialogue with the Board on both the business risks and the workplace health and safety issues posed by COVID-19, to ensure the Directors are fully cognisant of the decisions and actions of the Management.

Documents and adequate information relating to meeting agenda items, including background and explanatory notes, financial statements, budgets, forecasts and progress reports of the Group's business operations and internal audit reports are circulated at least one week prior to each Board and/or Board Committee meeting through the board portal, to allow sufficient time for Directors to comprehensively understand the issues to be deliberated upon and make informed decisions thereon. Senior management personnel who can provide additional insights into the matters at hand, if required, will be invited to attend the meetings to address queries from the Directors.

Analysis report covering the Group's operational performance, financial results, market environment, treasury activities, corporate and business development as well as other relevant information is presented to the Board on a monthly basis. Such regular updates and timely reports allow the Board to monitor the Group's performance as well as Management's performance relating to the goals and objectives set by the Board. All information requested by the Director is provided in a timely manner.

Directors have direct and independent access to Management and may, at any time, request for further explanation, briefings or informal discussions on any aspect regarding the Group that is required for the discharge of Directors' duties and responsibilities. The Directors also have separate and independent access to the Company Secretary at all times. The Company Secretary advises the Board on corporate and administrative matters, facilitates Director's orientation and professional development, and ensures timely and good information flow within the Board and Board Committees, and between Management and the Independent Directors. The Company Secretary or her colleague attends all Board and Board Committees meetings to ensure that Board procedures are followed and that the applicable rules and regulations are complied with. The appointment and removal of the Company Secretary are subject to the approval of the Board as a whole.

Where necessary, a Director may also seek independent legal and other professional advice concerning any aspect of the Group's operations or undertakings at the Company's expense.

Board Composition and Guidance

The Company's Board is effective, comprises professionals with a broad range of experience and industry expertise, who discharge their duties and responsibilities at all times as fiduciaries in the interests of the Company. Taking into account the scope and nature of the Group's operations as well as its strategic direction, and having regard to the Diversity Policy (as defined below), the Company and the Board are satisfied that the Board and Board Committees are of the right size for effective decision-making, has the appropriate balance and mix of skills, expertise, knowledge, experience and collectively possesses the necessary core competencies in diverse areas including accounting, finance, political or geopolitical savvy, business and management, strategic planning and global business experience, for the Board to effectively discharge its duties. The collective skillset and global business experience of the Board enable the Company to sustain and thrive in the COVID-19 pandemic.

Board Composition. The Company's Board size has reduced from 10 members to eight (8) members in FY2020 and all disclosures relating to the appointment and departure of Directors in FY2020 have been announced to the public through SGXNet, in a timely manner. The Board presently consists a non-executive non-independent Chairman, one (1) executive director, four (4) independent directors and two (2) non-executive non-independent directors. There is a strong and independent element on the Board, with the Independent Directors constructively challenge and assist in developing proposals on strategies. The Board continued to function effectively during the year and was able to exercise objective judgement on corporate affairs independently.

The Board has considered the recommendation of the Code which stipulates that the independent directors to make up a majority of the Board where the Chairman is not an independent director. With reference to the common board size of six (6) directors for Singapore-listed companies¹ and having considered the scope and nature of the Group's operations, the Board concluded that it is well-constituted as the current board composition (board size of eight (8) members with 50% of independent directors and 88% of non-executive directors) has a high level of independence and with the right structure to enable the Board to function at optimum levels. Notwithstanding, the Board continues to review the attributes and skills that will enhance heterogeneity in the boardroom.

Board Diversity. The Company views diversity at the Board level as an essential element to build an open, inclusive and collaborative boardroom culture to support its strategic objectives and sustainable development. The Company's Policy on Board Diversity (the "Diversity Policy") endorses the principle that diverse Board should include and make good use of differences between the Directors in terms of professional experience, skills, knowledge, length of service, industry discipline, cultural and educational background, gender, age, ethnicity and other relevant factors. Different social constructs and diversity in thoughts allow the Board to consider issues more holistically and creatively during periods of uncertainty, which is important given the various emerging trends and business disruptions that may come up from time to time, such as COVID-19. The Board promotes the inclusion of different perspectives and ideas, recognises the potential merits of gender diversity in the boardroom and welcomes female directors on board. Where the candidates for appointment as director are relatively equivalent in their levels of required skills and experience, the Board is committed to advancing female candidates, in order to achieve gender diversity and add a broader perspective on the Board

CORPORATE GOVERNANCE REPORT

¹ The Singapore Directorship Report 2018 published by Singapore Institute of Directors indicates that the most common size continues to be six (6) directors.

CORPORATE GOVERNANCE

Chairman, CEO and Lead Independent Director

There is a clear division of responsibilities between the leadership of the Board and the executive responsible for managing the Company's business. The roles of Chairman and the post of CEO are held by separate persons, to ensure an appropriate checks and balances, increased accountability, and greater capacity of the Board for independent decision making where no one individual has unfettered powers of decision-making. The two (2) key roles have fundamentally disparate responsibilities and functions, but complement each other in the overall objective of creating value for Shareholders, and play vital roles in providing the Group with strong leadership and vision.

Chairman. As the Chairman of the Board, Mr Liu Hongsheng leads and ensures the effectiveness of all general meetings and Board meetings. He is responsible for promoting culture of openness and debate of the Board, steering productive and comprehensive discussions between members of the Board and Management on strategic, business and other issues pertinent to the Group, as well as ensuring effective communication with Shareholders and other stakeholders. The Chairman takes a leading role in the Company's drive to achieve and maintain a high standard of corporate governance with the support of the Board, Management and Company Secretary.

CEO. Mr Li Xuetao was appointed as the Company's CEO in June 2020. He possesses in-depth industry knowledge and has the foresight to support the formulation of the Group's strategic direction. Assisted by the management team, the CEO make decisions in all matters affecting the operations, performance and strategy of the Group's businesses, with the exception of those matters reserved for the Board or specifically delegated by the Board to the Board Committees. He oversees the day-to-day management, leads and implements all major initiatives of the Group.

Lead Independent Director. Mr Alan Nisbet has been the Lead Independent Director since 2013 and continues to avail himself to address Shareholders' concerns and acts as a counter-balance in the decision-making process. Shareholders and other stakeholders may approach the Lead Independent Director through the online enquiry form under the Company's website, where all messages will be transmitted to him directly. The Lead Independent Director also plays an additional facilitative role within the Board and provides a channel to non-executive directors for confidential discussion on any concerns and to resolve conflicts of interest as and when necessary. He provides leadership in situation where the Chairman is conflicted, convenes and chairs meetings without the involvement of the Management, which enhance the capacity of the Board for independent decision making.

The roles, duties and responsibilities of the Chairman, CEO, Lead Independent Director and Directors of different classes (executive, non-executive and independent director) are detailed under a Memorandum on Director's Duties and Responsibilities which has been distributed to each Director upon his appointment, and accessible in the board portal.

Board Membership and Performance Evaluation

The Board has a formal and transparent process for the appointment and re-appointment of Directors. The search, nomination and evaluation process is delegated to the NC. The NC comprises four (4) members and is chaired by Mr Lam Chun Kai, an Independent Director. The Lead Independent Director, Mr Nisbet, is also a member of the NC. The NC makes and reviews recommendations to the Board on all nominations for appointments and re-appointments to the Board, the appointment of KMP, the training and development programmes for the Board, and is responsible for the annual evaluation of Board performance.

The NC functions within clearly written TOR approved by the Board and its principal activities are as follows:

Board Appointment. The Board regularly and continually reviews its structure, size and composition to identify the balance of skills, knowledge and experience required for the Board to discharge its responsibilities effectively. Where appropriate, or if circumstances suggest that additional skills or experience is required and that a replacement and/or new appointment is beneficial to the Board, the NC will propose a new appointment or review and evaluate the competencies of candidates proposed by the Management. The NC has a formal and written guide to conduct due diligence checks to assess the suitability of a candidate for appointment as a Director of the Company. To ensure the Company has the opportunity to benefit from all available talent, the evaluation of potential new director is made based on meritocracy, and candidates to contribute to discussions, deliberations and activities of the Board as well as the balance of independent directors on the Board.

In its review of proposal for appointment or re-appointment of each Director as well as KMP, NC will also take into consideration the composition and progressive renewal of the Board, as well as each Director's competencies, principal commitment, contribution and performance (including attendance to the meeting, preparedness, participation and candour), including, if applicable, his or her performance as an independent director. Such appointment or re-appointment which has been recommended by the NC will be deliberated by the Board as a whole, and the appointment are reserved for the Board's decision. The Constitution also spells out the procedures for the appointment of new Directors, along with the re-election and removal of Directors.

The NC is also tasked to recommend and review succession plans for the Company's Directors and senior management, in particular for the Chairman, the CEO and the KMP, taking into account the challenges and opportunities facing the Group and the skills and experience needed in the future. The Company integrates executive development programs into CEO and KMP succession planning, and builds talent internally through training, so that the best internal candidates are identified early and flagged at the Board level. Where necessary or appropriate, the NC may tap on its networks and/or engage external professional headhunters to assist with identifying and shortlisting candidates. The NC can also approach relevant institutions such as the Singapore Institute of Directors, professional organisations or business federations to source for suitable candidates.

Review of Board Independence. The NC reviews and determines whether a Director is independent on an annual basis, and as and when circumstances require. Each of the Independent Directors has submitted a declaration form confirming that he is to be considered independent under the requirements of Rule 210(5)(d) of the Listing Manual as well as the provisions set out in the Code. Taking into consideration the declarations submitted by the Independent Directors, as well as the length that the Director has served on the Board, the NC has determined that each of the Independent Directors is independent in conduct, character and judgement, and has no relationship with the Company, its related corporations, its substantial shareholders or its officers, and there has been no element that could interfere, or be reasonably perceived to interfere, with the exercise of the Director's independent business judgement in the best interests of the Group. It was also noted that none of the Independent Directors have served for a continuous period of nine (9) years or more, and none of them or their family members was employed by, or received significant payment from or provided material services to the Group in FY2020 or in any of the past three (3) financial years.

Board Orientation, Training and Development. The NC oversees and makes recommendations to the Board for training and professional development programs available to Directors, as well as induction for newly appointed Directors. The Board has adopted a set of best practice for Director's training and development which is documented under a Policy on Induction, Training and Development for Directors (the "Training Policy").

The Training Policy serves (i) to assist the new Director who is appointed to the Board for the first time to gain an understanding of his or her roles, duties, obligations and responsibilities as a Director of the Company, as well as the framework within which the Group operates; and (ii) to encourage all Directors to regularly review his or her training and professional development needs, to ensure the Directors have appropriate competencies to effectively fulfill their responsibilities to the Company and its Shareholders as well as stakeholders. A formal letter of appointment setting out the roles of a Director and the time commitment required, as well as information about the Group, its operations, business, practices and governance systems, is also issued to each newly appointed Director to ensure that the Director is aware of his or her duties and obligations.

The induction programme is tailored for each new Director (depending on his or her requirements, skills, qualifications and experience) and will, as a mandatory requirement, request the new Director who has no prior experience as a director of a listed company to attend pre-requisite course for first-time appointee on boards of listed company, to familiarise himself or herself with the roles and responsibilities of a director of a public listed company. Mr Eddie Chan Yean Hoe, the new director appointed in FY2020, has completed the core Listed Entity Director (LED) Programme of the Singapore Institute of Directors organised with the support of the SGX-ST, within three (3) months of his appointment as a Director of the Company.

To ensure each Director fulfils the needed and desired competencies of the Board, and keep abreast of changes to the regulatory environment, Directors are encouraged to attend courses which are relevant to the Directors in discharging their roles and responsibilities, at the Company's expense. The list of available seminars and courses is circulated to Directors through the board portal. Reading materials in connection with professional developments and applicable regulatory updates or amendments to relevant laws, rules and regulations are also disseminated to Directors through the board portal. Comprehensive and useful information covering the duties and obligations of a Director, TOR of Board Committees, Group's business activities, strategic directions, policies and key areas of operations of the Group, are also provided in the resource centre under the board portal, and is accessible to all Directors. All Directors would be offered the opportunity to visit the Group's major operational sites and meet with any of the senior executives of the Group.

The Management regularly update the Board and provide insights on business and strategic developments at meetings. The Group's external auditors, Ernst & Young LLP ("EY"), regularly brief the AC members on changes to and new developments of accounting and reporting standards and/or regulatory environment.

Commitment to the Board. Directors of the Company are required to notify the Board of any new appointment of directorships to listed companies or other principal commitments, for the Board or NC to consider and to evaluate whether such Director is able to commit the time to adequately carried out his duties as a Director of the Company.

To ensure that each Director is able to devote sufficient time and attention to carrying out his role in accordance with his duties, the Board has determined that the maximum number of listed company board representations each Director of the Company is allowed to hold is as follows:

(a) directorships without other executive roles - Six (6)

(b) directorships with other executive roles - Four (4)

Rotation and Re-election of Directors. At each annual general meeting ("AGM"), Directors constitutes not less than one-third of the Board are required to retire from office by rotation, and a Director shall submit himself for re-nomination and re-election at regular intervals of at least once every three (3) years. These requirements are clearly stated in the Company's Constitution and each member of the Board has submitted himself for re-nomination and re-appointment at least once, during the past three (3) years.

Directors appointed after the Company's AGM held in 2020 ("2020 AGM") to fill the casual vacancies, being Mr Li Xuetao and Mr Eddie Chan, shall hold office only until the forthcoming AGM. Pursuant to the Constitution, they are eligible and will submit themselves for re-election, but shall not be taken into account in determining the Directors who are to retire by rotation at the forthcoming AGM. Mr Alan Nisbet, Mr Liew Choon Wei and Mr Lam Chun Kai, being Directors who have been longest in office since their last election, have submitted themselves for re-nomination and re-election.

Pursuant to Rule 210(5)(d)(iii) of the Listing Manual which will take effect from 1 January 2022, Mr Nisbet, having served on the Board since 7 January 2013, will not be considered as an Independent Director from 7 January 2022. For Mr Nisbet to continue in office as an Independent Director, the resolution to consider his re-appointment would be submitted for two (2) tiers voting process, i.e. by (i) all Shareholders and (ii) all Shareholders, excluding the Directors, the CEO and their associates, in the forthcoming AGM.

Each of the Directors who is subject to re-election at the forthcoming AGM has abstained himself from making any recommendation and/or participating in any deliberation in respect of the assessment of his own re-election as the Directors. At the recommendation of the NC and with the approval of the Board, resolutions for the re-appointment of Mr Li, Mr Eddie Chan, Mr Nisbet, Mr Liew and Mr Lam as Directors of the Company will be tabled at the forthcoming AGM for Shareholders' approval. They will, upon re-appointment as Directors, hold the same office in the Board and Board Committees immediately held before their re-appointment.

For information required under Rule 720(6) and Appendix 7.4.1 of the Listing Manual in respect of the Directors seeking re-election at the AGM, please refer to pages 91 to 100 of this annual report.

Board Performance Evaluation. The NC decides how the Board's performance may be evaluated and take charge of the annual assessment of the effectiveness of the Board as a whole and of each Board Committee, as well as the contribution of the Chairman and each Director to the effectiveness of the Board. The performance of the Board and each of the Board Committees is assessed by the NC on its overall effectiveness in accomplishing its goals and discharging its responsibilities based upon the following criteria:

(a) Board size and composition;

(b) Board governance processes;

CORPORATE GOVERNANCE REPORT

- (c) Board information and accountability
- (d) Board's performance in relation to discharging its principal functions;
- where practical, financial references which include return on capital employed, return on equity, debt to equity ratio, dividend payout (e) ratio, economic value added, earnings per share, and total shareholder return (i.e. dividend plus share price increase over the year); and
- (f) Board Committee performance, qualification and effectiveness in relation to discharging their responsibilities set out in their respective TOR

The evaluation of Chairman aims to assess his leadership, commitment as well as his relationship with Board members, whereas the individual directors are evaluated based on his dedication and understanding of role, preparedness and participation in the meetings, as well as quality of inputs to matters deliberated by the Board.

A formal evaluation questionnaire was tabulated and circulated to all Directors via the board portal for Directors to rate and provide feedback on the performance of the Board, the Board Committees, the Chairman and each Director for FY2020. The assessment provides insights into the functioning of the Board, whilst identifying areas that might need strengthening and development. Directors are invited to provide their views and suggestions for any specific areas where improvements may be made to improve Board effectiveness. Every Director is also requested to complete an assessment of each Director's contributions, including himself, to the effectiveness of the Board, on anonymous basis.

The findings of the Board evaluation (including feedback and comments received from the Directors) are analysed and discussed by the NC. in consultation with the Chairman of the Board to identify areas for improvement and any training required to further enhance the effectiveness of the Board. The Board will then review feedback from the NC collectively and will decide and agree on action plans.

Following the review for FY2020, the NC and the Board are satisfied that the Chairman as well as each Director has contributed to the overall effectiveness of the Board and demonstrates commitment to his roles on the Board, and that the Board and Board Committees operate effectively and have met their respective performance objectives. Notwithstanding that certain Directors have multiple board representations. these multiple directorships are not in conflict with the interests of the Company, and are within the maximum number of listed company board representations each Director of the Company is allowed to hold. No external facilitator was used in the evaluation process.

Strategy and Investment Committee

The StratCom consists of four (4) members and chaired by the Board's Chairman, Mr Liu. StratCom's governing processes, duties and responsibilities have been documented under written TOR approved by the Board. StratCom supports the Board in the following areas:

- defining and monitoring the Company's strategic direction; (a)
- reviewing and evaluating significant capital deployment and asset management; and (b)
- working with the Management to oversee and review significant strategic decisions as well as major investment or divestment plans. (c)

One (1) StratCom meeting was held in FY2020 to review the Group's prospects and long-term development strategic planning.

REMUNERATION MATTERS

The Company's remuneration policy seeks to ensure that the level and structure of remuneration are appropriate and proportionate to the sustained performance and value creation of the Group, taking into account the strategic objectives of the Group. Reviewing and making recommendations to the Board on the framework of remuneration for the Board and KMP as well as the specific packages for each Director and the KMP, are the key functions of the RC.

Remuneration Committee

The RC is chaired by an Independent Director, Mr Liew, and comprises Mr Nisbet and Mr Liu. All members of the RC are non-executive directors and none of the RC members is allowed to participate in the deliberation, and has to abstain from voting on any resolution, relating to his own remuneration or that of employees related to him.

The key responsibilities and authorities of the RC are as follows:

Developing Group Remuneration Policies. The RC ensures that the remuneration and incentive framework, policies and practices are appropriate to attract, retain and motivate Directors to provide good stewardship of the Company and KMP to successfully manage the Company for the long term. The RC considers all aspects of remuneration (including directors' fees, salaries, allowances, bonuses, options, share-based incentives and awards, benefits in kind and severance packages) and aims to be fair and avoid rewarding poor performance. It also reviews the Company's obligations arising in the event of termination of the CEO's and KMP's contracts of service, to ensure that such contracts contain fair and reasonable termination clauses which are not overly generous. It may from time to time, and where necessary or required, seek advice from external consultants in framing its remuneration policy and determining the level and mix of remuneration for Directors and KMP.

In respect of long-term incentive schemes (if any, including share schemes as may be implemented), the RC is responsible for considering whether Directors should be eligible for benefits under such long-term incentive schemes. Any recommendation of the RC will be submitted to the Board for consideration and approval. The Board is ultimately accountable for all remuneration decisions.

Where applicable, the RC will also review annually the remuneration of employees related to the Directors, the CEO and substantial shareholders to ensure that their remuneration packages are in line with the staff remuneration guidelines and commensurate with their respective job scopes and level of responsibilities. The RC will also review and approve any bonuses, pay increases and/or promotions for these employees, if any.

The Company currently does not impose contractual provisions to reclaim incentive components of remuneration paid in prior years in the service agreements or employment agreements of the KMP. Notwithstanding this, the Company is not precluded from exercising the right to reclaim such incentives in exceptional circumstances including for example, misstatement of financial results or of misconduct resulting in financial loss to the Group.

Agreeing the Level and Mix of Remuneration. The key considerations of the RC in recommending the level and mix of remuneration are:

- (a) Directors, KMP and talent
- to align the interests of Directors and KMP with the interests of Shareholders and other stakeholders: (b)
- (c)
- (d) country-specific practices including the pay and employment conditions within the industry.

Remuneration framework as well as the specific remuneration packages which is tailored to the specific role and circumstances of each Director and KMP, including the CEO, are reviewed and discussed in the RC meeting. When it recommends the remuneration package to the Board, the RC takes into consideration the aforementioned factors, the strategic direction of the Group and industry practice, and benchmarks the remuneration package against relevant industry players to ensure an appropriate remuneration level and mix that recognises the performance, potential and responsibilities of these individuals.

Specific remuneration packages for each Director in respect of FY2020 have been approved by the Board and is explicitly disclosed on a named basis, on pages 73 to 76 of this annual report.

Remuneration of Non-executive Directors. The Directors' Fees for each non-executive Director which comprise a basic fee and attendance fees, are appropriate to the level of contribution, taking into account factors such as effort, time spent, and responsibilities. Directors' Fees are reviewed annually by the RC to benchmark such fees against the amounts paid by other listed companies of similar size. No changes are proposed to the Directors' Fees structure for the financial year ending 31 December 2021 ("FY2021"), and it remains the same as FY2020. The Directors' Fees structure is as follows:

	Attendance Fee (SGD)					
Position	Board	Audit Committee	Nominating Committee	Remuneration Committee	Strategy and Investment Committee	Board and Board Committees
Chairman	100,000	37,500	12,500	12,500	6,250	1,000 for each day of attending
Member	50,000	12,500	6,250	6,250	3,125	any Board or Board Committee meeting

The Company submits the quantum of Directors' Fees of each financial year, which is to be paid quarterly in arrears, to Shareholders for approval at its AGM. Shareholders' approval will be sought at the forthcoming AGM of the Company on 15 June 2021 in respect of the proposed payment of Directors' fees of up to \$\$750,000 (payable quarterly in arrears) for FY2021.

Remuneration of Executive Director and KMP. Performance measures and remuneration packages of the executive Director and KMP emphasis on value creation and are principally based on the achievement of the objectives of their functions as set up in the key performance indicators ("KPI") agreed by each individual, taking into consideration the scope of work, performance, potential and responsibilities of these individuals. Qualitative evaluation, such as vocational competence, responsibility at work and activity in the workplace, as well as the quality of work in relation to the demands and goals of duties, has also been used to evaluate and assess the Management's performance in FY2020.

The Company has three (3) KMP (who are not Director or the CEO) for FY2020. Disclosure of their remuneration pursuant to the Code is as follows:

Name	Position	Salary (%)	Allowance/ Benefit (%)	Variable Bonus (%)	Remuneration Band
Andrew Trevatt	Chief Commercial Officer, Corrie MacColl Group	100	-	_	Band 2
Ng Eng Kiat	Managing Director, HRC Group	100	-	-	Band 1
Loh Jui Hau	Chief Financial Officer ("CFO")	100	_	-	Band 1

Note[.]

Remuneration Bands are as follows:

Band 1 : From S\$250,000 up to S\$500,000 : From \$\$500,001 up to \$\$750,000 Band 2

The total remuneration paid to the three (3) KMP (who are not Directors or the CEO) for FY2020 was approximately \$\$1,470,000, and has been approved by the Board



to link rewards with value creation and offer appropriate remuneration and employment conditions to build, motivate and retain

risk policies of the Company, such that the remuneration is symmetric with risk outcome and sensitive to the time horizon of risk; and

Summary of RC Observations for FY2020. The Group's remuneration policies are appropriate, effective, meet the commercial requirements to remain competitive, are sensitive to the time horizon of risk and allow flexibility in response to prevailing circumstances, and align with the long-term interest of the Group. Currently, there are no employee share schemes provided by the Company or the Group, and the Company does not have any long-term incentive plans. None of the Directors and KMP received any termination, retirement and post-employment benefits. All Directors and the KMP are remunerated on an earned basis. There is no employee in the Group who is a substantial shareholder of the Company or immediate family member of a Director or the CEO or substantial shareholders.

The COVID-19 pandemic has brought new and unique challenges to the global economy and the Group's business in the first-half of 2020 was not spared from the sudden downturn. The performance targets and financial metrics for FY2020 have been adversely affected by the on-going pandemic, and KPI planned and set for the KMP at the beginning of the year are inevitably not achievable. As the COVID-19 situation was evolving rapidly, KPI for FY2020 were not adjusted as changes may not be reflective of the business environment which was highly volatile throughout FY2020

The Board recognises that despite the FY2020 KPI were not met, the Management devoted extra efforts and energy to fulfilling their commitments under the demanding circumstances during the challenging year, and its responses to overcome the unprecedented crisis are commendable

The Board is of the view that the Company's remuneration decision for FY2020 aligns with the long-term interests of Shareholders and other stakeholders, as well as the risk management policy of the Company. The Company did not engage any remuneration consultants or professional firms in FY2020

ACCOUNTABILITY AND AUDIT

The Board is accountable and answerable to the Shareholders for all aspects of the Company. It endeavours to ensure that Shareholders are furnished with timely information, full disclosure of material information and aims to present a balanced and understandable assessment of the Company's performance, position and prospects to the Shareholders. It is imperative that the Shareholders are kept informed of the impact of COVID-19 on the Group's operation and performance. The Board is responsible for the governance of risks and ensuring that effective system of risk management and internal controls is in place. Its function relating to overseeing both internal and external audits is delegated to the AC.

Risk Management and Internal Controls

The Board as a whole is responsible for the governance of risk and the overall internal controls framework. It determines the nature and extent of the significant risks which is appropriate for the Company in achieving its strategic objection and creating value for the Shareholders. The Board provides oversight in the design, implementation and monitoring of the risk management framework and policies, as well as the system of internal controls. It has significantly heightened vigilance on the effectiveness of internal controls and placed close scrutiny on high-risk areas in the wake of COVID-19 crisis.

The Board also ensures that Management puts in place action plans to mitigate the risks identified, and undertake remedial actions to rectify any control lapses. It devotes significant attention to maintaining an effective system of risk management and internal controls, to safeguard the investment of the Company and its Shareholders, and ensure that risks are managed in the best interests of the Group. The principal risks facing the Company are described under the Risk Management section on pages 28 to 29 of this annual report.

In assessing the effectiveness of the Group's internal controls, the Board focuses on identifying control gaps in the business process, areas for improvement and areas where controls can be strengthened. This process assists in ensuring that primary key objectives are met, material assets are properly safeguarded, fraud or errors in the accounting records are prevented or detected, accounting records are accurate and complete, and reliable financial information is prepared in compliance with applicable internal policies, laws and regulations. The Company's internal audits supplement the Group's evaluation on all matters concerning internal controls including the assessment of any issue identified in the course of internal audit as well as the administration and implementation of the Group's internal policies and procedures.

The Company has a dedicated team which is responsible for developing, monitoring and maintaining risk management controls and reporting any key issues to Management. A risk management committee ("RMC") formed by the Management which comprises the CEO, Managing Director - HRC Group, Chief Commercial Officer - Corrie MacColl Group and CFO, is responsible to assess and determine the nature and extent of the financial risks which the Company is allowed to take. The Group Risk Management Policy which imposed appropriate measures and limits to control commercial risk exposures be reviewed regularly to ensure it is symmetric with market environment and Group's operations.

The internal controls practice of each of the Group's functions is reviewed annually or when circumstances warrant the review process. The Management constantly review legal and regulatory developments regarding COVID-19 as well as the Company's risk-mitigation policies and protocols, and adjust such protocols as necessary to conform to developing regulatory circumstances, especially if a particular regulatory scheme relates to activities that are core to the Group's operations, to enhance the standard operating procedures and ensure the business is fully compliant with the applicable regulations and Group's policies. The Board's commentary on the Company's risk management and internal controls is set out on page 85 of this annual report.

Audit Committee

The AC is chaired by the Lead Independent Director, Mr Nisbet, and comprise only non-executive Directors, namely, Mr Liew, Mr Qin, Mr Lam and Mr Eddie Chan. The members of the AC are professionals who have extensive experience in senior management positions, including two (2) retired audit partners from Big-four accounting firms with extensive accounting and financial management expertise. The AC members are therefore appropriately qualified to discharge their responsibilities. None of the AC members were previous partners or directors of the Company's external audit firm within the last two (2) years and none of the AC members hold any financial interest in such external audit firm.

The main responsibility and objective of the AC is to assist the Board in fulfilling its financial and other oversight responsibilities by serving as an independent and objective party to oversee, monitor and appraise the integrity of the Company's financial reporting process, the internal controls and risk management systems as well as the audits processes. Significant findings in the course of its reviews are reported to the Board.

Pursuant to the written TOR endorsed by the Board, AC has the following key functions:

- (a) oversight of financial reporting, monitor integrity of the Group's financial statements and any public financial reporting;
- (b) review the assurance provided by the CEO and the CFO on the financial records and financial statements:
- (c) review and recommend to the Board, the appointment or re-appointment of the external auditors and matters relating to their removal, remuneration and terms of engagement;
- (d) review and evaluate at least annually the adequacy, effectiveness, independence, scope and results of internal and external audits;
- (e) review and report to the Board at least annually on the effectiveness and adequacy of the Company's internal controls and risk management systems
- (f) review interested person transactions involving the Group in accordance with the Listing Manual;
- (g) review and approve future hedging policy, instruments used for hedging and foreign exchange policy and practice of the Group;
- (h) review whistleblowing policy arrangement, lead the independent investigations and ensure appropriate follow-up actions, if any; and
- (i) generally undertake such other functions and duties as may be required by the Listing Manual

and the cooperation of Management. The AC has full discretion to invite any Director or executive officer to attend any AC meeting to answer questions which the AC may have. It also has direct access to the Company's external auditors and is conferred the authority to source external resources including obtaining legal or other professional advice and services. It may commission an independent audit on internal controls and risk management for its assurance, or where it is not satisfied with the systems of internal controls and risk management

The AC performed, among others, the following core duties and activities in FY2020:

applicable accounting standards and Listing Manual. The AC safeguards the integrity in financial reporting and ensures such reporting is in compliance with the requirements of the Singapore Financial Reporting Standards. It reviews all announcements relating to the Company's financial performance, and oversees significant financial reporting issues and assessments, in particular, reviews the Group's application and consistency of financial and accounting policies, judgements and practices. The AC, when satisfied that the financial results and related announcements meet statutory requirements, would submit and recommend the release of the financial results and related announcements to the Board. Any significant issues and judgement that AC considered in relation to the financial statements and the actions to address such concerns will also be reported to the Board.

statements on a half-yearly basis, and provide voluntary interim business performance updates on financial and other operational metrics to the Shareholders periodically. The Company continues to comply with its continuing disclosure obligations to keep the Shareholders updated when appropriate, should there be any material developments (financial or otherwise) relating to the Company or the Group. Its half-yearly and full year financial results are provided to Shareholders and published on the SGX-ST within the timeline stipulated under the Listing Manual, after they are approved by the Board.

by the Management and the impact of the crisis on the Company's cash flow, status of upcoming maturities of outstanding indebtedness as well as compliance with financial covenants are reported to the AC regularly.

attention is dedicated to emerging and existential risk. During the course of review of the Company's financial statements for FY2020, the AC has reviewed and discussed each of the key audit matters ("KAMs") with the Management as well as EY. The AC has assessed and considered the Management's approach, methodology and assumptions applied to each of the KAMs, and was satisfied with the appropriateness of the analyses performed by the Management. The AC agrees and concurs with the basis and conclusions included in EY's report with respect to the KAMs. For more information on the KAMs, please refer to page 103 of this annual report.

are reviewed by the AC annually. The AC and the Board are satisfied that the aggregate amount of audit fees paid and/or payable to EY in connection with the audit as well as non-audit services for FY2020 is appropriate. Having considered the relevant provisions under the applicable regulations, the cooperation extended by the Management and the fact that the non-audit services were provided by a separate team from EY, AC is of the view that the independence or objectivity of EY is not impaired. For details of fees paid and/or payable to EY in respect of audit and non-audit services, please refer to Note 8 of the Notes to the Financial Statements on page 129 of this annual report.

Authority) including the adequacy of resources, experience of supervisory and professional staff to be assigned to the audit process, the quality of work carried out by EY, the size and complexity of the Group, its businesses and operations, AC has recommended that EY be re-appointed as the Company's external auditors for FY2021. The appointment of external auditors of the Group complies with Rules 712 and 715 of the Listing Manual.

Internal audits. The primary functions of the internal audit function are to:

- assess the relevant risks related to the Group's business operations and evaluate if an adequate system of internal controls is in place (a) to protect the funds and assets of the Group;
- (b) assess if operations of the business processes under review are conducted efficiently and effectively and to ensure control procedures are complied with: and
- identify and recommend improvement to internal control procedures, where required. (c)



- To ensure it could discharge its functions properly, AC has the explicit authority to investigate any matters within its TOR and has full access to
- Financial Reporting. The Company's financial results are prepared and presented in compliance with statutory requirements including
- Following the amendments to Rule 705(2) of the Listing Manual effective from 7 February 2020, the Board has decided to announce its financial
- Given the extremely rapid and onset of the COVID-19 crisis, the Company's liquidity and capital considerations have been monitored closely
- External Audits. AC reviews the overall scope of external audits prior to each audit process, to ensure material areas are covered and sufficient
- The scope and results of auditing by the Company's external auditors, EY, its cost effectiveness, as well as its independence and objectivity
- Taking into consideration all relevant factors (with reference to the audit guality indicators as published by the Accounting and Regulatory

The Board believes that outsourcing the internal audit function to a professional firm is beneficial as the professional service provider has a broad range of expertise, resources, advanced degrees and technological specialisation to undertake the internal audit of the Group, especially for the Group's business which has global presence.

AC decides on the appointment, termination and remuneration of Nexia TS Risk Advisory Pte Ltd ("Nexia"), the Group's internal auditor since May 2013. To ensure that the review on internal controls is conducted effectively, Nexia's primary reporting line is to the AC, and it is granted unfettered access to all the Company's documents, records, properties and personnel.

Internal audits are performed accordingly to the audit plan and scope agreed between Nexia and the AC. Nexia reviews, then evaluates and tests the effectiveness of the internal controls on material business process including financial, operational, compliance and information technology controls that are in place in each of the Group's key operating units. Notwithstanding the COVID-19 pandemic posed challenges to the internal audit priorities and led to a shift in audit approach to remote auditing, the internal audits for FY2020 had been able to complete according to its schedule

Nexia presented the internal audit reports, which compile the detailed findings relevant to the Group's key operating units which it had reviewed, to the AC during guarterly meetings. Any material non-compliance or failure in internal controls, recommendations for improvements and remedial actions taken by Management are reported to the AC. If action plans to mitigate the risks are required, the AC would instruct and ensure that Management undertakes follow-up actions.

The AC reviews the adequacy, effectiveness, independence and scope of the internal audit function annually, including the internal audit plans, activities, budget for internal audit and organisational structure of Nexia. It believes that the internal audit conducted by Nexia for FY2020 attained professional standards, including those promulgated by The Institute of Internal Auditors. The AC is satisfied that the internal audit function has adequate resources given that there is a team of 11 members assigned to the Company's internal audits, led by Ms Pamela Chen who has 14 years of relevant experience, and Nexia has appropriate standing within the Group during FY2020, and that the quantum of fee paid or payable to Nexia should not put its objectivity at risk.

The AC meets with the internal and external auditors without the presence of Management at least once a year, to obtain feedback on the competency and adequacy of the finance function and to ascertain if there are any material weaknesses or control deficiencies in the Group's financial reporting and operational systems.

Governance of Risk. The AC is tasked to assist the Board to oversee Management in the design, implementation and monitoring of the internal controls and risk management systems. This includes identifying weaknesses, assessing risks of the new possesses relating to COVID-19 measures, and recommending areas for improvement and additional risk mitigations, where necessary. The Management reviews the conditions of the industry and any factors or events that may affect the Group's operations, and presented its observation of the potential risks to the AC during guarterly meetings. Any material changes to the key risks areas are also reported to the AC as soon as they are identified. AC has reviewed the up-to-date risk register, the implementation and execution of standard operating procedures, as well as remedial actions recommended by the internal auditor and implemented by Management. The AC reports annually to the Board, its view on the effectiveness and adequacy of the Group's internal controls (including financial, operational, compliance and information technology controls) and risk management systems.

Whistleblowing Framework. The Group has in place and has published on its website, the Whistleblowing Policy as well as a channel to raise concerns about any suspected improprieties. Its Whistleblowing Policy provides employees and third-parties a direct channel to the AC for the raising of concerns about any improprieties in matters of financial reporting, or other aspects in confidence and in good faith, without fear of reprisal. All whistleblowing matters come under the purview of the AC, to ensure independent investigation of such matters and for appropriate follow-up action. The Whistleblowing Policy and its effectiveness will be reviewed by the AC periodically, with any recommendations regarding updates or amendments being made to the Board as required.

Interested Person Transactions ("IPT"). The AC reviews IPTs (if any) at its guarterly meetings, to ensure that established procedures for monitoring the IPTs have been complied with. The AC is satisfied that the guidelines and review procedures established to review IPTs have been complied with in FY2020. Further information relating to the IPTs during FY2020 is provided under the section "Interested Person Transactions".

Summary of the Board and AC's Observations for FY2020. The Board is of the view that the AC comprises members with requisite qualifications and sufficient financial management expertise to discharge the AC's functions competently. It has received assurances from the CEO and CFO that for FY2020:

- the Group's financial records have been properly maintained and the financial statements give a true and fair view of the Group's (a) operations and finances; and
- (b) the Group's risk management and internal controls systems are adequate and effective in addressing the financial, operational, compliance and information technology risks of the Group.

With the assurances from the CEO together with the CFO, and following its assessment on the following:

- (a) the reviews of the reports of Nexia:
- (b) internal controls established and maintained by the Group;
- (c) remedial actions taken by the Management according to internal auditor's recommendations; and
- (d) reports from EY,

the Board, with the concurrence of the AC, is of the opinion that the Group's present risk management and internal controls systems are adequate and effective in addressing the financial, operational, compliance and information technology risks of the Group. However, the Board notes that the risk management and internal controls provide reasonable, but not absolute, assurance against material misstatements of loss, and include the safeguarding of assets, the maintenance of proper accounting records, the reliability of financial information, compliance with appropriate legislation, regulation and best practice, and the identification and containment of business risk. The Board also notes that all internal control systems contain inherent limitations and no system of internal controls can provide absolute assurance against the occurrence of material errors, poor judgement in decision-making, human error losses, fraud or other irregularities.

SHAREHOLDER RIGHTS AND ENGAGEMENT

The Company's corporate governance practices promote fair and equitable treatment of all Shareholders. Shareholders as the owners of the Company, are entitled to attend and vote at general meetings, to a share of the Company's profits and all other rights pursuant to The Companies Act (Chapter 50) of Singapore (the "Companies Act") as well as the provisions of the Company's Constitution.

Shareholder Rights and Conduct of Shareholder Meetings

The Company's general meetings provide an opportune forum for Shareholders to meet the Board and senior management and to interact with them. It is the Company's principal forum for dialogue with Shareholders. In light of safe distancing measures amid COVID-19 outbreak, the 2020 AGM was held via electronic means in accordance with the COVID-19 (Temporary Measures) Act 2020 and the COVID-19 (Temporary Measures) (Alternative Arrangements for Meetings for Companies, Variable Capital Companies, Business Trusts, Unit Trusts and Debenture Holders) Order 2020.

Shareholders were invited to attend the 2020 AGM via live audio-visual webcast. In order to understand the view of Shareholders, to gather inputs and address their concerns, Shareholders are encouraged to submit questions in advance of the general meeting. All substantial and relevant questions were addressed prior to the AGM through publication on the Singapore Exchange's website and on the Company's website.

General meetings are attended by all Directors whenever possible, and would normally be chaired by the Chairman of the Board. Chairmen of the Board Committees are also available at the meetings to answer any questions relating to the operations of the Board Committees. The Company's external auditors are also present to address Shareholders' queries about the conduct of audit and the preparation and content of the auditors' report. Wherever practicable, updates on the Company's performance and position are presented to the Shareholders in the general meetings, and such presentation materials are made available on the SGX-ST and the Company's website prior to the meetings, for the benefit of the Shareholders

The Company notifies the Shareholders on the meeting schedule and the agenda of meeting at least 14 or 21 days (as the case may be) prior to the date appointed for the general meeting. The notice of general meeting issued to all Shareholders is advertised in newspapers (where applicable) and disseminated through SGXNet, as well as published on the Company's website. As 2020 AGM was the first virtual general meeting held by the Company, the notice convening such meeting was published 25 days in advance of the date of the 2020 AGM, to allow amble time for the dissemination of details relating to the alternative arrangements for the 2020 AGM.

Rules (including the appointment of proxy(ies) and voting procedures) that govern the attendance for general meetings are clearly set out in the notice of general meeting as well as the proxy form. Pursuant to the Constitution, every Shareholder is entitled to attend and vote at the general meetings of the Company and is allowed to appoint not more than two (2) proxies to vote on his/her behalf at the general meetings during his/her absence. Notwithstanding, specified intermediaries such as CPF, banks and capital market services license holders which provide custodial services are allowed to appoint multiple proxies.

Sufficient and necessary information required for Shareholders to make informed decisions is provided or accompanied by the notice convening each general meeting. At general meetings, each issue is proposed as a separate resolution. The Company adopted and complied with voting process stipulated under the Guidance on the Conduct of General meetings amid Evolving COVID-19 Situation for the unconventional AGM held in year 2020. Shareholders (whether individual or corporate) who wish to vote on the resolutions tabled at the AGM have to appoint the chairman of the AGM as their proxy to attend, speak and vote on their behalf. The voting outcomes including the number of votes cast for and against were validated by the polling agent prior to the 2020 AGM, and results of the poll are displayed on-screen during the virtual meeting proceeding. The poll results also be announced to the public through SGXNet in accordance with the format prescribed under the Listing Manual.

The proceedings of general meetings are properly recorded and the minutes of the 2020 AGM are published on SGXNet and on the Company's website within one (1) month after the meeting

The record of Directors' attendance at the general meeting held in FY2020 is set out on pages 73 to 76 of this annual report.

Dividend Policy. The Company currently does not have a fixed dividend policy, to allow greater flexibility on the capital management It continually reviews strategic options to enhance shareholders value, including potential acquisitions or realisation of assets. As any of such strategic actions would affect the allocation of fund, the Company decided to review and/or determine its dividend policy at the most appropriate time. The Company recorded a net loss and consequently no dividend has been declared or recommended in respect of FY2020.

Engagement with Shareholders

The Company recognises that effective communication with investors assists the creation and maintenance of an informed market, and enhances corporate governance by encouraging a culture of transparency in relation to its corporate activities and proposals. The Company gives Shareholders a balanced and understandable assessment of its performance, position and prospects, and informs Shareholders immediately of any major or material developments or events that have an impact on the Group or may influence their investment decisions. To facilitate Shareholders' rights and to ensure fair communication with the Shareholders, all information about the Company's new initiatives which would be likely to materially affect the price or value of the Company's shares are promptly disseminated to Shareholders through the following platforms:

- (a) SGXNet announcements and news release;
- (b) annual report and notice of general meetings issued to all Shareholders:
- (c) press releases on major developments of the Group;
- (d) the Company's general meeting; and
- (e) the corporate website (http://www.halcyonagri.com) maintained by the Company that allows all stakeholders to stay informed of material updates in a timely manner



CORPORATE GOVERNANCE REPORT

CORPORATE GOVERNANCE

The Company has in place an Investor Relations Policy which allows for an ongoing exchange of views so as to actively engage and promote regular, effective and fair communication with Shareholders. The Company employs various platforms, including briefing for analysts after the release of its financial results whenever practicable, to effectively engage the Shareholders and the investment community, with an emphasis on timely, accurate, fair and transparent disclosure of information. Shareholders or public may ask questions relating to the Company's website.

Apart from statutory announcements, the Company's website is also regularly updated with business operations, important dates and recapitulate any major announcements. Materials relating to the Group including the financial results, press releases, annual reports and various other investor-related information are also available on the corporate website.

The Group's efforts in upholding the highest standards of corporate governance have been acknowledged by the Singapore Exchange Regulation Pte. Ltd. ("SGX RegCo"), with the Company be included in and remained on the SGX Fast Track since 2019. Under this programme, the Company will enjoy prioritised clearance on selected corporate action submissions to SGX RegCo. Recognition from the SGX RegCo is a testament to the Company's good corporate governance standing and compliance track record.

Engagement with Stakeholders

Ethical and ecologically sustainable business practices are fundamental to the Company's strategy for long-term growth. Understanding stakeholder perspectives is critical to determining, assessing and managing key risks and issues. As such, the Company has arrangements in place to identify and engage with the material stakeholder groups, including employees and those working across the supply chain. The Company adopts an inclusive approach to balance the needs and interests of material stakeholders, as part of its overall responsibility to ensure the best interests of the Company are served.

HeveaConnect, a joint venture between the Company, ITOCHU Corporation, DBS Bank Ltd. and Asian Gateway Investments Pte. Ltd., a wholly-owned subsidiary of the Singapore Exchange Limited, is one of the Company's major initiatives which aims to connect natural rubber stakeholders in the rubber industry and supports the Company's commitment towards a more sustainable rubber industry. HeveaConnect digital marketplace aims to promote greater price transparency in the natural rubber market, and serves as an all-inclusive platform for farmers, producers, tyre manufacturers, as well as facilitators such as financial institutions, logistics and warehousing suppliers. Its goal is to be the leading digital marketplace for sustainable natural rubber and a trading platform, which promotes eco-friendly practices and embraces supply chain transparency.

The COVID-19 pandemic has created significant environmental, health and safety and social impacts, risks and challenges for workforces across the economies where the Group operates, disrupting supply chain and affecting considerations for stakeholder engagement. The Company remains committed to working with stakeholders and engages them at all levels including customers, competitors, industry associations, employees, regulators, and suppliers, to combat the COVID-19 impact and navigate the challenges.

Other information on the Group's corporate social responsibility initiatives and engagements with material stakeholder groups is set out under the Sustainability Report contained within this annual report.

Anti-Corruption and Bribery

The Company is committed to conduct its business with integrity, fairness and transparency and does not tolerate corruption and bribery in any form, direct or indirect. It has procedures in place to comply with applicable anti-bribery laws and regulations. Under the Company's Anti-Corruption and Bribery Policy, the Directors, Management and employees of the Group must not accept, offer, promise, or pay anything of value to another person with the intention to obtain or retain business, to improperly influence an official action or to secure an unfair business advantage, whether directly or through a third party.

DEALING IN SECURITIES

The Company observes and complies with Rule 1207(19) of the Listing Manual on dealings in securities and issues notices to its Directors, officers and employees on the restrictions in dealing in the Company's securities during the period commencing one (1) month before the announcement of the Company's half-yearly and full year financial results, and ending on the date of the announcement of the relevant results. Notices prohibiting dealing in Company's securities will also be sent to the Group's Directors, officers and employees as and when a discussion relating to an acquisition is expected to take a long period of time before it achieves certainty.

Directors, officers and employees are reminded periodically not to trade in the Company's securities at any time while in possession of unpublished price sensitive information, and to refrain from dealing in the Company's securities on short-term considerations. They are also advised to be mindful of the laws on insider trading at all times even when dealing in securities within the permitted trading period.

INTERESTED PERSON TRANSACTIONS

The assessment of IPT is under the purview of the AC, to ensure that any transaction to be entered into with interested persons (as defined in the Listing Manual) will be assessed independently, and that the transaction is carried out on normal commercial terms and are not prejudicial to the interests of the Company or its minority Shareholders.

Any contract to be made with an interested person will not be proceeded with unless the pricing is determined in accordance with the Group's usual business practices and policies, consistent with the usual margin given or price received by the Group for the same or substantially similar type of transactions with the unrelated parties, and that the terms are not more favourable to the interested person than those extended to or received from unrelated parties. Where it is impractical or not possible to compare against the terms of other transactions with unrelated third parties or in situations where the products or services may be purchased only from an interested person, such IPT must be reviewed and approved by the AC, and the AC member who is perceived to be related to the interest person is refrained from deliberating, reviewing and approving that particular transaction.

The Company does not have a general mandate from Shareholders for IPT. Consequently, there have been no IPT conducted under shareholders' mandate pursuant to Rule 920 of the Listing Manual. The details of the IPT transacted by the Group during FY2020 (excluding transactions less than \$100,000) are as follows:

Name of interested person	Nature of relationship	Aggregate value of all IPT during FY2020 (US\$)	Aggregate value of all IPT conducted under shareholders' mandate pursuant to Rule 920
Sinochem International (Overseas) Pte. Ltd. ("SIO")	Controlling shareholder who owns 54.99% shares in the Company	1,478,783	Not applicable
Sinochem International Corporation Co., Ltd.	Holding company of SIO	6,000,000	
	Total	7,478,783	_

The aggregate value of abovementioned IPTs represents approximately 2.60% of the Group's audited consolidated net tangible assets for the financial year ended 31 December 2019, and is not subject to Rules 905 and 906 of the Listing Manual. Nonetheless, the AC has engaged and received opinions from qualified independent financial advisor that these IPTs are on normal commercial terms and are not prejudicial to the interests of the Company and its minority Shareholders.

MATERIAL CONTRACTS

Other than the service agreement entered into with the CEO, there were no material contracts (including loans) entered into by the Company or any of its subsidiaries involving the interest of the CEO, any Directors, or controlling shareholders which are either still subsisting at the end of FY2020 or if not then subsisting, entered into since the end of the previous financial year ended 31 December 2019.



CORPORATE GOVERNANCE

DISCLOSURE ON COMPLIANCE WITH THE CODE

Summary disclosure of key corporate governance practices pursuant to Rule 710 of the Listing Manual, with specific reference to the principles and provisions of the Code, and wherever applicable, the disclosure guide developed by the SGX-ST in January 2015 (the "Disclosure Guide").

Principle and Provisions	Page reference in this Annual Report
General Compliance with all the principles and provisions of the Code	Yes. Page 71
 Key information on each Director Background of Directors Age, designation, roles, appointment dates, length of directorship, present and pass three (3) years directorship in other listed companies (if any), meeting attendance and remuneration Supplemental information on Directors seeking re-election at AGM Director's shareholding 	Pages 11 to 14 Pages 73 to 76 Pages 91 to 100 Page 101
Provision 1.2 The induction, training and development provided to new and existing directors	Page 80
Disclosure Guide Types of information and training provided to new directors and existing directors to keep them up-to-date	Pages 78 and 80
Disclosure Guide Types of information which the company provides to independent directors to enable them to understand its business, the business and financial environment as well as the risks faced by the company, and the frequency of such information provided	
Provision 1.3 Matters that require board approval	Page 77
Provision 1.4 Names of the members of the board committees, the terms of reference, any delegation of the board's authority to make decisions, and a summary of each board committee's activities	Pages 72 and 79 to 85
Provision 1.5 The number of meetings of the board and board committees held in the year, as well as the attendance of every board member at these meetings	Pages 73 to 76
Provision 2.4 The board diversity and progress made towards implementing the board diversity policy, including objectives	Page 78
Practice Guidance 4 How the board, with its collection of skills, experience and diversity, meets the needs of the company	Pages 71 and 78
Disclosure Guide (a) The board's policy with regard to diversity in identifying director nominees (b) Whether the current composition of the board provides diversity on each of the following – skills, experience, gender and knowledge of the company, and elaborate with numerical data where appropriate (c) Steps that the board has taken to achieve the balance and diversity necessary to maximise its effectiveness	
Provision 4.3 Process for the selection, appointment and re-appointment of directors to the board, including the criteria used to identify and evaluate potential new directors and channels used in searching for appropriate candidate	Pages 79 to 80
Provision 4.4 The board should identify in the company's annual report each director it considers to be independent. Where the board considers a director to be independent in spite of the existence of a relationship which may affect his or her independence, the nature of the director's relationship and the reasons for considering him or her as independent should be disclosed	Pages 71 and 79
Disclosure Guide Compliance with the guideline on the proportion of independent directors on the board	Page 78
Disclosure Guide Identify the independent director who has served on the board for more than nine years from the date of his first appointment, and set out the board's reasons for considering him or her independent	Pages 79 and 80
Provision 4.5 The listed company directorships and principal commitments of each director, and where a director holds a significant number of such directorships and commitments, the nominating committee's and board's reasoned assessment of the ability of the director to diligently discharge his or her duties are disclosed	Pages 73 to 76, and 80 to 81

Principle and Provisions

Disclosure Guide

- Maximum number of listed company board representations whi this number should be disclosed
- (b) Specific considerations in deciding on the capacity of directors

Provision 5.2

How the assessments of the board, its board committees and each dire identity of any external facilitator and its connection, if any, with the co

The company discloses the engagement of any remuneration consultar

Principle 8

Provision 6.4

Clear disclosure of remuneration policies, level and mix of remuneration and the relationship between remuneration, performance and value cre

Provision 8.1

The company discloses the policy and criteria for setting remuneration, a of remuneration of (a) each individual director and the CEO; and (b) at lead (who are not directors or the CEO) in bands no wider than \$\$250,000 paid to these key management personnel

Provision 8.2

Names and remuneration of employees who are substantial shareholder members of a director, the CEO or a substantial shareholder of the co \$\$100,000 during the year, in bands no wider than \$\$100,000. The relationship with the relevant director or the CEO or substantial shareh

Provision 8.3

The company discloses all forms of remuneration and other payments subsidiaries to directors and key management personnel of the compa share schemes

Practice Guidance 8

The aggregate amount of any termination, retirement and post-empl directors, the CEO and at least the top five key management personnel

Provision 9.2

Whether the board has received assurance from (a) the CEO and the properly maintained and the financial statements give true and fair view and (b) the CEO and the other key management personnel who are effectiveness of the company's risk management and internal control s

Practice Guidance 9

The board should comment on the adequacy and effectiveness of the control system

Disclosure Guide

Whether the company have an internal audit function

Disclosure Guide

Aggregate amount of fees paid to the external auditors for that financia for audit and non-audit services respectively, or an appropriate negativ

Provision 11.3

Directors' attendance at general meetings of shareholders held during

Provision 12.1

The steps taken by the company to solicit and understand the views of

Provision 13.2

The strategy and key areas of focus in relation to the management of stal period.

Disclosure Guide

Where dividends are not paid, company should disclose their reasons



CORPORATE GOVERNANCE REPORT

	Page reference in this Annual Report
nich directors may hold, and the reasons for rs	Pages 80 to 81
rector have been conducted, including the company or any of its directors	Pages 80 to 81
ants and their independence	Page 83
on, and procedure for setting remuneration, reation	Pages 81 to 83
, as well as names, amounts and breakdown east the top five key management personnel 0 and in aggregate the total remuneration	Pages 73 to 76, 81 and 82
ers of the company, or are immediate family ompany, and whose remuneration exceeds e disclosure states clearly the employee's holder	Not Applicable Page 83
s and benefits, paid by the company and its any, and also discloses details of employee	Pages 81 to 83
oloyment benefits that may be granted to el (who are not directors or the CEO)	Not Applicable Page 83
e CFO that the financial records have been of the company's operations and finances; e responsible, regarding the adequacy and systems	Page 85
e company's risk management and internal	Page 85
	Pages 84 to 85
al year, and breakdown of fees paid in total ive statement	Pages 84 and 129
g the financial year	Pages 73 to 76
of shareholders	Pages 86 to 87
akeholder relationships during the reporting	Page 87
	Page 86

	iointment t ment	7 January 2013				
	ment		1 October 2014	23 April 2019	26 June 2020	28 July 2020
		23 April 2018	23 April 2019	Not applicable	Not applicable	Not applicable
		70	66	73	50	65
	Country of principal residence	Singapore	Singapore	Singapore	Singapore	Singapore
5. The Board's comme re-election (including rationale, criteria, and the sear nomination process)	The Board's comments on this re-election (including rationale, selection criteria, and the search and nomination process)	The Board, after reviewed the recommendation from the Nominating Committee and Mr Alan Rupert Nisbet's professional expertise and expertise (as set out below), the Board approved that Mr Nisbet stands for re-election as an Independent Director of the Company. Process for the selection and re-appointment of Directors to the Board is set out on page 80 of the Annual Report.	The Board, after reviewed the recommendation from the Nominating Committee and Mr Liew Choon Wei's professional expertise and expertise (as set out below), the Board approved that Mr Liew stands for re-election as an Independent Director of the Company. Process for the selection and re-appointment of Directors to the Board is set out on page 80 of the Annual Report.	The Board, after reviewed the recommendation from the Nominating Committee and Mr Lam Chun Kai's professional expertise and expertise and expertise out below), the Board approved that Mr Lam stands for re-election as an Independent Director of the Company. Process for the selection and re-appointment of Directors to the Board is set out on page 80 of the Annual Report.	The Board, after reviewed the recommendation from the Nominating Committee and Mr Li Xuetao's professional expertise and experience (as set out below), the Board approved that Mr Li stands for re-election as an Executive Director of the Company. Process for the selection and re-appointment of Directors to the Board is set out on page 80 of the Annual Report.	The Board, after reviewed the recommendation from the Nominating Committee and Mr Eddie Chan Yean Hoe's professional expertise and expertience (as set out below), the Board approved that Mr Eddie Chan stands for re-election as an Independent Director of the Company. Process for the selection and re-appointment of Directors to the Board is set out on page 80 of the Annual Report.
 Whether appo executive, and responsibility 	Whether appointment is executive, and if so, the area of responsibility	Independent and Non-executive	Independent and Non-executive	Independent and Non-executive	Executive, responsible for formulating and executing the business strategy of the Group and overseeing its day-to-day management.	Independent and Non-executive
7. Job title (e. Chairman, A	Job title (e.g. Lead ID, AC Chairman, AC Member etc.)	Lead Independent Director, Chairman of Audit Committee, Member of Nominating, Remuneration and Strategy and Investment Committees	Independent Director, Chairman of Remuneration Committee, Member of Audit and Nominating Committees	Independent Director, Chairman of Nominating Committee, Member of Audit and Strategy and Investment Committees	Executive Director and Chief Executive Officer ("CEO"), Member of Strategy and Investment Committee	Independent Director and member of Audit Committee

LAM CHUN KAI LI XUETAO EDDIE CHAN YEAN HOE ፍ LAM CHUNG KAI	MIChemE Chartered Buchelor of Economics Certified Public from University of Accountant International Business and Economics, Beijing Institute of Certified Institute of Certified Public Accountants Management from Bl Norwegian School of Malaysian Institute of Accountants University of Accountants of Accountants of Accountants and Economics, Beijing Institute of Certified Public Accountants of Accountants of Accountants of Accountants and Economics, Bujing Institute of Certified Public Accountants and Economics, Beijing Institute of Certified Public Accountants of Accountant of Ac	Mr Lam has many years Mr Eddie Chan was an and pertochemicals of corporate experience, and particularly in the petroleum and pertochemicals Sinochem group of Executive Director and a companies ("Sinochem Malayis with extensive industries. He held the and roles with Sinochem Malayis a with extensive industries. He held the and roles with Sinochem Malayis a with extensive industries. He held the and roles with Sinochem and accounting, to years are as follows: Mr Eddie Chan was an experience in auditing, and percontenting, and percorbemicals • 2008 to 2011: Venture • Companies during the past particularly in the petroleum and roles with Sinochem and percohemicals • Director, Shell Eastern • Director, Shell Eastern • Director and a companies for multiting, in the petroleum and petrochemicals • March 2012 to April • Director and a group and petrochemicals • Director and a group and group
ନ L/ ଜ L/	 Fellow Chartered Accountant of the Institute of Singapore Chartered Accountants 	Mr Liew joined Ernst & Mr L Young L/P (Singapore) in 1979 and was Audit Partner for its largest real estate, commodities, banking, indu media, hospitality and retail follo media, hospitality and retail cilents before retiring in 2013 • • •
ALAN RUPERT NISBET	 Member of the Institute of Singapore Chartered Accountants and formerly a practising Associate of the Institute of Chartered Accountants in Australia of Business Studies (Accounting) from the Caulfield Institute of Technology, Melbourne, Australia Australia Australia Accountanta Australia Accountanta Accountanta Accountanta Accountanta Accountanta Accountanta Australia Accountanta Accountanta Accountanta Accountanta Accountanta Accountanta Accountanta Accountanta Accountanta Australia Australia Australia Accountanta Accountanta Australia Australia	From 1973 to 2011, Mr Nisbet worked for Deloitte & Touche LLP (where he was made partner in 1989) and its antecedent firms in Australia, USA and Singapore, and was involved in the coordination and oversight of various aspects of the professional services rendered, including share valuations and due diligence reviews on behalf of multi-national and Singapore companies. Mr Nisbet was Head of Audit & Assurance Services for Deloitte Southeast Asia and was previously responsible for the establishment and operations of the Deloitte Enterprise Risk Service (ERS) function in Singapore and led that practice division for (4) four years. In that capacity, he led and delivered corporate governance, risk management, internal audit and IT security services to Deloitte's clients.
Name of Director	8. Professional qualifications	9. Working experience and occupation(s) during the past 10 years

91

Annual General Meeting on 15 June 2021 is set out below.

election at the

and Appendix 7.4.1 of the SGX-ST Listing Manual in respect of Directors seeking re-

Rule 720(6)

under ed

nfor The

Halcyon Agri | Corporate Report 2020 Book 2: Corporate Governance and Financial Reports

Name of Director	ALAN RUPERT NISBET	LIEW CHOON WEI	LAM CHUN KAI ଢ LAM CHUNG KAI	LI XUETAO	EDDIE CHAN YEAN HOE
				 August 2011 to January 2013 - Vice President of SIC, Chairman of Risk Management Committee and General Commette and General Commette and General Department, Legal Department, Legal Department, Legal Department, Cutures and Derivatives Management, Department of Environment, Health and Safety September 2008 to August 2011 - Executive Director, Chief Coerating Officer and Vice President of GMG 	 2011 to 2014 - Executive Director, Daiman Development Berhad 2003 to 2011 - Director Finance, CNOOC & Shell Petrochemicals Pte Ltd
10. Shareholding interest in the listed issuer and its subsidiaries	Deemed interest in 400,000 shares in the Company	None	None	None	None


Name of Director	ALAN RUPERT NISBET	LIEW CHOON WEI	LAM CHUN KAI © LAM CHUNG KAI	LI XUETAO	EDDIE CHAN YEAN HOE
11. Any relationship (including immediate family relationships) with any existing director, existing executive officer, the issuer and/or substantial shareholder of the listed issuer or of any of its principal subsidiaries	Road	Noie	P	Prior to his appointment as the Company's Director on 26 June 2020, Mr Li was a co-worker of Mr Qin Jinke (a Non-executive Non-independent Director) and Mr Liu Hongsheng (Chairman of the Board and a Non-executive Non- independent Director) at SIC, the holding company of Sinochem International (Overseas) Pte. Ltd. (a 54,99% shareholder). Save as disclosed in this annual report, there are no relationships) between Mr Li and the other Directors and its substantial shareholders or its officers.	Por
12. Conflict of interests (including any competing business)	None	None	None	None	None

93 Halcyon Agri | Corporate Report 2020 Book 2: Corporate Governance and Financial Reports



EDDIE CHAN YEAN HOE	 Independent Director, Chairman of the Risk Management Committee, member of the Audit Committee and Remuneration Committee, Daiman Development Berhad 	
LI XUETAO	 CEO and Executive Director, GMG Vice President of SIC and CEO of Trading and Distribution Business Division 	
LAM CHUN KAI © LAM CHUNG KAI	 Director, Sinochem International Corp Care Co., Ltd. Board member, Energy Market Authority, Singapore Supervisory Board Member, Hertel Group, Netherlands Advisor to Chairman, Jurong Aromatics Corp, Singapore Supervisory Board Member, Royal Vopak, Netherlands 	 Netnerlands Independent Director, Chairman of Remuneration of Remuneration Committee and Member of Strategy and Investment Committee, Sinochem International Corporation, China Executive Advisor to CEO, Yokogawa Electric, Japan
LIEW CHOON WEI	None	
ALAN RUPERT NISBET	 Director, Accounting and Corporate Regulatory Authority Director, RF Capital (Advisory) Pte. Limited Director, RF Capital (Credit) Pte. Limited Director, RF Capital (Empirica) Pte. Limited Director, RF Capital (Private Equity) Pte. Limited Director, RF Capital 	 Iterated Estate) Pte. Director, RF Capital (Services) Pte. Limited Director, RF Capital Pte. Limited Director, Roberts Constructions Pte. Limited Director, RF Corval Capital Partners Pte. Limited Director, RF Corval Pte.
Name of Director	14. Other Principal Commitments including Directorships (a) Past (for the last 5 years)	
Nau 95	Halcyon Agri Corporate Report 2020 Book 2: Corporate Governance and Financial Reports	

Independent Director, Halcyon Agri Corporation Limited EDDIE CHAN YEAN HOE • Executive Director and CEO, Halcyon Agri Corporation Limited LI XUETAO • Independent Director, Halcyon Agri Corporation Limited LAM CHUN KAI © LAM CHUNG KAI • Independent Director at Frasers Hospitality Asset Management Pte Ltd (manager of Frasers Hospitality Real Estate Investment Trust) and Frasers Hospitality Trust Management Pte Ltd (trustee-manager of Frasers Hospitality Business Trust), member of the Audit Committee, Remuneration Committee and Nominating Committee Independent Director, Halcyon Agri Corporation Limited LIEW CHOON WEI • • Director, RF Renewables Pte. Limited Director, KrisEnergy Ltd. Independent and Non-Executive Director, Halcyon Agri Corporation Limited Director, Ascendas Property Fund Trustee Pte. Ltd. Director, Keppel REIT Management Limited (Manager of Keppel REIT) Director, Standard Chartered Bank (Singapore) Limited ALAN RUPERT NISBET Principal, Kanni Advisory • • • • • • • Name of Director Present (q)



EDDIE CHAN YEAN HOE	° Z	Ŝ	No	2
LI XUETAO	ÔZ	Ŝ	No	٥
LAM CHUN KAI @ LAM CHUNG KAI	0 Z	°∠ 2	No	°Z
LIEW CHOON WEI	° Z	Ŝ	No	Q
ALAN RUPERT NISBET	Q	Ŝ	No	õ
Name of Director	 Other declarations Was there at any time during the last 10 years an application or a petition under any bankruptcy laws of any jurisdiction filed against you, or against a partnership of which you were a partner at the time when you were a partner or at any time within 2 years from the date you ceased to be a partner? 	(b) Was there at any time during the last 10 years, an application or a petition under any law of any jurisdiction filed against a nentity (not being a partnership) of which you were a director or an equivalent person or a key executive of that entity or at any time within 2 years from the date you ceased to be a director or an equivalent person or a key vecutive of that entity. for the winding up or dissolution of that entity or, where that entity is the trustee of a business trust, that business trust, on the ground of insolvency?	 (c) Is there any unsatisfied judgment against you? 	(d) Have you been convicted of any offence, in Singapore or elsewhere, involving fraud or dishonesty which is punishable with imprisonment, or have been the subject of any criminal proceedings (including any pending criminal proceedings of which you are aware) for such purpose?

TOE				
EDDIE CHAN YEAN HOE	Q	2	°Z	°Z
LI XUETAO	٥	٥	Q	Ž
LAM CHUN KAI @ LAM CHUNG KAI	٥ _Z	٥	°Z	°Z
LIEW CHOON WEI	Q	Q	°Z	°Z
ALAN RUPERT NISBET	õ	° Z	° Z	°Z
Name of Director	(e) Have you been convicted of any offence, in Singapore or elsewhere, involving a breach of any law or regulatory requirement that relates to the securities or futures industry in Singapore or elsewhere? Have you ever been the subject of any criminal proceedings (including any pending criminal proceedings of which you are aware) for such breach?	(f) Have you, at any time in the last 10 years, had any judgment entered against you in any civil proceedings, in Singapore or elsewhere, involving a breach of any law or regulatory requirement that relates to the securities or futures industry in Singapore or elsewhere or a finding of fraud, misrepresentation or dishonesty on your part? Have you been the subject of any civil proceedings (including any pending civil proceedings (including any pending civil proceedings (including any pending civil proceedings findustry on your part? an allegation of fraud, misrepresentation or dishonesty on your part?	(g) Have you been convicted in Singapore or elsewhere of any offence in connection with the formation or management of any entity or business trust?	(h) Have you ever been disqualified from acting as a director or an equivalent person of any entity (including the truste of a business trust), or from taking part directly or indirectly in the management of any entity or business trust?

97

Halcyon Agri | Corporate Report 2020 Book 2: Corporate Governance and Financial Reports

Name of Director	ALAN RUPERT NISBET	LIEW CHOON WEI	LAM CHUN KAI © LAM CHUNG KAI	LI XUETAO	EDDIE CHAN YEAN HOE
 Have you been the subject of any order, judgment or ruling of any court, tribunal or governmental body permanently or temporarily enjoining you from engaging in any type of business practice or activity? 	Ŷ	° Z	°Z	0 Z	°Z
 Have you ever, to your knowledge, been concerned with the management or conduct, in Singapore or elsewhere, of the affairs of: 					
 any corporation which has been investigated for a breach of any law or regulatory requirement governing corporations in Singapore or elsewhere; 	O	°Z	°Z	°Z	٥
 any entity (not being a corporation) which has been investigated for a breach of any law or regulatory requirement governing such entities in Singapore or elsewhere; 	° Z	Q	Q	ÔZ	٥
(iii) any business trust which has been investigated for a breach of any law or regulatory requirement governing business trusts in Singapore or elsewhere; or	Q	Q	Q	ÔZ	Ŷ

EDDIE CHAN YEAN HOE No Р LI XUETAO Р Р LAM CHUN KAI © LAM CHUNG KAI No No LIEW CHOON WEI Р Р ALAN RUPERT NISBET No No you the any r arising in connection with any matter occurring or arisin during the period when yo were so concerned with th entity or business trust? bu: as Have you been the subject of any curre or past investigation disciplinary proceed or have been reprim or issued any warnir the Monetary Autho of Singapore or any regulatory authority. SGX-ST, professiona or government ager whether in Singapor elsewhere? regulatory requ regulatory requ that relates to securities or fu industry in Sing elsewhere, any entity or l trust which ha of any Name of Director à (iv) (K)





The directors present their statement to the members together with the audited consolidated financial statements of Halcyon Agri Corporation Limited (the "Company") and its subsidiaries (collectively, the "Group") and the statement of financial position and statement of changes in equity of the Company for the financial year ended 31 December 2020.

1. Opinion of the directors

In the opinion of the directors,

- the consolidated financial statements of the Group and the statement of financial position and statement of changes in equity (i) of the Company are drawn up so as to give a true and fair view of the financial position of the Group and of the Company as at 31 December 2020 and the financial performance, changes in equity and cash flows of the Group and changes in equity of the Company for the year ended on that date; and
- at the date of this statement there are reasonable grounds on the basis of going concern as disclosed in Note 2.1, to believe that (ii) the Company will be able to pay its debts as and when they fall due.

2. Directors

The directors of the Company in office at the date of this statement are:

Liu Hongsheng Alan Nisbet Liew Choon Wei Wang Wei Qin Jinke Lam Chun Kai Li Xuetao Eddie Chan Yean Hoe

3. Arrangements to enable directors to acquire shares or debentures

Except as disclosed in this report, neither at the end of nor at any time during the financial year was the Company a party to any arrangement whose objects are, or one of whose objects is, to enable the directors of the Company to acquire benefits by means of the acquisition of shares or debentures of the Company or any other body corporate.

4. Directors' interest in shares or debentures

The following director, who held office at the end of the financial year, had, according to the register of directors' shareholdings required to be kept under Section 164 of the Singapore Companies Act, Chapter 50, an interest in the shares of the Company and related corporations (other than wholly-owned subsidiaries) as stated below:

	Direct	interest	Deeme	d interest
	At the beginning of	At the end of	At the beginning of	At the end of
Name of director	financial year	financial year	financial year	financial year
Ordinary shares of the Company				
Alan Nisbet	_	-	400,000	400,000

There was no change in any of the above-mentioned interests in the Company between the end of the financial year and 21 January 2021.

Except as disclosed in this statement, no director who held office at the end of the financial year had interests in shares, share options, warrants or debentures of the Company, or of related corporations, either at the beginning of the financial year, or date of appointment if later, or at the end of the financial year.

5. Share options

(a) Options to take up unissued shares

During the financial year, no option to take up unissued shares of the Company or any corporation in the Group were granted.

(b) Options exercised

During the financial year, there were no shares of the Company or any corporation in the Group issued by virtue of the exercise of an option to take up unissued shares.

(c) Unissued shares under option

At the end of the financial year, there were no unissued shares of the Company or any corporation in the Group under option.

6. Audit committee

The Company's audit committee (AC) carried out its functions in accordance with section 201B (5) of the Companies Act, Chapter 50 of Singapore, and it had performed the following core duties and activities (not exhaustive) during the financial year ended 31 December 2020.

- a)
- b) their submission to the board of directors (the "Board");
- Assessed and concluded the key audit matters with external auditor; c)
- d) controls, as well as the risk management systems;
- e) management to the internal and external auditors;
- Reviewed legal and regulatory matters that may have a material impact on the financial statements; f)
- a) as well as their independence and objectivity;
- h) Reviewed the nature and extent of non-audit services provided by the external auditor;
- Recommended the re-appointment of the external auditor to the Board; i)
- i)
- k) raised, independently investigated and appropriately followed up on;
- L) Trading Limited; and

The AC, having reviewed all non-audit services provided by the external auditor, is satisfied that the nature and extent of such services would not affect the independence of the external auditor

During the year, four AC meetings were held. The AC also had a private discussion with internal and external auditors, without the presence of the Company's management.

Further details regarding the AC are disclosed in the Corporate Governance Report.

7. Auditor

Ernst & Young LLP have expressed their willingness to accept re-appointment as auditor.

On behalf of the Board of Directors

Alan Nisbet Director

Li Xuetao Director

Singapore 10 May 2021

DIRECTORS' STATEMENT

Reviewed the audit plans, adequacy, effectiveness, scope of audit and reporting obligation of the internal and external auditors;

Reviewed the quarterly financial results, the half-yearly and full year financial statements as well as the auditor's report, before

Reviewed the effectiveness of the internal control systems, including financial, operational, compliance and information technology

Held a private discussion with the internal and external auditors to discuss matters which would be more appropriately deliberated without the presence of the Company's management, such as the cooperation of and assistance given by the Company's

Reviewed and evaluated the services of external auditor including the amount of fees paid and/or payable to the external auditor

Reported to the Board, the material matters deliberated by the AC with appropriate recommendations (as the case may be);

Reviewed the policy and arrangements for concerns about possible improprieties in financial reporting or other matters to be safely

Reviewed interested person transactions which fall under the scope of the Listing Manual of the Singapore Exchange Securities

m) Reviewed whistleblowing policy arrangement, lead the independent investigations and ensure appropriate follow-up actions.

INDEPENDENT **AUDITOR'S REPORT**

To the members of Halcyon Agri Corporation Limited

Report on the audit of the financial statement

Opinion

We have audited the financial statements of Halcyon Agri Corporation Limited (the "Company") and its subsidiaries (collectively, the "Group"), which comprise the statements of financial position of the Group and the Company as at 31 December 2020, the consolidated income statement, consolidated statement of comprehensive income and consolidated cash flow statement of the Group and the statements of changes in equity of the Group and the Company for the year then ended, and notes to the financial statements, including a summary of significant accounting policies.

In our opinion, the accompanying consolidated financial statements of the Group, the statement of financial position and the statement of changes in equity of the Company are properly drawn up in accordance with the provisions of the Companies Act, Chapter 50 (the "Act") and Singapore Financial Reporting Standards (International) ("SFRS(I)") so as to give a true and fair view of the consolidated financial position of the Group and the financial position of the Company as at 31 December 2020 and of the consolidated financial performance, consolidated changes in equity and consolidated cash flows of the Group and changes in equity of the Company for the year then ended

Basis for opinion

We conducted our audit in accordance with Singapore Standards on Auditing ("SSA"s). Our responsibilities under those standards are further described in the Auditor's Responsibilities for the Audit of the Financial Statements section of our report. We are independent of the Group in accordance with the Accounting and Corporate Regulatory Authority ("ACRA") Code of Professional Conduct and Ethics for Public Accountants and Accounting Entities ("ACRA Code") together with the ethical requirements that are relevant to our audit of the financial statements in Singapore, and we have fulfilled our other ethical responsibilities in accordance with these requirements and the ACRA Code. We believe that the audit evidence we have obtained is sufficient and appropriate to provide a basis for our opinion.

Key audit matters

Key audit matters are those matters that, in our professional judgment, were of most significance in our audit of the financial statements of the current period. These matters were addressed in the context of our audit of the financial statements as a whole, and in forming our opinion thereon, and we do not provide a separate opinion on these matters. For each matter below, our description of how our audit addressed the matter is provided in that context.

We have fulfilled our responsibilities described in the Auditor's responsibilities for the audit of the financial statements section of our report, including in relation to these matters. Accordingly, our audit included the performance of procedures designed to respond to our assessment of the risks of material misstatement of the financial statements. The results of our audit procedures, including the procedures performed to address the matters below, provide the basis for our audit opinion on the accompanying financial statements.

Impairment of goodwill and process know-how 1.

As at 31 December 2020, the Group's goodwill and process know-how amounted to US\$286,379,000 and US\$10,000,000 respectively. These represent approximately 40% of the Group's net assets.

We focused on the impairment assessment of goodwill and process know-how because the impairment testing of the cash generating units ("CGUs") attributable to these intangibles rely on estimates of value-in-use ("VIU") based on the CGU's expected future cash flows. We considered audit of these cash flow projections to be a key audit matter as these involved significant management judgment, and are based on assumptions that are affected by expected future market and economic conditions. In addition, judgment has also been exercised by management in identifying the appropriate CGUs for the impairment test.

The Group uses assumptions in respect of future market and economic conditions such as forecasted rubber price, forecasted sales volume and margin, growth rates and pre-tax discount rates. We assessed and tested these assumptions which the outcome of the impairment test is most sensitive and data inputs by comparing them to historical performance of the CGU and industry outlook reports. We engaged our valuation specialists to assist us with the audit of the reasonableness of management's valuation methodologies and certain assumptions used.

We also reviewed the Group's process in identifying changes to CGUs to which goodwill and/or intangible assets have been allocated to. We obtained and evaluated management's sensitivity analyses to ascertain the impact of reasonably possible changes in key assumptions and we performed our own independent sensitivity calculations to quantify the downside changes to management's models required to result in an impairment.

We also assessed the adequacy of the disclosures concerning those key assumptions to which the outcome of the impairment test is most sensitive. The disclosures on goodwill and process know-how and key assumptions are included in Note 11 to the financial statements.

Measurement of biological assets 2.

As at 31 December 2020, biological assets of the Group amounted to US\$355,384,000 (2019: US\$299,466,000). The Group's biological assets, which mainly comprised of latex and rubber trees, are fair valued by professional independent valuers engaged by the Group using industry/market accepted valuation methodology. Due to the measurement of fair value being inherently judgement and significance of the amount as at the year end, we have considered this to be a key audit matter.

We had obtained the valuation of biological assets prepared by independent professional valuers engaged by the Group. The fair value reports are reviewed by us together with our valuation specialists for appropriateness of the fair value methodology used and reasonableness of the assumptions used which include forecast cash flows, discount rates and yield rates for the plantation and market prices of the latex and log. We assessed the competence, capability and objectivity of the independent professional valuers and assessed the reasonableness of their conclusions having regard to the key assumptions mentioned above. We also evaluated the key assumptions such as yield rates for the plantation by comparing these assumptions to historical trends and assessed the reasonableness of the market price of the latex and log used by comparing these against available external market data.

We have also assessed the adequacy of the disclosures in relation to biological assets included in Note 16 to the financial statements.

Other information

Management is responsible for other information. The other information comprises the information included in the annual report, but does not include the financial statements and our auditor's report thereon

Our opinion on the financial statements does not cover the other information and we do not express any form of assurance conclusion thereon.

In connection with our audit of the financial statements, our responsibility is to read the other information and, in doing so, consider whether the other information is materially inconsistent with the financial statements or our knowledge obtained in the audit or otherwise appears to be materially misstated. If, based on the work we have performed, we conclude that there is a material misstatement of this other information, we are required to report that fact. We have nothing to report in this regard.

Responsibilities of management and directors for the financial statements

Management is responsible for the preparation of financial statements that give a true and fair view in accordance with the provisions of the Act and SFRS(I), and for devising and maintaining a system of internal accounting controls sufficient to provide a reasonable assurance that assets are safeguarded against loss from unauthorised use or disposition; and transactions are properly authorised and that they are recorded as necessary to permit the preparation of true and fair financial statements and to maintain accountability of assets.

In preparing the financial statements, management is responsible for assessing the Group's ability to continue as a going concern, disclosing, as applicable, matters related to going concern and using the going concern basis of accounting unless management either intends to liquidate the Group or to cease operations, or has no realistic alternative but to do so.

The directors' responsibilities include overseeing the Group's financial reporting process.

Auditor's responsibilities for the audit of the financial statements

Our objectives are to obtain reasonable assurance about whether the financial statements as a whole are free from material misstatement, whether due to fraud or error, and to issue an auditor's report that includes our opinion. Reasonable assurance is a high level of assurance, but is not a guarantee that an audit conducted in accordance with SSAs will always detect a material misstatement when it exists. Misstatements can arise from fraud or error and are considered material if, individually or in the aggregate, they could reasonably be expected to influence the economic decisions of users taken on the basis of these financial statements.

As part of an audit in accordance with SSAs, we exercise professional judgment and maintain professional skepticism throughout the audit. We also:

- collusion, forgery, intentional omissions, misrepresentations, or the override of internal control.
- circumstances, but not for the purpose of expressing an opinion on the effectiveness of the Group's internal control.
- by management
- to cease to continue as a going concern
- statements represent the underlying transactions and events in a manner that achieves fair presentation.
- We remain solely responsible for our audit opinion.

We communicate with the directors regarding, among other matters, the planned scope and timing of the audit and significant audit findings, including any significant deficiencies in internal control that we identify during our audit

We also provide the directors with a statement that we have complied with relevant ethical requirements regarding independence, and to communicate with them all relationships and other matters that may reasonably be thought to bear on our independence, and where applicable, related safeguards

From the matters communicated with the directors, we determine those matters that were of most significance in the audit of the financial statements of the current period and are therefore the key audit matters.

We describe these matters in our auditor's report unless law or regulation precludes public disclosure about the matter or when, in extremely rare circumstances, we determine that a matter should not be communicated in our report because the adverse consequences of doing so would reasonably be expected to outweigh the public interest benefits of such communication.



To the members of Halcyon Agri Corporation Limited

Identify and assess the risks of material misstatement of the financial statements, whether due to fraud or error, design and perform audit procedures responsive to those risks, and obtain audit evidence that is sufficient and appropriate to provide a basis for our opinion. The risk of not detecting a material misstatement resulting from fraud is higher than for one resulting from error, as fraud may involve

Obtain an understanding of internal control relevant to the audit in order to design audit procedures that are appropriate in the

Evaluate the appropriateness of accounting policies used and the reasonableness of accounting estimates and related disclosures made

Conclude on the appropriateness of management's use of the going concern basis of accounting and, based on the audit evidence obtained, whether a material uncertainty exists related to events or conditions that may cast significant doubt on the Group's ability to continue as a going concern. If we conclude that a material uncertainty exists, we are required to draw attention in our auditor's report to the related disclosures in the financial statements or, if such disclosures are inadequate, to modify our opinion. Our conclusions are based on the audit evidence obtained up to the date of our auditor's report. However, future events or conditions may cause the Group

Evaluate the overall presentation, structure and content of the financial statements, including the disclosures, and whether the financial

Obtain sufficient appropriate audit evidence regarding the financial information of the entities or business activities within the Group to express an opinion on the financial statements. We are responsible for the direction, supervision and performance of the group audit.



To the members of Halcyon Agri Corporation Limited

Report on other legal and regulatory requirements

In our opinion, the accounting and other records required by the Act to be kept by the Company and by those subsidiary corporations incorporated in Singapore of which we are the auditors have been properly kept in accordance with the provisions of the Act.

The engagement partner on the audit resulting in this independent auditor's report is Yee Woon Yim.

Ernst & Young LLP Public Accountants and **Chartered Accountants** Singapore 10 May 2021

CONSOLIDATED

For the financial year ended 31 December 2020

Revenue

Cost of sales Gross profit

Other income Selling expenses General and administrative expenses General and administrative expenses - foreign exchange gain

Operating (loss)/profit

Finance income Finance costs Share of profit/(loss) of an associate (Loss)/Profit before tax Income tax expense Loss for the financial year

Loss attributable to: Owners of the Company Non-controlling interests

Loss per share ("LPS"): Basic and diluted (US cents per share)

Note	2020	2019
	US\$'000	US\$'000
4	1,708,786	1,907,747
	(1,607,216)	(1,800,395)
	101,570	107,352
5	6,925	62,248
	(43,252)	(45,174)
	(103,842) 7,328	(90,467) 4,361
	/,328	4,301
	(31,271)	38,320
6(a)	5,829	6,069
6(b)	(31,228)	(40,826)
	253	(252)
8	(56,417)	3,311
7	(4,196)	(7,041)
	(60,613)	(3,730)
	(53,776)	(1,633)
	(6,837)	(2,097)
	(60,613)	(3,730)
10	(3.43)	(0.31)

CONSOLIDATED STATEMENT OF COMPREHENSIVE INCOME

For the financial year ended 31 December 2020

Note	e 2020 US\$'000	2019 US\$'000
Loss for the financial year	(60,613)	(3,730)
Other comprehensive income		
Items that may be reclassified subsequently to profit or loss		
Exchange differences on translation of foreign operations	28,831	7,171
Net fair value changes on derivative financial instruments at fair value through other comprehensive income reclassified to profit or loss	_	314
Items that will not be reclassified subsequently to profit or loss		
Actuarial gain on retirement benefit obligation (net of tax)	532	697
Net fair value loss on equity instruments at fair value through other comprehensive income	-	(2)
Other comprehensive income for the financial year net of tax	29,363	8,180
Total comprehensive (loss)/income for the financial year net of tax	(31,250)	4,450
Attributable to:		
– Owners of the Company	(25,396)	6,529
- Non-controlling interests	(5,854)	(2,079)
Total comprehensive (loss)/income for the financial year net of tax	(31,250)	4,450

STATEMENTS OF FINANCIAL POSITION

As at 31 December 2020

	Note
ASSETS	
Non-current assets	
Intangible assets Property, plant and equipment	11 12
Plantation and biological assets	12
Investment properties	13
Deferred tax assets	15
Deferred charges Other assets	
Debt instruments	17
Loans and other receivables	20
Investment in subsidiaries Investment in an associate	14(a) 14(b)
Total non-current assets	14(0)
Current assets	
Cash and bank balances	18
Trade receivables Loans and other receivables	19 20
Tax receivables	20
Derivative financial instruments	21
Inventories Consumable biological assets	22 16
consumable biological assets	10
Assets classified as held for sale	23
Total current assets	
Total assets	
LIABILITIES AND EQUITY Current liabilities	
Derivative financial instruments Trade payables	21 24
Other payables	25
Loan payables	26
Provision for taxation Lease liabilities	31
Total current liabilities	51
Net current (liabilities)/assets	
Non-current liabilities	26
Loan payables Retirement benefit obligations	26 27
Deferred tax liabilities	15
Lease liabilities	31
Other payables	25
Total non-current liabilities Net assets	
Net assets	
Capital and reserves	_
Share capital	28 29
Perpetual securities Capital reserve	30(a)
Other reserves	30(b)
Accumulated losses	70 (c)
Foreign currency translation reserve	30(c)
Equity attributable to owners of the Company Non-controlling interests	
Total equity	
Total liabilities and equity	
. ,	

The accompanying accounting policies and explanatory notes form an integral part of the financial statements.



	Group		Company
2020	2019	2020	2019
US\$'000	US\$'000	US\$'000	US\$'000
300,439	300,941	665	914
304,263	311.652	2,103	3,320
524,765	466,079	2,105	5,520
43,584	44,718	-	-
17,267	21,259	-	-
527	433	-	-
1,866	1,618	-	-
2,713	-	-	-
60,224	3,425	-	-
-	-	962,208	685,671
1,298	1,035	-	
1,256,946	1,151,160	964,976	689,905
	57.005	070	7.00
45,722	57,905	239	369
157,385	133,753	651 501	961.024
86,586 5,810	159,700 11,696	651,501	861,924
15,810	20,523	10,578	928
389.252	375,394	10,570	520
6	6	-	-
700,615	758,977	662,318	863,221
6,430	4,820	-	-
707,045	763,797	662,318	863,221
1,963,991	1,914,957	1,627,294	1,553,126
7,498	10,534	10,335	507
33,178	38,331		-
60,871	55,076	183,415	257,991
836,715	611,821	574,107	347,047
6,692	6,187	72	552
2,621	3,124	1,058	1,021
947,575	725,073	768,987	607,118
(240,530)	38,724	(106,669)	256,103
174,870	511,912	-	342,454
24,535 45,331	22,541 48,012	260	- 71
9,389	10,203	758	1,823
13,186	8,228	80,458	1,025
267,311	600,896	81,476	344,348
749,105	588,988	776,831	601,660
745,105	500,500	770,031	001,000
603,874	603,874	603,874	603,874
192,640	-	192,640	-
2,420	1,814	-	-
717	(2,952)	(1,310)	(1,310)
(114,753)	(56,162)	(18,373)	(904)
42,809	14,903	-	
727,707	561,477	776,831	601,660
21,398	27,511	-	-
749,105	588,988	776,831	601,660
1,963,991	1,914,957	1,627,294	1,553,126

STATEMENTS OF CHANGES IN EQUITY

For the financial year ended 31 December 2020

					Attributab	Attributable to owners of the Company	he Company		Non- controlling interests	Total equity
	Note	Share capital US\$'000	Perpetual securities US\$'000	Capital reserve US\$'000	Other reserve US\$'000	Accumulated losses US\$'000	Foreign currency translation US\$'000	Total equity attributable to owners of the Company US\$'000	000.\$SN	000,\$SN
Group At 1 January 2020		603,874	I	1,814	(2,952)	(56,162)	14,903	561,477	27,511	588,988
Loss for the year Other comprehensive income		1 1	1 1	1 1	1 1	(53,776) 474	27,906	(53,776) 28,380	(6,837) 983	(60,613) 29,363
Total comprehensive (loss)/income for the year		I	I	I	I	(53,302)	27,906	(25,396)	(5,854)	(31,250)
Contributions by and distributions to owners										
Issuance of perpetual securities, net of transaction costs	29	I	198,640	1	I	1	I	198,640	I	198,640
of perpetual securities		I	(000)	I	I	I	I	(000)	I	(000)
Statutory reserve fund Dividend paid to non-controlling interests		1 1	1 1	606 -	1 1	(606)	1 1	1 1	- (83)	- (83)
Total contributions by and distributions to owner		I	192,640	606	I	(606)	I	192,640	(83)	192,557
Changes in ownership interests in subsidiaries										
Acquisition of remaining interest in a subsidiary		I	I	I	3,669	(4,683)	I	(1,014)	(176)	(1,190)
Total changes in ownership interests in subsidiaries		ı	ı	ı	3,669	(4,683)	ı	(1,014)	(176)	(1,190)
At 31 December 2020		603,874	192,640	2,420	717	(114,753)	42,809	727,707	21,398	749,105

					Attributab	Attributable to owners of the Company	he Company		Non- controlling interests	Total equity	
	Note	Share capital US\$'000	Perpetual securities US\$'000	Capital reserve US\$'000	Other reserve US\$'000	Accumulated losses US\$'000	Foreign currency translation US\$'000	Total equity attributable to owners of the Company US\$'000	000.\$SN	000,\$SN	
Group At 1 January 2019		603,874	148,690	1,617	(3,313)	(51,651)	7,749	706,966	28,920	735,886	
Loss for the year Other comprehensive income		1 1	1 1	1 1	314	(1,633) 694	_ 7,154	(1,633) 8,162	(2,097) 18	(3,730) 8,180	
Total comprehensive income/(loss) for the year		I	I	I	314	(939)	7,154	6,529	(2,079)	4,450	
Contributions by and distributions to owners Distribution to perpetual securities holders	29	I	I	1	1	(3,375)	1	(3,375)	ı	(3,375)	
Reclassification of perpetual securities to loan payables Statutory reserve fund Dividend paid to non-controlling interests		1 1 1	(148,690) - -	- 197 -	(1,310) - -	- (197) -	1 1 1	(150,000) - -	- - (173)	(150,000) - (173)	
Total contributions by and distributions to owner		I	(148,690)	197	(1,310)	(3,572)	I	(153,375)	(173)	(153,548)	
Changes in ownership interests in subsidiaries Issuance of shares of a subsidiary to non-controlling interests		I	I	I	1,357	I	I	1,357	843	2,200	
Total changes in ownership interests in subsidiaries At 31 December 2019		- 603,874	1 1	- 1,814	1,357 (2,952)	- (56,162)	_ 14,903	1,357 561,477	843 27,511	2,200 588,988	For th
											ne

Halcyon Agri | Corporate Report 2020 Book 2: Corporate Governance and Financial Reports 109

STATEMENTS OF CHANGES IN EQUITY

tions by and distributions to	I	(148,690)	197	(1,310)	(3,572)	I	(153,375)	(173)	(153,548)	
nership interests in subsidiaries										
res of a subsidiary to										
ng interests	I	I	I	1,357	I	I	1,357	843	2,200	
in ownership interests in										
	I	I	I	1,357	I	I	1,357	843	2,200	Fo
ır 2019	603,874	I	1,814	(2,952)	(56,162)	14,903	561,477	27,511	588,988	or t
										he

STATEMENTS OF CHANGES IN EQUITY

For the financial year ended 31 December 2020

				1	Accumulated	
	Note	Share capital US\$'000	Perpetual securities US\$'000	Other reserves US\$'000	profits/ (losses) US\$'000	Total equity US\$'000
Company						
At 1 January 2020		603,874	-	(1,310)	(904)	601,660
Loss for the year representing total comprehensive loss for the year <u>Contributions by and distributions to</u> <u>owners</u>		-	-	-	(17,469)	(17,469)
Issuance of perpetual securities, net of transaction costs Guarantee fee capitalized in relation to	29	-	198,640	-	-	198,640
issuance of perpetual securities		-	(6,000)	-	-	(6,000)
Total transactions with owners in their capacity as owners		_	192,640	_	_	192,640
At 31 December 2020	-	603,874	192,640	(1,310)	(18,373)	776,831
At 1 January 2019 Loss for the year representing total		603,874	148,690	-	23,520	776,084
comprehensive loss for the year Contributions by and distributions to owners		-	-	-	(21,049)	(21,049)
Distribution to perpetual securities holders Reclassification of perpetual securities to	29	_	_	_	(3,375)	(3,375)
loan payables		-	(148,690)	(1,310)	-	(150,000)
Total transactions with owners in their capacity as owners		_	(148,690)	(1,310)	(3,375)	(153,375)
At 31 December 2019	-	603,874	-	(1,310)	(904)	601,660

CONSOLIDATED CASH

For the financial year ended 31 December 2020

For the financial year ended S1 December 2020			
	Note	2020 US\$'000	2019 US\$'000
Operating activities			
(Loss)/Profit before tax		(56,417)	3,311
Adjustments for:			
Depreciation expense	8	28,797	29,367
Amortisation of intangible assets	8	909	839
Amortisation of right-of-use assets Retirement benefit expense	8 8	3,066 4,304	2,798 7,016
Interest income	6	(5,829)	(6,069)
Interest expense	6	31,228	40,826
Fair value loss/(gain) on open forward commodities contracts and inventories,			
unrealised	-	13,992	(7,880)
Fair value gain on investment properties Fair value gain on biological assets	5 5	(793) (3,454)	(80) (52,698)
Unrealised foreign exchange loss/(gain)	5	6,123	(196)
(Reversal)/Impairment of property, plant and equipment	8	(113)	257
Gain on disposal of property, plant and equipment and investment properties	8	(43)	(265)
Write off of property, plant and equipment	8	95	591
Inventories written down	8 8	- 644	1,546 324
Allowance for expected credit losses on trade and other receivables Net provision/(reversal) of allowance for doubtful debt	0	5,757	(4,671)
Share of (profit)/loss of an associate		(253)	252
Operating cash flows before changes in working capital	_	28,013	15,268
Trade and other receivables		(16,428)	8,212
Inventories		(20,835)	(34,587)
Trade and other payables	_	870	(3,647)
Cash used in operations		(8,380)	(14,754)
Interest received		1,045	2,082
Interest paid		(20,236) 5,807	(25,564)
Tax refund/(paid) Net cash used in operating activities	-	(21,764)	(3,381) (41,617)
Investing activities	_	(21,704)	(41,017)
Proceeds from issuance of shares of a subsidiary to non-controlling interests		_	2,200
Acquisition of remaining interest in a subsidiary		(4,859)	
Capital expenditure on property, plant and equipment, and intangible assets		(16,549)	(30,855)
Capital expenditure on plantation and biological assets		(27,879)	(37,390)
Proceeds from disposal of property, plant and equipment and investment properties	_	615	523
Net cash used in investing activities	_	(48,672)	(65,522)
Financing activities			
Repayment of perpetual securities		_	(150,000)
Net (repayment)/proceeds of borrowings		(124,886)	209,920
Net (repayment)/proceeds of term loans	Г	(14,160)	159,779
Net (repayment)/proceeds of other working capital loans		(110,726)	50,141
Repayment of obligation under lease arrangements	31	(3,647)	(3,055)
Interest paid on term loans		(13,879)	(14,623)
Dividend distributed to perpetual securities holders	29	-	(3,375)
Dividend paid to non-controlling interests		(83)	(173)
Decrease/(Increase) in pledged deposits Net proceeds from issuance of perpetual securities	29	577 198,640	(22)
Net cash generated from financing activities		56,722	38,672
net cash generated non-manenig activities	-	50,722	30,072
Net decrease in cash and cash equivalents		(13,714)	(68,467)
Cash and cash equivalents at the beginning of year		55,627	122,931
Effect of exchange rate changes on the balance of cash held in foreign currencies	_	1,979	1,163
Cash and cash equivalents at the end of year		43,892	55,627
	_		
Cash and bank balances comprise the following:			
Cash and cash equivalents		43,892	55,627
Fixed deposits – pledged	-	1,830	2,278
	_	45,722	57,905

The accompanying accounting policies and explanatory notes form an integral part of the financial statements.



For the financial year ended 31 December 2020

Reconciliation of borrowings arising from financing activities:

	Gi	roup
	Loan payables US\$'000	Lease liabilities US\$'000
	(Note 26)	(Note 31)
At 1 January 2019	912,040	174
Net proceeds/(repayment) of borrowings Non-cash items:	209,920	(3,055)
 Addition on right-of-use assets 	-	15,702
 Foreign exchange movement 	550	27
– Amortisation fee for loan	1,223	-
– Interest expense		479
Total non-cash items	1,773	16,208
At 31 December 2019	1,123,733	13,327
Repayment of borrowings Non-cash items:	(124,886)	(3,647)
– Addition on right-of-use assets	_	1,518
- Foreign exchange movement	11,257	235
– Amortisation fee for loan	1,481	-
- Interests expense	-	590
 Derecognition of lease liabilities 		(13)
Total non-cash items	12,738	2,330
At 31 December 2020	1,011,585	12,010

NOTES TO THE FINANCIAL STATEMENTS

For the financial year ended 31 December 2020

1. Corporate information

Halcyon Agri Corporation Limited (the "Company") is a public limited liability company incorporated and domiciled in Singapore and is listed on the Main Board of the Singapore Exchange Securities Trading Limited.

The registered office of the Company is located at 180 Clemenceau Avenue, #05-02 Haw Par Centre, Singapore 239922.

As at 31 December 2020, the Company is 54.99% owned by Sinochem International (Overseas) Pte. Ltd, a company incorporated and domiciled in Singapore. The penultimate holding company is Sinochem International Corporation Co., Ltd. ("SIC"), which is domiciled in the People's Republic of China and listed on the Shanghai Stock Exchange. SIC is indirectly owned by 中国中化集团公司 (also known as Sinochem Group) ("ultimate holding company"), a state-owned enterprise of the People's Republic of China.

The principal activity of the Company is investment holding. The principal activities of the subsidiaries and associates are disclosed in Note 14(a) and Note 14(b) to the financial statements respectively.

2. Summary of significant accounting policies

2.1 Basis of preparation

The consolidated financial statements of the Group and the statement of financial position and statement of changes in equity of the Company have been prepared in accordance with Singapore Financial Reporting Standards (International) ("SFRS(I)")

The financial statements have been prepared on the historical cost basis except as disclosed in the accounting policies below.

The financial statements are presented in United States Dollar ("USD" or "US\$") and all values in the tables are rounded to the nearest thousand ("US\$'000") unless otherwise indicated.

As of 31 December 2020, the balance sheet of the Group shows a net current liability position of US\$240,530,000 (2019: net current asset position of US\$38,724,000) which was predominantly due to the reclassification of a long-term loan amounting to US\$300,000,000 (the "Loan") due by December 2021 (i.e. due to be settled within twelve months after the reporting period).

Subsequent to 31 December 2020, the Company has successfully secured a syndicated loan to refinance the Loan before it comes due as disclosed in Note 39(c). As such, the Board believe that the going concern assumption remain appropriate in the preparation of the financial statements.

2.2 (a) Adoption of new and amended standards and interpretations

The accounting policies adopted are consistent with those of the previous financial year except that in the current financial year, the Group has adopted all the new and amended standards which are relevant to the Group and are effective for annual financial periods beginning on or after 1 January 2020. In addition to the above, the Group has elected to early adopt Amendment to SFRS(I) 16 Leases: COVID-19 Related to Rent Concessions as of 1 January 2020. The adoption of these standards did not have any material effect on the financial performance or position of the Group.

(b) Standards issued but not yet effective

The Group has not adopted the following standards applicable to the Group that have been issued but not yet effective:

Description

- Amendments to SFRS(I) 9 Financial Instruments, SFRS(I) 1-39 and Measurement, SFRS(I) 7 Financial Instruments: Disclosu SFRS(I) 16 Leases: Interest Rate Benchmark Reform - Phase Amendments to SFRS(I) 1-16 Property, Plant and Equipment: Amendments to SFRS(I) 1-37 Provisions, Contingent Liabilities Contracts – Cost of Fulfilling a Contract
- Annual Improvements to SFRS(I)s 2018-2020
- Amendments to SFRS(I) 1-1 Presentation of Financial Stateme Current or Non-current
- Amendments to SFRS(I) 10 Consolidated Financial Statements Associates and Joint Ventures: Sale or Contribution of Asse its Associate or Joint Venture

The directors expect that the adoption of the other standards above will have no material impact on the financial statements in the period of initial application

The accompanying accounting policies and explanatory notes form an integral part of the financial statements.

	Effective for annual periods beginning on or after
Financial Instruments: Recognition ures, SFRS(I) 4 Insurance Contracts, e 2	1 January 2021
Proceeds before Intended Use	1 January 2022
s and Contingent Assets: Onerous	1 January 2022
	1 January 2022
ents: Classification of Liabilities as	1 January 2023
s and SFRS(I) 1-28 Investments in ets between an Investor and	Date to be determined

For the financial year ended 31 December 2020

2. Summary of significant accounting policies (cont'd)

2.3 Basis of consolidation and business combinations

(a) Basis of consolidation

The consolidated financial statements comprise the financial statements of the Company and its subsidiaries as at the end of the reporting period. The financial statements of the subsidiaries used in the preparation of the consolidated financial statements are prepared for the same reporting date as the Company. Consistent accounting policies are applied to like transactions and events in similar circumstances.

All intra-group balances, income and expenses and unrealised gains and losses resulting from intra-group transactions and dividends are eliminated in full

Subsidiaries are consolidated from the date of acquisition, being the date on which the Group obtains control, and continue to be consolidated until the date that such control ceases.

Losses within a subsidiary are attributed to the non-controlling interest even if that results in a deficit balance.

A change in the ownership interest of a subsidiary, without a loss of control, is accounted for as an equity transaction. If the Group loses control over a subsidiary, it

- derecognises the assets (including goodwill) and liabilities of the subsidiary at their carrying amounts at the date when control is lost:
- derecognises the carrying amount of any non-controlling interest:
- derecognises the cumulative translation differences recorded in equity;
- recognises the fair value of the consideration received:
- recognises the fair value of any investment retained:
- recognises any surplus or deficit in profit or loss;
- re-classifies the Group's share of components previously recognised in other comprehensive income to profit or loss or retained earnings, as appropriate.
- Business combinations and goodwill (b)

Where a business combination involves entities or businesses under common control, it is outside the scope of SFRS(I) 3 and may be accounted for using the pooling of interest method or the acquisition method. Acquisition method is applied when the transaction has substance from the perspective of the Group in accordance with SFRS(I) 3.

Business combinations are accounted for by applying the acquisition method. Identifiable assets acquired and liabilities assumed in a business combination are measured initially at their fair values at the acquisition date. Acquisition-related costs are recognised as expenses in the periods in which the costs are incurred and the services are received.

Any contingent consideration to be transferred by the acquirer will be recognised at fair value at the acquisition date. Subsequent changes to the fair value of the contingent consideration which is deemed to be an asset or liability, will be recognised in accordance with SFRS(I) 1-39 either in profit or loss or as a change to other comprehensive income. If the contingent consideration is classified as equity, it is not remeasured until it is finally settled within equity.

The Group elects for each individual business combination, whether non-controlling interest in the acquiree (if any), that are present ownership interests and entitle their holders to a proportionate share of net assets in the event of liquidation, is recognised on the acquisition date at fair value, or at the non-controlling interest's proportionate share of the acquiree's identifiable net assets. Other components of non-controlling interests are measured at their acquisition date fair value, unless another measurement basis is required by another SFRS(I).

Any excess of the sum of the fair value of the consideration transferred in the business combination, the amount of non-controlling interest in the acquiree (if any), and the fair value of the Group's previously held equity interest in the acquiree (if any), over the net fair value of the acquiree's identifiable assets and liabilities is recorded as goodwill. The accounting policy for goodwill is set out in Note 2.11(a). In instances where the latter amount exceeds the former, the excess is recognised as gain on bargain purchase in profit or loss on the acquisition date.

2. Summary of significant accounting policies (cont'd)

2.4 Transactions with non-controlling interests

Non-controlling interests represents the equity in subsidiaries not attributable, directly or indirectly, to owners of the Company.

Changes in the Company's ownership interest in a subsidiary that do not result in a loss of control are accounted for as equity transactions. In such circumstances, the carrying amounts of the controlling and non-controlling interests are adjusted to reflect the changes in their relative interests in the subsidiary. Any difference between the amount by which the non-controlling interest is adjusted and the fair value of the consideration paid or received is recognised directly in equity and attributed to owners of the Company.

2.5 Subsidiaries

A subsidiary is an investee that is controlled by the Group. The Group controls an investee when it is exposed, or has rights, to variable returns from its involvement with the investee and has the ability to affect those returns through its power over the investee

In the Company's separate financial statements, investments in subsidiaries are accounted for at cost less impairment losses.

2.6 Associates

An associate is an entity over which the Group has the power to participate in the financial and operating policy decisions of the investee but does not have control or joint control of those policies

The Group account for its investments in associates using the equity method from the date on which it becomes an associate. On acquisition of the investment, any excess of the cost of the investment over the Group's share of the net fair value of the investee's identifiable assets and liabilities is accounted as goodwill and is included in the carrying amount of the investment. Any excess of the Group's share of the net fair value of the investee's identifiable assets and liabilities over the cost of the investment is included as income in the determination of the entity's share of the associate's profit or loss in the period in which the investment is acquired.

Under the equity method, the investment in associates are carried in the statement of financial position at cost plus post-acquisition changes in the Group's share of net assets of the associates. The profit or loss reflects the share of results of the operations of the associate. Distributions received from associates reduce the carrying amount of the investment. Where there has been a change recognised in other comprehensive income by the associates, the Group recognises its share of such changes in other comprehensive income. Unrealised gains and losses resulting from transactions between the Group and associate are eliminated to the extent of the interest in the associates.

When the Group's share of losses in an associate equals or exceeds its interest in the associate, the Group does not recognise further losses, unless it has incurred obligations or made payments on behalf of the associate.

After application of the equity method, the Group determines whether it is necessary to recognise an additional impairment loss on the Group's investment in associate. The Group determines at the end of each reporting period whether there is any objective evidence that the investment in the associate is impaired. If this is the case, the Group calculates the amount of impairment as the difference between the recoverable amount of the associate and its carrying value and recognises the amount in profit or loss.

The financial statements of the associates are prepared as the same reporting date as the Company. Where necessary, adjustments are made to bring the accounting policies in line with those of the Group.

2.7 Foreign currency

The financial statements are presented in United States Dollar ("USD"), which is also the Company's functional currency. Each entity in the Group determines its own functional currency and items included in the financial statements of each entity are measured using that functional currency.

(a) Transactions and balances

> Transactions in foreign currencies are measured in the respective functional currencies of the Company and its subsidiaries and are recorded on initial recognition in the functional currencies at exchange rates approximating those ruling at the transaction dates. Monetary assets and liabilities denominated in foreign currencies are translated at the rate of exchange ruling as at the statement of financial position date. Non-monetary items that are measured in terms of historical cost in a foreign currency are translated using the exchange rates as at the dates of the initial transactions.

Exchange differences arising on the settlement of monetary items or on translating monetary items at the end of the reporting period are recognised in profit or loss.

Consolidated financial statements (b)

> For consolidation purpose, the assets and liabilities of foreign operations are translated into USD at the rate of exchange ruling at the statement of financial position date and their profit or loss are translated at the exchange rates prevailing at the date of the transactions. The exchange differences arising on the translation are recognised in other comprehensive income. On disposal of a foreign operation, the component of other comprehensive income relating to that particular foreign operation is recognised in profit or loss.



NOTES TO THE FINANCIAL STATEMENTS

For the financial year ended 31 December 2020

2. Summary of significant accounting policies (cont'd)

2.8 Property, plant and equipment

All items of property, plant and equipment are initially recorded at cost. Subsequent to recognition, property, plant and equipment are measured at cost less accumulated depreciation and any accumulated impairment losses. The cost includes the cost of replacing part of the property, plant and equipment and borrowing costs that are directly attributable to the acquisition, construction or production of a qualifying property, plant and equipment. The accounting policy for borrowing costs is set out in Note 2.18. The cost of an item of property, plant and equipment is recognised as an asset if, and only if, it is probable that future economic benefits associated with the item will flow to the Group and the cost of the item can be measured reliably.

When significant parts of property, plant and equipment are required to be replaced in intervals, the Group recognises such parts as individual assets with specific useful lives and depreciation, respectively. Likewise, when a major inspection is performed, its cost is recognised in the carrying amount of the plant and equipment as a replacement if the recognition criteria are satisfied. All other repair and maintenance costs are recognised in profit or loss as incurred.

Depreciation is computed on a straight-line basis over the estimated useful lives of the assets as follows:

Leasehold improvements and renovation	-	10 years
Office equipment	-	2 years
Computers and software	-	1 to 10 years
Leasehold buildings	-	20 years
Plant and machinery	-	10 years
Vehicles	-	4 to 10 years
Leasehold land	-	20 to 95 years

Freehold land is not depreciated.

Assets under construction included in property, plant and equipment are not depreciated as these assets are not yet available for use.

Plantation establishment costs, consisting of costs directly incurred during the period of plantation development, are not depreciated. The establishment costs will be transferred to plantation assets and will be subject to depreciation upon commencement of rubber tapping activities.

The carrying values of property, plant and equipment are reviewed for impairment when events or changes in circumstances indicate that the carrying value may not be recoverable.

The residual value, useful life and depreciation method are reviewed at each financial year-end, and adjusted prospectively, if appropriate.

An item of property, plant and equipment is derecognised upon disposal or when no future economic benefits are expected from its use or disposal. Any gain or loss on derecognition of the asset is included in profit or loss in the year the asset is derecognised.

2.9 Land use rights

Certain plantation lands in Cameroon were given land use rights by the State of Cameroon in 1996 for a period of 50 years plus 50 years, renewable at a nominal value to the Group. With the Group's continuing investment in replanting and extension on the plantation land, the Group is of the view that it is not likely that the land use rights will not be renewed at the expiring of its current term. The land use rights is depreciated over its remaining useful life of 77 years.

2.10 Investment properties

Investment properties are properties that are owned by the Group that are held to earn rentals or for capital appreciation, or both, rather than for use in the production or supply of goods or services, or for administrative purposes, or in the ordinary course of business. Investment properties comprise completed investment properties and properties that are being constructed or developed for future use as investment properties. Properties held under operating leases are classified as investment properties when the definition of an investment property is met.

Investment properties are initially measured at cost, including transaction costs.

Subsequent to initial recognition, investment properties are measured at fair value. Gains or losses arising from changes in the fair values of investment properties are included in profit or loss in the year in which they arise.

Investment properties are derecognised when either they have been disposed of or when the investment property is permanently withdrawn from use and no future economic benefit is expected from its disposal. Any gains or losses on the retirement or disposal of an investment property are recognised in profit or loss in the year of retirement or disposal.

2. Summary of significant accounting policies (cont'd)

2.11 Intangible assets

(a) Goodwill

Goodwill is initially measured at cost. Following initial recognition, goodwill is measured at cost less any accumulated impairment losses

For the purpose of impairment testing, goodwill acquired in a business combination is, from the acquisition date, allocated to the Group's cash-generating units that are expected to benefit from the synergies of the combination, irrespective of whether other assets or liabilities of the acquiree are assigned to those units.

The cash-generating units to which goodwill have been allocated is tested for impairment annually and whenever there is an indication that the cash-generating unit may be impaired. Impairment is determined for goodwill by assessing the recoverable amount of each cash-generating unit (or group of cash-generating units) to which the goodwill relates. Where the recoverable amount of the cash-generating unit is less than the carrying amount, an impairment loss is recognised in profit or loss. Impairment losses recognised for goodwill are not reversed in subsequent periods.

Where goodwill forms part of a cash-generating unit and part of the operation within that cash-generating unit is disposed of, the goodwill associated with the operation disposed of is included in the carrying amount of the operation when determining the gain or loss on disposal of the operation. Goodwill disposed of in this circumstance is measured based on the relative fair values of the operations disposed of and the portion of the cash-generating unit retained.

(b) Other intangible assets

Intangible assets acquired separately are measured initially at cost. The cost of intangible assets acquired in a business combination is their fair value as at the date of acquisition. Following initial acquisition, intangible assets are carried at cost less any accumulated amortisation and any accumulated impairment losses. Internally generated intangible assets, excluding capitalised development costs, are not capitalised and expenditure is reflected in profit or loss in the year in which the expenditure is incurred.

The useful lives of intangible assets are assessed as either finite or indefinite.

Intangible assets with finite useful lives are amortised over the estimated useful lives and assessed for impairment whenever there is an indication that the intangible asset may be impaired. The amortisation period and the amortisation method are reviewed at least at each financial year-end. Changes in the expected useful life or the expected pattern of consumption of future economic benefits embodied in the asset is accounted for by changing the amortisation period or method, as appropriate, and are treated as changes in accounting estimates.

Intangible assets with indefinite useful lives or not yet available for use are tested for impairment annually, or more frequently if the events and circumstances indicate that the carrying value may be impaired either individually or at the cash-generating unit level. Such intangible assets are not amortised. The useful life of an intangible asset with an indefinite useful life is reviewed annually to determine whether the useful life assessment continues to be supportable. If not, the change in useful life from indefinite to finite is made on a prospective basis.

Gains or losses arising from derecognition of an intangible asset are measured as the difference between the net disposal proceeds and the carrying amount of the asset and are recognised in profit or loss when the asset is derecognised

Process know-how (i)

> The useful life of the process know-how was estimated to be indefinite because based on the current demand for rubber, management believes there is no foreseeable limit to the period over which the process know-how are expected to generate net cash inflows for the Group.

Customer relationship (ii)

> Customer relationship acquired was initially recognised at cost and was subsequently carried at cost less accumulated amortization and accumulated impairment losses. These costs are amortised to the income statement using the straight line method over 10 years.

(iii) Computer software

Acquired computer software licences are initially capitalised at cost and was subsequently carried at cost less accumulated amortization and accumulated impairment losses. These costs are amortised to the income statement using the straight line method over 5 years.



NOTES TO THE FINANCIAL STATEMENTS

For the financial year ended 31 December 2020

2. Summary of significant accounting policies (cont'd)

2.12 Bearer plants and biological assets

The classification of rubber trees as bearer plant or non-bearer plant depends on the business plan for respective rubber plantations, pertinent facts and circumstances surrounding the trees, plantation and relevant market or industry considerations. Rubber trees are not considered bearer plant when there is commercially viable plan to convert the rubber trees into products other than incidental scrap at the end of the rubber production life to an established market.

Bearer plants consist of the oil palm trees in the Malaysian plantation and rubber trees in Ivory Coast plantation. Cultivation of seedlings is stated at cost. The accumulated cost will be classified as immature plantations at the time of planting. Mature plantations are stated at cost less accumulated depreciation and impairment. The Group concluded that depreciating the mature plantations by the expected yield pattern of the bearer plants over their useful lives, estimated at 30 years, is more reflective of the pattern in which the assets future benefit are expected to be consumed. The carrying value of bearer plants are reviewed for impairment when events or changes in circumstances indicate that the carrying value may not be recoverable. A bearer plant is derecognised upon disposal or when no future economic benefits are expected from its use or disposal. Any gain or loss arising on derecognition of the bearer plant is included in the profit or loss when the bearer plant is derecognised.

Biological assets consist of rubber latex and rubber trees in the Malaysian and Cameroonian plantations, produce that grows on oil palm trees in the Malaysian plantations and rubber latex in Ivory Coast plantation. These are measured at fair value less estimate costs to sell. Gains or losses arising on initial recognition of plantations at fair value less estimated costs to sell and from the changes in fair value less estimated costs to sell of plantations at each reporting date are included in profit or loss for the period in which they arise.

In the financial year ended 31 December 2019, the Group reclassified the Cameroon plantation from bearer plant to biological assets. Fair value gain arising from reclassification of rubber trees from bearer plants to non-bearer plants is recognised in profit or loss in the vear of reclassification

Further details are disclosed in Note 3.1(a).

2.13 Impairment of non-financial assets

The Group assesses at each reporting date whether there is an indication that an asset may be impaired. If any indication exists, or when an annual impairment testing for an asset is required, the Group makes an estimate of the asset's recoverable amount

An asset's recoverable amount is the higher of an asset's or cash-generating unit's fair value less costs of disposal and its value in use and is determined for an individual asset, unless the asset does not generate cash inflows that are largely independent of those from other assets or groups of assets. Where the carrying amount of an asset or cash-generating unit exceeds its recoverable amount, the asset is considered impaired and is written down to its recoverable amount.

The Group bases its impairment calculation on detailed budgets and forecast calculations which are prepared separately for each of the Group's cash-generating units to which the individual assets are allocated. These budgets and forecast calculations are generally covering a period of five years. For longer periods, a long-term growth rate is calculated and applied to project future cash flows after the fifth year.

Impairment losses of continuing operations are recognised in profit or loss.

For assets excluding goodwill, an assessment is made at each reporting date as to whether there is any indication that previously recognised impairment losses may no longer exist or may have decreased. If such indication exists, the Group estimates the asset's or cash-generating unit's recoverable amount. A previously recognised impairment loss is reversed only if there has been a change in the estimates used to determine the asset's recoverable amount since the last impairment loss was recognised. If that is the case, the carrying amount of the asset is increased to its recoverable amount. That increase cannot exceed the carrying amount that would have been determined, net of depreciation, had no impairment loss been recognised previously.

2.14 Financial instruments

(a) Financial assets

Initial recognition and measurement

Financial assets are recognised when, and only when, the Group becomes a party to the contractual provisions of the financial instrument. The Group determines the classification of its financial assets at initial recognition.

When financial assets are recognised initially, they are measured at fair value, plus, in the case of financial assets not at fair value through profit or loss, directly attributable transaction costs. Transaction costs of financial assets carried at fair value through profit or loss are expensed in profit or loss.

Trade receivables are measured at the amount of consideration to which the Group expects to be entitled in exchange for transferring promised goods or services to a customer, excluding amounts collected on behalf of third party, if the trade receivables do not contain a significant financing component at initial recognition.

2. Summary of significant accounting policies (cont'd)

2.14 Financial instruments (cont'd)

(a) Financial assets (cont'd)

Subsequent measurement

Debt instruments

(i) Amortised cost

Financial assets that are held for collection of contractual cash flows where those cash flows represent solely payments of principal and interest are measured at amortised cost. Financial assets are measured at amortised cost using the effective interest method, less impairment. Gains and losses are recognised in profit or loss when the assets are derecognised or impaired, and through the amortisation process.

(ii) Fair value through other comprehensive income (FVOCI)

Financial assets that are held for collection of contractual cash flows and for selling the financial assets, where the assets' cash flows represent solely payments of principal and interest, are measured at FVOCI. Financial assets measured at FVOCI are subsequently measured at fair value. Any gains or losses from changes in fair value of the financial assets are recognised in other comprehensive income, except for impairment losses, foreign exchange gains and losses and interest calculated using the effective interest method are recognised in profit or loss. The cumulative gain or loss previously recognised in other comprehensive income is reclassified from equity to profit or loss as a reclassification adjustment when the financial asset is derecognised.

(iii) Fair value through profit or loss

Assets that do not meet the criteria for amortised cost or FVOCI are measured at fair value through profit or loss. A gain or loss on a debt instruments that is subsequently measured at fair value through profit or loss and is not part of a hedging relationship is recognised in profit or loss in the period in which it arises.

Investments in equity instruments

On initial recognition of an investment in equity instrument that is not held for trading, the Group may irrevocably elect to present subsequent changes in fair value in OCI. Dividends from such investments are to be recognised in profit or loss when the Group's right to receive payments is established. For investments in equity instruments which the Group has not elected to present subsequent changes in fair value in OCI, changes in fair value are recognised in profit or loss.

Derivatives

Derivatives are initially recognised at fair value on the date of derivative contract is entered into and are subsequently remeasured to their fair value at the end of each reporting period. Changes in fair value of derivatives are recognised in profit or loss.

Derecognition

A financial asset is derecognised where the contractual right to receive cash flows from the asset has expired. On derecognition of a financial asset in its entirety, the difference between the carrying amount and the sum of the consideration received and any cumulative gain or loss that had been recognised in other comprehensive income is recognised in profit or loss.

(b) Financial liabilities

Initial recognition and measurement

Financial liabilities are recognised when, and only when, the Group becomes a party to the contractual provisions of the financial instrument. The Group determines the classification of its financial liabilities at initial recognition.

All financial liabilities are recognised initially at fair value plus in the case of financial liabilities not at fair value through profit or loss, directly attributable transaction costs.

Subsequent measurement

After initial recognition, financial liabilities that are not carried at fair value through profit or loss are subsequently measured at amortised cost using the effective interest method. Gains and losses are recognised in profit or loss when the liabilities are derecognised, and through the amortisation process.

Derecognition

A financial liability is derecognised when the obligation under the liability is discharged or cancelled or expired. When an existing financial liability is replaced by another from the same lender on substantially different terms, or the terms of an existing liability are substantially modified, such an exchange or modification is treated as a derecognition of the original liability and the recognition of a new liability, and the difference in the respective carrying amounts is recognised in profit or loss.



NOTES TO THE FINANCIAL STATEMENTS

For the financial year ended 31 December 2020

2. Summary of significant accounting policies (cont'd)

2.14 Financial instruments (cont'd)

(c) Gain/loss on commodity contracts

Commodity contracts to buy and sell natural rubber commodities can be subject to net settlement if market conditions are favourable. Such commodity contracts and derivative financial instruments are marked to market at market rates prevailing at the end of the reporting period. Unrealised gains or losses are taken to profit or loss. Market value is generally based on listed market prices. If listed market prices are not available, market value is determined based on relevant factors, including trade price quotations, time value and volatility factors underlying the commodities and price quotations for similar commodities traded in different markets, including markets located in different geographical areas.

2.15 Impairment of financial assets

The Group recognises an allowance for expected credit losses ("ECLs") for all debt instruments not held at fair value through profit or loss. ECLs are based on the difference between the contractual cash flows due in accordance with the contract and all the cash flows that the Group expects to receive, discounted at an approximation of the original effective interest rate. The expected cash flows will include cash flows from the sale of collateral held or other credit enhancements that are integral to the contractual terms.

ECLs are recognised in two stages. For credit exposures for which there has not been a significant increase in credit risk since initial recognition, ECLs are provided for credit losses that resulted from default events that are possible within the next 12 months (a 12 month ECL). For those credit exposures for which there has been a significant increase in credit risk since initial recognition, a loss allowance is recognised for credit losses expected over the remaining life of the exposures, irrespective of timing of the default (an ECL).

For trade receivables, the Group applies a simplified approach in calculating ECLs. Therefore, the Group does not track changes in credit risk, but instead recognises a loss allowance based on ECLs at each reporting date. The Group has established a provision matrix that is based on its historical credit loss experience, adjusted for forward looking factors specific to the debtors and the economic environment.

For debt instruments at fair value through OCI, the Group applies the low credit risk simplification. At every reporting date, the Group evaluates whether the debt instrument is considered to have low credit risk using all reasonable and supportable information that is available without undue cost or effort. In making that evaluation, the Group reassess the internal credit rating of the debt instrument. In addition, the Group considers that there has been a significant increase in credit risk when the contractual payments are more than 90 days past due.

The Group considers a financial asset in default when contractual payments are 365 days past due. However, in certain cases, the Group may also consider a financial asset to be in default when internal and external information indicates that the Group is unlikely to receive the outstanding contractual amounts in full before taking into account any credit enhancements held by the Group. A financial asset is written off when there is no reasonable expectation of recovering the contractual cash flows.

2.16 Cash and cash equivalents

Cash and cash equivalents comprise cash at bank and on hand and short term deposits that are readily convertible to known amount of cash and which are subject to an insignificant risk of changes in value.

2.17 Inventories

Inventories except consumables are carried at the fair market value at the end of each reporting period, whereby the resulting unrealised gain or loss is recognised in profit or loss. This is an alternative policy allowed by SFRS(I) 1-2 Inventories for commodity broker or trader, as this better reflect the performance of the Group. The Group's operating activities, including procurement of raw materials, selling of finished goods and entering into forward commodity (natural rubber) contracts are subject to movements in the market prices of natural rubber. The Group has two main types of sales contracts and purchase contracts; long term contracts ("LTCs") and spot contracts ("Spot"). The prices for LTCs are usually determined based on the average market price preceding the delivery months, whereas the prices for Spot contracts are usually agreed on the day the Spot contracts are entered. In addition to the management of the price risk between the sales and purchase activities, which is the key driver and contributor to the Group's profitability, the Group also provided other ancillary services such as processing and distribution. The profit for these ancillary services is recognised in the profit or loss only when these services are performed by the Group.

Consumables are stated at the lower of cost and net realisable value. Cost is calculated using the weighted average method. Net realisable value represents the estimated selling price less all estimated costs of completion and costs to be incurred in marketing, selling and distribution

2. Summary of significant accounting policies (cont'd)

2.18 Borrowing costs

Borrowing costs are capitalised as part of the cost of a qualifying asset if they are directly attributable to the acquisition, construction or production of that asset. Capitalisation of borrowing costs commences when the activities to prepare the asset for its intended use or sale are in progress and the expenditures and borrowing costs are incurred. Borrowing costs are capitalised until the assets are substantially completed for their intended use or sale. All other borrowing costs are expensed in the period they occur. Borrowing costs consist of interest and other costs that an entity incurs in connection with the borrowing of funds.

2.19 Provisions

Provisions are recognised when the Group has a present obligation (legal or constructive) as a result of a past event, it is probable that an outflow of resources embodying economic benefits will be required to settle the obligation and the amount of the obligation can be estimated reliably.

Provisions are reviewed at the end of each reporting period and adjusted to reflect the current best estimate. If it is no longer probable that an outflow of resources embodying economic benefits will be required to settle the obligation, the provision is reversed. If the effect of the time value of money is material, provisions are discounted using a current pre-tax rate that reflects, where appropriate, the risks specific to the liability. When discounting is used, the increase in the provision due to the passage of time is recognised as a finance cost.

2.20 Employee benefits

(a) Retirement benefit costs

Payments to defined contribution retirement benefit plans are charged as an expense when employees have rendered the services entitling them to the contributions. Payments made to state-managed retirement benefit schemes, such as the Singapore Central Provident Fund, are dealt with as payments to defined contribution plans where the group's obligations under the plans are equivalent to those arising in a defined contribution retirement benefit plan.

For defined benefit retirement benefit plans, the cost of providing benefits is determined using the Projected Unit Credit Method, with actuarial valuations being carried out at the end of each reporting period. Remeasurement comprising actuarial gains and losses, the effect of the changes to the asset ceiling (if applicable) and the return on plan assets (excluding interest), is reflected immediately in the statement of financial position with a charge or credit recognised in other comprehensive income in the period in which they occur. Remeasurement recognised in other comprehensive income is reflected immediately in retained earnings and will not be reclassified to profit or loss. Service costs which include current service cost, past service cost and gains or losses on non-routine settlement are recognised as expense in profit or loss. Net interest is calculated by applying the discount rate based on high quality long term bonds at the beginning of the period to the net defined benefit liability or asset. Net interest on the net defined benefit liability or asset is recognised as expense or income in profit or loss.

Defined benefit costs are categorised as follows:

- Service cost
- Net interest expense or income of the net retirement benefit obligation; and
- Re-measurements of net retirement benefit obligation

The Group presents the first two components of defined benefit costs in profit or loss in the line item 'Employee benefit expense'. Curtailment gains and losses are accounted for as past service costs.

The retirement benefit obligation recognised in the statement of financial position represents the actual deficit or surplus in the group's defined benefit plans. Any surplus resulting from this calculation is limited to the present value of any economic benefits available in the form of refunds from the plans or reductions in future contributions to the plan.

A liability for a termination benefit is recognised at the earlier of when the entity can no longer withdraw the offer of the termination benefit and when the entity recognises any related restructuring costs.

Employee leave entitlement (b)

> Employees' entitlement to annual leave is recognised as a liability when they are accrued to the employees. The undiscounted liability for leave expected to be settled wholly before twelve months after the end of the reporting period is recognised for services rendered by employees up to the end of the reporting period.



NOTES TO THE FINANCIAL STATEMENTS

For the financial year ended 31 December 2020

2. Summary of significant accounting policies (cont'd)

2.21 Leases

The Group assesses at contract inception whether a contract is, or contains, a lease. That is, if the contract conveys the right to control the use of an identified asset for a period of time in exchange for consideration.

Group as a lessee

The Group applies a single recognition and measurement approach for all leases, except for short-term leases and leases of low-value assets. The Group recognises lease liabilities to make lease payments and right-of-use assets representing the right to use the underlying assets.

(i) Right-of-use assets

The Group recognises right-of-use assets at the commencement date of the lease (i.e., the date the underlying asset is available for use). Right-of-use assets are measured at cost, less any accumulated depreciation and impairment losses, and adjusted for any remeasurement of lease liabilities. The cost of right-of-use assets includes the amount of lease liabilities recognised, initial direct costs incurred, and lease payments made at or before the commencement date less any lease incentives received. Right-of-use assets are depreciated on a straight-line basis over the shorter of the lease term and the estimated useful lives of the assets.

If ownership of the leased asset transfers to the Group at the end of the lease term or the cost reflects the exercise of a purchase option, depreciation is calculated using the estimated useful life of the asset.

The right-of-use assets are also subject to impairment. Refer to the accounting policies in Note 2.13.

(ii) Lease liabilities

At the commencement date of the lease, the Group recognises lease liabilities measured at the present value of lease payments to be made over the lease term. The lease payments include fixed payments (including in substance fixed payments) less any lease incentives receivable, variable lease payments that depend on an index or a rate, and amounts expected to be paid under residual value guarantees. The lease payments also include the exercise price of a purchase option reasonably certain to be exercised by the Group and payments of penalties for terminating the lease, if the lease term reflects the Group exercising the option to terminate. Variable lease payments that do not depend on an index or a rate are recognised as expenses (unless they are incurred to produce inventories) in the period in which the event or condition that triggers the payment occurs.

In calculating the present value of lease payments, the Group uses its incremental borrowing rate at the lease commencement date because the interest rate implicit in the lease is not readily determinable. After the commencement date, the amount of lease liabilities is increased to reflect the accretion of interest and reduced for the lease payments made. In addition, the carrying amount of lease liabilities is remeasured if there is a modification, a change in the lease term, a change in the lease payments (e.g., changes to future payments resulting from a change in an index or rate used to determine such lease payments) or a change in the assessment of an option to purchase the underlying asset.

Short-term leases and leases of low-value assets

The Group applies the short-term lease recognition exemption to its short-term leases of machinery and equipment (i.e., those leases that have a lease term of 12 months or less from the commencement date and do not contain a purchase option). It also applies the lease of low-value assets recognition exemption to leases of office equipment that are considered to be low value. Lease payments on short-term leases and leases of low value assets are recognised as expense on a straight-line basis over the lease term.

Group as a lessor

Leases in which the Group does not transfer substantially all the risks and rewards incidental to ownership of an asset are classified as operating leases. Rental income arising is accounted for on a straight-line basis over the lease terms and is included in revenue in the statement of profit or loss due to its operating nature. Initial direct costs incurred in negotiating and arranging an operating lease are added to the carrying amount of the leased asset and recognised over the lease term on the same basis as rental income. Contingent rents are recognised as revenue in the period in which they are earned.

2.22 Non-current assets held-for-sale and discontinued operations

Non-current assets and disposal groups classified as held-for-sale are measured at the lower of their carrying amount and fair value less costs to sell. Non-current assets and disposal groups are classified as held-for-sale if their carrying amounts will be recovered principally through a sale transaction rather than through continuing use. A component of the Group is classified as a 'discontinued operation' when the criteria to be classified as held-for-sale have been met or it has been disposed of and such a component represents a separate major line of business or geographical area of operations or is part of a single coordinated plan to dispose of a separate major line of business or geographical area of operations.

Property, plant and equipment and intangible assets once classified as held-for-sale are not depreciated or amortised.

2. Summary of significant accounting policies (cont'd)

2.23 Revenue

Revenue is measured based on the consideration to which the Group expects to be entitled in exchange for transferring promised goods or services to a customer, excluding amounts collected on behalf of third parties

Revenue is recognised when the Group satisfies a performance obligation by transferring promised goods or services to the customer, which is when the customer obtains control of the good or service. A performance obligation may be satisfied at a point in time or over time. The amount of revenue recognised is the amount allocated to the satisfied performance obligation.

(a) Sale of goods

Revenue from sale of goods is recognised when goods are delivered to the customer and all criteria for acceptance have been satisfied.

Interest income (b)

Interest income is recognised using the effective interest method.

(c) Rental income

Rental income arising from operating leases on investment properties is accounted for on a straight-line basis over the lease terms. The aggregate costs of incentives provided to lessees are recognised as a reduction of rental income over the lease term on a straight-line basis

2.24 Taxes

(a) Current income tax

Current income tax assets and liabilities for the current and prior periods are measured at the amount expected to be recovered from or paid to the taxation authorities. The tax rates and tax laws used to compute the amount are those that are enacted or substantively enacted at the end of the reporting period, in the countries where the Group operates and generates taxable income.

Current income taxes are recognised in profit or loss except to the extent that the tax relates to items recognised outside profit or loss, either in other comprehensive income or directly in equity. Management periodically evaluates positions taken in the tax returns with respect to situations in which applicable tax regulations are subject to interpretation and establishes provisions where appropriate

(b) Deferred tax

Deferred tax is provided using the liability method on temporary differences at the end of the reporting period between the tax bases of assets and liabilities and their carrying amounts for financial reporting purposes.

Deferred tax liabilities are recognised for all temporary differences, except:

- loss; and
- differences will not reverse in the foreseeable future.

Deferred tax assets are recognised for all deductible temporary differences, the carry forward of unused tax credits and unused tax losses, to the extent that it is probable that taxable profit will be available against which the deductible temporary differences, and the carry forward of unused tax credits and unused tax losses can be utilised except:

- profit nor taxable profit or loss; and

The carrying amount of deferred tax assets is reviewed at the end of each reporting period and reduced to the extent that it is no longer probable that sufficient taxable profit will be available to allow all or part of the deferred tax asset to be utilised. Unrecognised deferred tax assets are reassessed at the end of each reporting period and are recognised to the extent that it has become probable that future taxable profit will allow the deferred tax asset to be recovered.



NOTES TO THE FINANCIAL STATEMENTS

For the financial year ended 31 December 2020

Where the deferred tax liability arises from the initial recognition of goodwill or of an asset or liability in a transaction that is not a business combination and, at the time of the transaction, affects neither the accounting profit nor taxable profit or

In respect of taxable temporary differences associated with investments in subsidiaries, associates and interests in joint ventures, where the timing of the reversal of the temporary differences can be controlled and it is probable that the temporary

Where the deferred tax asset relating to the deductible temporary difference arises from the initial recognition of an asset or liability in a transaction that is not a business combination and, at the time of the transaction, affects neither the accounting

In respect of deductible temporary differences associated with investments in subsidiaries, associates and interests in joint ventures, deferred tax assets are recognised only to the extent that it is probable that the temporary differences will reverse in the foreseeable future and taxable profit will be available against which the temporary differences can be utilised.

For the financial year ended 31 December 2020

2. Summary of significant accounting policies (cont'd)

2.24 Taxes (cont'd)

(b) Deferred tax (cont'd)

Deferred tax assets and liabilities are measured at the tax rates that are expected to apply in the year when the asset is realised or the liability is settled, based on tax rates (and tax laws) that have been enacted or substantively enacted at the end of each reporting period.

Deferred tax relating to items recognised outside profit or loss is recognised outside profit or loss. Deferred tax items are recognised in correlation to the underlying transaction either in other comprehensive income or directly in equity and deferred tax arising from a business combination is adjusted against goodwill on acquisition.

Tax benefits acquired as part of a business combination, but not satisfying the criteria for separate recognition at that date, would be recognised subsequently if new information about facts and circumstances changed. The adjustment would either be treated as a reduction to goodwill (as long as it does not exceed goodwill) if it is incurred during the measurement period or in profit or loss.

Sales tax (c)

Revenues, expenses and assets are recognised net of the amount of sales tax except:

- Where the sales tax incurred on a purchase of assets or services is not recoverable from the taxation authority, in which case the sales tax is recognised as part of the cost of acquisition of the asset or as part of the expense item as applicable; and
- Receivables and payables that are stated with the amount of sales tax included.

The net amount of sales tax recoverable from, or payable to, the taxation authority is included as part of other receivables or other payables in the statement of financial position.

2.25 Share capital and share issuance expenses

Proceeds from issuance of ordinary shares are recognised as share capital in equity. Incremental costs directly attributable to the issuance of ordinary shares are deducted against share capital

Fair valuation of shares is based on the prevailing market price as at the date of issuance.

2.26 Perpetual securities

The perpetual securities do not have a maturity date and the Company is able to elect to defer any scheduled distribution perpetually subject to the terms and conditions of the securities issue. Accordingly, the Company is not considered to have a contractual obligation to make principal repayments or distributions in respect of its perpetual securities issue and the perpetual securities are presented within equity. Distributions are treated as dividends which will be directly debited from equity. Costs directly attributable to the issue of the perpetual securities are deducted against the proceeds from the issue.

On the election of the Company to redeem the perpetual securities, the perpetual securities will be reclassified as a financial liability. The financial liability is initially recognised at fair value and any difference between the carrying amount of the liability and the previously recognised equity instrument is recognised in equity.

No gain or loss is recognised in the profit or loss on the reclassification

2.27 Contingencies

A contingent liability is:

- a possible obligation that arises from past events and whose existence will be confirmed only by the occurrence or non-occurrence of one or more uncertain future events not wholly within the control of the Group; or
- a present obligation that arises from past events but is not recognised because: (b)
 - (i) it is not probable that an outflow of resources embodying economic benefits will be required to settle the obligation; or
 - the amount of the obligation cannot be measured with sufficient reliability. (ii)

A contingent asset is a possible asset that arises from past events and whose existence will be confirmed only by the occurrence or non-occurrence of one or more uncertain future events not wholly within the control of the Group.

Contingent liabilities and assets are not recognised on the statement of financial position of the Group, except for contingent liabilities assumed in a business combination that are present obligations and which the fair values can be reliably determined.

2. Summary of significant accounting policies (cont'd)

2.28 Segment reporting

For management purposes, the Group is organised into operating segments based on their business units. Management regularly reviews the segment results in order to allocate resources to the segments and to assess the segment performance. Additional disclosures on each of these segments are shown in Note 35, including the factors used to identify the reportable segments and the measurement basis of segment information.

2.29 Government grant

Government grants are recognised where there is reasonable assurance that the grant will be received and all attached conditions will be complied with. When the grant relates to an expense item, it is recognised as income on a systematic basis over the periods that the related costs, for which it is intended to compensate, are expensed. When the grant relates to an asset, it is recognised as income in equal amounts over the expected useful life of the related asset.

When the Group receives grants of non-monetary assets, the asset and the grant are recorded at nominal amounts and released to profit or loss over the expected useful life of the asset, based on the pattern of consumption of the benefits of the underlying asset by equal annual instalments

3. Significant accounting judgements and estimates

The preparation of the Group's consolidated financial statements requires management to make judgements, estimates and assumptions that affect the reported amounts of revenues, expenses, assets and liabilities, and the disclosure of contingent liabilities at the end of each reporting period. Uncertainty about these assumptions and estimates could result in outcomes that require a material adjustment to the carrying amount of the asset or liability affected in the future periods.

3.1 Judgements made in applying accounting policies

In the process of applying the Group's accounting policies, management has made the following judgements, apart from those involving estimations, which have the most significant effect on the amounts recognised in the consolidated financial statements:

(a) Classification of rubber trees as bearer plants or non-bearer plants

The Group has rubber plantations in Malaysia and Cameroon.

The classification of rubber trees as bearer plant or non-bearer plant depends on the business plan for respective rubber plantations, pertinent facts and circumstances surrounding the trees, plantation and relevant market or industry considerations. Rubber trees are not considered bearer plant when there is commercially viable plan to sell the rubber tree as lumber to an established market.

The Group has assessed that there is an established commercial market for end-of-life rubber trees in Malaysia and Cameroon, and it is the Group's business plan to convert the rubber trees into products other than incidental scrap at the end of the rubber production life.

The reclassification of Cameroon rubber plantations from bearer plant in the financial year ended 31 December 2019 is due to the improvement in accessibility spurred by new transportation infrastructure near the Group's Cameroonian plantations, which has rendered selling harvested rubber trees to key markets to be commercially viable. The change in circumstances led to the Group's plan to establish relevant arrangements to convert the harvested rubber trees into commercially valuable by-products. As such, the classification has changed accordingly in December 2019. Fair value gain on biological assets of US\$53,250,000 has been recognised on the date of the reclassification of Cameroon's rubber plantation from bearer plant to non-bearer plant. Subsequent changes in fair value less estimated costs to sell of plantations at each reporting date are included in profit or loss for the period in which they arise.

Further details are disclosed in Note 2.12.

(b) Impairment of goodwill and process know-how

Judgement has been made by the Group to identify the cash-generating units and assess the future market and economic assumptions, such as forecasted rubber price, forecasted sales volume, growth rate and pre-tax discount rates. The Group has estimated the recoverable amounts of cash-generating units to which goodwill and process know-how has been allocated to, based on value-in-use approach. Estimates used in deriving the value-in-use, are disclosed in Note 3.2(a).



NOTES TO THE FINANCIAL STATEMENTS

For the financial year ended 31 December 2020

3. Significant accounting judgements and estimates (cont'd)

3.2 Key sources of estimation uncertainty

The key assumptions concerning the future and other key sources of estimation uncertainty at the end of the reporting period are discussed below. The Group based its assumptions and estimates on parameters available when the financial statements were prepared. Existing circumstances and assumptions about future developments, however, may change due to market changes or circumstances arising beyond the control of the Group. Such changes are reflected in the assumptions when they occur.

(a) Impairment of goodwill and process know-how

Determining whether goodwill and process know-how is impaired requires an estimation of the value in use of the cash-generatingunit to which the goodwill and process know-how have been allocated.

The value in use calculation requires the Group to estimate the future cash flows that is expected to arise, the growth rate used for extrapolation purposes and a suitable discount rate in order to calculate present value. The key assumptions applied in the determination of the value in use including a sensitivity analysis are disclosed and further explained in Note 11 to the financial statements. The Group's carrying amount of goodwill and process know-how at 31 December 2020 is US\$296,379,000 (2019: US\$296,379,000).

(b) Measurement of biological assets

The fair value of biological assets is estimated using the discounted cash flow model ("DCF") by independent professional valuers. This requires an estimate of the expected future cash flows from the biological assets to be made and a suitable discount rate to be chosen, in order to calculate the present value of future cash flows. The valuation of these biological assets is particularly sensitive to discount rates as disclosed in Note 36(d)(i).

4. Revenue

	G	roup
	2020 US\$'000	2019 US\$'000
Sale of goods	1,708,786	1,907,747

Sales is recognised at point in time. Please refer to Note 35 for disaggregation of revenue.

5. Other income

	Gi	roup
	2020 US\$'000	2019 US\$'000
Fair value gain on investment properties (Note 13)	793	80
Fair value gain on biological assets (Note 16)	3,454	52,698
Reversal of impairment of doubtful debt	-	7,171
Government grants	1,510	-
Others	1,168	2,299
	6,925	62,248

6. (a) Finance income

	Gi	Group	
	2020 U\$\$'000	2019 US\$'000	
Interest income:			
 Loans and receivables 	4,898	4,862	
– Deposits	931	1,207	
	5,829	6,069	

6. (b) Finance costs

Interest expense on:

– Term loans

Working capital loansLease liabilities (Note 31)

Less: interest expense capitalised in: – Plantation and biological assets (Note 16)

Total finance costs

7. Income tax expense

Consolidated income statement

Current tax Current tax expense Over provision in prior years

Deferred tax

Tax credit relating to the origination and reversal of temporary differences (Note 15)

Income tax expense recognised in loss

Relationship between tax expense and accounting loss

Reconciliation between tax expense and the product of accounting loss multiplied by the applicable corporate tax rate for the years ended 31 December 2020 and 31 December 2019 are as follows:

	Gr	oup
	2020 US\$'000	2019 US\$'000
(Loss)/Profit before tax	(56,417)	3,311
Tax at the domestic income tax rate of 17% (2019: 17%)	9,591	(563
Effect of non-deductible expenses	(11,620)	(8,905
Effect of non-taxable income	5,113	2,204
Effect of tax exempt income	584	40
Interest income deducted at source	583	139
Effect of different tax rates of subsidiaries operating in other jurisdictions	6,658	(3,182
Deferred tax asset not recognised	(8,758)	(3,77
Utilisation of previously unrecognised deferred tax asset	1,064	1,976
Recognition of deferred tax assets not recognised in prior years	342	-
Effect of tax incentive at lower rate	(3,671)	5,65
Share of result of an associate	22	(50
Over provision in prior years	255	173
Tax on revenue	(720)	(90)
Change of tax rates of subsidiaries operating in other jurisdictions	(491)	
Reversal of deferred tax assets previously recognised	(4,159)	
Reversal of temporary difference relating to deferred tax liabilities	847	
Others	164	15
Income tax expense recognised in loss	(4,196)	(7,04

Two of the subsidiaries within the Group, Hevea Global Pte Ltd ("HG") and New Continent Enterprises (Private) Limited ("NCE") were granted the Global Trader Programme ("GTP") Incentive subject to the fulfilment of certain conditions. The GTP award was granted to HG from 1 July 2016 to 31 December 2020. HG's GTP was renewed from 1 January 2021 for a period of 5 years and NCE's GTP was renewed from 1 January 2019 for a period of 5 years. The qualifying income of HG and NCE shall be taxed at the concessionary tax rate of 10%.

NOTES TO THE FINANCIAL STATEMENTS

	Group
2020	2019
US\$'000	US\$'000
18,372	21,974
22,306	29,458
590	479
41,268	51,911
(10,040)	(11,085)
31,228	40,826

		Group	
	2020	•	2019
	US\$'000		US\$'000
	(3,339)		(4,387)
	255		173
	(1,112)		(2,827)
	(4,196)		(7,041)
-			

For the financial year ended 31 December 2020

8. (Loss)/Profit before tax

		roup
	2020	2019
(Loss)/Profit before tax has been arrived at after charging/(crediting):	U\$\$'000	US\$'000
(LOSS)/From before tax has been arrived at after charging/(crediting).		
Non-recurring expenses:		
 Professional fees relating to issuance of perpetual securities 	827	-
 Restructuring and retrenchment expenses 	7,836	3,496
	8,663	3,496
- Impairment of property, plant and equipment		257
 Allowance for advances to suppliers 	1.704	2,500
- Allowance for other tax receivables	4,053	2,500
– Inventories written down	4,035	1,546
	5,757	4,303
Depreciation of property, plant and equipment and plantation related properties included in:		
- Cost of sales	21,894	23,027
– Selling expenses	38	144
– Administrative expenses	6,865	6,196
	28,797	29,367
Foreign exchange gain included in:		
 Cost of sales 	(8,934)	(6,615
 Administrative expenses 	(7,328)	(4,361)
	(16,262)	(10,976)
Amortisation:		
– Intangible assets (Note 11)	909	839
 Right-of-use assets (Note 12b) 	3,066	2,798
	3,975	3,637
Professional fees	6,190	6,158
Audit fees:		
 Paid/payable to auditors of the Company 	1,280	1,357
 Paid/payable to other auditors Non-audit fees: 	97	42
 Paid/payable to auditors of the Company 	16	50
Gain on disposal of property, plant and equipment and investment prope	rties (43)	(265)
Lease expenses on short-term leases and low-value assets	1,029	1,411
Write off of property, plant and equipment	95	591
(Reversal)/Impairment of property, plant and equipment (Note 12)	(113)	257
· · · · · · · · · · · · · · · · · · ·		
Impairment losses on financial assets	644	324

Included unrealised fair value (loss)/gain on open forward commodity contracts and adjustment on inventories for loss of US\$13,992,000 (1) (2019: gain of US\$7,880,000).

(b) Employee benefits expenses (including directors' remuneration):

 Defined benefit plans 	4,304	7,016
 Defined contribution plans 	2,636	2,841
 Staff welfare 	2,145	3,065
- Staff salaries	91,494	94,646
	100,579	107,568
Included in:		
 Cost of sales 	58,072	60,845
– Selling expenses	4,689	7,275
 Administrative expenses 	37,818	39,448
	100,579	107,568

9. Earnings before interest, tax, depreciation and amortisation ("EBITDA")

(Loss)/Profit before tax
Adjustments for:
Depreciation expense (Note 8)
Finance costs (Note 6(b))
Loss on disposal of investment properties and property, plant and
equipment and write off of property, plant and equipment, net
Interest income (Note 6(a))
Amortisation of intangible assets (Note 8)
Amortisation of right-of-use assets (Note 8)
Share of (profit)/loss of an associate
EBITDA
Add: Non-recurring expenses (Note 8)
Less: Fair value gain on investment properties (Note 5)
Adjusted EBITDA

10. Loss per share ("LPS")

Loss for the year attributable to owners of the Company Dividend on perpetual securities Adjusted loss for the year attributable to owners of the Company

Weighted average number of ordinary shares used to compute earnings Loss per share (US Cents)

* This amount represents dividend reserved for distribution to perpetual securities holders from the issuance date of the perpetual securities until 31 December 2020.

	Group
2020	2019
US\$'000	US\$'000
(56,417)	3,311
28,797	29,367
31,228	40,826
52	326
(5,829)	(6,069)
909	839
3,066	2,798
(253)	252
1,553	71,650
8,663	3,496
(793)	(80)
9,423	75,066

	Gro	oup	
	Basic and diluted		
	2020	2019	
	US\$'000	US\$'000	
	(53,776)	(1,633)	
	(895)*	(3,375)	
_	(54,671)	(5,008)	
	Number of ordinary shares '000 Basic and diluted		
as per share	1 595 012	1 595 012	

s per share	1,595,012	1,595,012
	(3.43)	(0.31)

For the financial year ended 31 December 2020

11. Intangible assets

	_		Customer			
Cueun	Process know-how	Goodwill	related intangibles	Trademark	Computer software	Total
Group	USS'000	US\$'000	US\$'000	USS'000	US\$'000	US\$'000
Cost:	033 000	033 000	033 000	033,000	033 000	033 000
At 1 January 2019	10,000	287,399	2,800	33	1.247	301,479
Additions			_,	_	509	509
Finalisation of purchase price						
allocation review (Note 14(a)(i))	-	(1,020)	-	-	-	(1,020)
Transfer from property, plant and						
equipment (Note 12)	-	-	-	-	2,531	2,531
Exchange difference		-	-	1	-	1
At 31 December 2019 and						
1 January 2020	10,000	286,379	2,800	34	4,287	303,500
Additions	-	-	-	-	330	330
Transfer from property, plant and						
equipment (Note 12)	-	-	-	-	85	85
Exchange difference		-	-	2	(8)	(6)
At 31 December 2020	10,000	286,379	2,800	36	4,694	303,909
Accumulated amortisation:						
At 1 January 2019	-	-	473	20	83	576
Transfer from property, plant and						
equipment (Note 12)	-	-	-	-	1,144	1,144
Amortisation for the year (Note 8)	-	-	280	9	550	839
As at 31 December 2019 and						
1 January 2020	-	-	753	29	1,777	2,559
Amortisation for the year (Note 8)	-	-	280	5	624	909
Exchange difference	-	-	-	2	-	2
At 31 December 2020	_	_	1,033	36	2,401	3,470
Net carrying amount:						
At 31 December 2019	10,000	286,379	2,047	5	2,510	300,941
At 31 December 2020	10,000	286,379	1,767	_	2,293	300,439

.

The amortisation of customer related intangibles, trademark and computer software is included in administrative expenses in the consolidated income statement.

Company	Computer software US\$'000
Cost:	
At 1 January 2019, 31 December 2019 and 31 December 2020	1,247
Accumulated amortisation:	
At 1 January 2019	83
Amortisation for the year	250
At 31 December 2019 and 1 January 2020	333
Amortisation for the year	249
At 31 December 2020	582
Net carrying amount:	
At 31 December 2019	914
At 31 December 2020	665

Process know-how

Process know-how relates to the production of a certain grade of rubber and has been allocated to the HRC Group. As explained in Note 2.11(b)(i), the intangible asset has been assessed as having indefinite life so long as there is a demand for such rubber. The Group expects continuance for such demand.

11. Intangible assets (cont'd)

Goodwill

Goodwill acquired through business combinations have been allocated to following cash-generating units ("CGU"), for impairment testing:

A CGU within HRC (known as HRC Group) A CGU within HRC (known as SINRIO Group) A CGU within Corrie MacColl Group

Customer related intangibles

Customer related intangibles relates to non-contractual customer relationships acquired through business combination. The intangible asset has a remaining amortisation period of 4 to 7 years (2019: 5 to 8 years).

Computer software

Computer software has a remaining amortisation period of 3 to 5 years (2019: 4 to 6 years).

Trademark

Trademark has been fully amortised during the year (2019: remaining useful life of 1 year).

Impairment testing of goodwill and process know-how with indefinite life

The above goodwill and process know-how was tested for impairment as at 31 December 2020. No impairment loss was recognised as at 31 December 2020 as the recoverable amounts of the respective CGU to which goodwill and process know-how have been allocated to were in excess of their respective carrying values. The recoverable amount of the CGUs have been determined based on value in use calculations using five years cash flow projections from financial budgets approved by management and assumed a terminal growth rate thereafter.

Key assumptions used in the value in use calculations

Cash generating units/intangible assets

HRC Group: Goodwill

- Process know-how

SINRIO Group: - Goodwill

Corrie MacColl Group: – Goodwill Total

Cash generating units/intangible assets

HRC Group: – Goodwill - Process know-how

SINRIO Group: – Goodwill

Corrie MacColl Group: Goodwill Total



NOTES TO THE FINANCIAL STATEMENTS

Group 2020 US\$'000
252,110 4,491 29,778
286,379

Carrying amount as at 31 December 2020 US\$'000	Discount rate (pre-tax)	Growth rate
252,110 10,000	10% 10%	3% 3%
4,491	10%	4%
29,778	10%	3%
296,379		
Carrying amount as at 31 December 2019 US\$'000	Discount rate (pre-tax)	Growth rate
amount as at 31 December 2019 US\$'000 252,110	(pre-tax)	3%
amount as at 31 December 2019 US\$'000	(pre-tax)	
amount as at 31 December 2019 US\$'000 252,110 10,000	(pre-tax) 10% 10%	3% 3%
amount as at 31 December 2019 US\$'000 252,110 10,000 4,491	(pre-tax) 10% 10%	3% 3% 4%



For the financial year ended 31 December 2020

11. Intangible assets (cont'd)

The calculations of value in use for the CGUs are most sensitive to the following assumptions:

Growth rates - The forecasted growth rates are based on published industry research and do not exceed the long term average growth rate for the industries relevant to the CGUs.

Pre-tax discount rates - Discount rates represent the current market assessment of the risks specific to each CGU, regarding the time value of money and individual risks of the underlying assets which have not been incorporated in the cash flow estimates.

Rubber price - The forecasted rubber price is based on estimated rubber price published by an external industry report.

Gross profit per metric tonne - forecasted gross profit is based on estimated gross profit per metric tonne for the future years.

Sensitivity to changes in assumptions

Changes to the above assumptions used by management to determine the recoverable value can have significant impact on the results of the assessment. Management believes that no reasonably possible change in any of the above key assumptions would cause the carrying amount of the unit to materially exceed its recoverable amount.

12. Property, plant and equipment

	G	iroup	Co	mpany
	2020	2019	2020	2019
	US\$'000	US\$'000	US\$'000	US\$'000
Property, plant and equipment (Note 12(a))	292,573	298,519	390	520
Right-of-use assets (Note 12(b))	11,690	13,133	1,713	2,800
	304,263	311,652	2,103	3,320

-------------Freehold land US\$'000 8,981 _____(353) 1,701 0,699 82 Leasehold land US\$'000 095 256 69 (1,358) (133) (219) 158 1,693 7,580 599 (205) 3,226) Vehicles US\$'000 6,800 639 333 (1,036) (3,262) 7,895 3,242 2,451 (686) (5,425) Plant and nachinery US\$'000 89,679 4,048 (2,902) 2,159 146,875 1,504 (135) (34) easehold vildings US\$'000 147,456 331 - - - (2,531) - - (541) 89 2,568 393 (58) -(171) Computers and software US\$'000 .013 709 -2,633 97 1,056 856 (251) (328) (62) (98) Office uipment US\$'000 17,149 1,337 Leasehold provements renovation US\$'000 2,577 650 n n 16) (Note ies alle sets asse ion ble 14(a)(2019 Exchange differe Exchange differe Additions Disposals Write offs Transfer to plant (Note 16) on of p (Note : b ⊵ r to r r to i er to sifice ew (l sals offs Group Cost: ę

133 Halcyon Agri | Corporate Report 2020 Book 2: Corporate Governance and Financial Reports

363,157 30,345 30,345 (2,762) (3,540) (3,540) (2,531) (2,531) (2,9) (2,9) (2,9) (1,265) (1,265) (9,058) (1,733)

(13) (85)

-(7,300) 137 31,521 10,074

õ

1 1 (1,733)

I I -

(78)

and 1 January 2020

2019

ž

ed

Total JS\$'000

construction US\$'000

16,407 22,375

Assets under

equipment (cont'd)

Property, plant and

equip

plant and

Property, |

12(a) 12.

NOTES TO THE FINANCIAL STATEMENTS

Transfer to intangible assets (Note 11)	I	I	I	I	I	I	I	I	(85)	(85)
Transfer to deferred charges	I	I	I	I	I	I	I	I	(20)	(20)
Reclassifications	1,848	184	(68)	3,377	7,484	13	I	I	(12,838)	I
Exchange difference	130	1,677	178	6,519	4,369	1,781	1,023	(386)	1,801	17,092
At 31 December 2020	5,587	23,194	3,013	158,197	109,092	6,542	71,804	9,927	28,660	416,016

For the financial year ended 31 December 2020

Group	improvements and renovation US\$'000	Office equipment US\$'000	Computers and software US\$'000	Leasehold buildings US\$'000	Plant and machinery US\$'000	Vehicles US\$'000	Leasehold land US\$'000	Freehold land US\$'000	Assets under construction US\$'000	Total US\$'000
Accumulated depreciation and impairment:										
At 1 January 2019	1,651	4,854	2,312	23,543	27,410	386	8,029	I	I	68,185
Disposals	I	(54)	(139)	(100)	(864)	(1,347)	I	I	I	(2,504)
Depreciation for the year (Note 8)	966	1,697	586	8,182	11,821	1,497	2,072	I	I	26,851
Impairment	I	I	I	I	257	I	I	I	ı	257
Write offs	I	(64)	I	(34)	(2,772)	(49)	I	I	I	(2,949)
Transfer to plantation related properties (Note 16)	ı	346	I	516	746	295	I	I	ı	1,903
Transfer to intangible assets (Note 11)	ı	I	(1,144)	I	I	I	I	I	ı	(1,144)
Reclassifications	I	1,271	(412)	(2,780)	2,171	(250)	I	I	ı	I
Exchange difference	56	206	80	743	2,533	1,887	302	I	I	5,807
At 31 December 2019 and 1 January 2020	2,703	8,226	1,283	30,070	41,302	2,419	10,403	I	I	96,406
Disposals	ı	(213)	(33)	I	(305)	(142)	I	I	I	(693)
Depreciation for the year (Note 8)	1,003	1,893	526	8,210	10,983	1,366	2,037	I	I	26,018
Reversal of impairment	I	I	I	I	(113)	I	I	I	I	(113)
Write offs	I	(323)	I	(30)	(5,389)	(3,221)	I	I	I	(8,963)
Transfer to plantation related properties										
(Note 16)	I	277	I	452	658	354	I	I	I	1,741
Exchange difference	203	823	153	2,358	3,594	1,865	51	I	I	9,047
At 31 December 2020	3,909	10,683	1,929	41,060	50,730	2,641	12,491	I	Ι	123,443
Net carrying amount: At 31 December 2019	711	12,830	1,285	116,805	59,597	5,161	60,296	10,313	31,521	298,519
At 31 December 2020	1,678	12,511	1,084	117,137	58,362	3,901	59,313	9,927	28,660	292,573

Halcyon Agri | Corporate Report 2020

Property, plant and equipment (cont'd)

equipment (cont'd)

plant and e

operty,

Å 12(a) 12. 135

Book 2: Corporate Governance and Financial Reports

12. Property, plant and equipment (cont'd)

12(a) Property, plant and equipment (cont'd)

Company

Cost:

At 1 January 2019 Additions Disposal
At 31 December 2019 and 1 January 2020 Additions Disposal
At 31 December 2020
Accumulated depreciation: At 1 January 2019 Depreciation for the year Disposal
At 31 December 2019 and 1 January 2020 Depreciation for the year Disposal
At 31 December 2020
Net carrying amount: At 31 December 2019
At 31 December 2020

Assets pledged as security

In addition to assets held under lease obligation, the Group has pledged certain property, plant and equipment with a carrying amount of US\$47,067,000 (2019: US\$62,544,000) to secure the Group's and the Company's loans and borrowings (Note 26).

12(b) Right-of-use assets

The Group has lease contracts for land, office, vehicles and other equipment used in its operations with predominantly fixed payments over the lease terms. Some of these leases have terms of renewal but no purchase options or escalation clauses.

Leases of land and office generally have lease terms between 1 and 91 years, machinery and other equipment generally have lease terms between 1 and 5 years. Generally, the Group is restricted from assigning and subleasing the leased assets.

The Group also has certain leases of office and other equipment with lease terms of 12 months or less and leases of other equipment with low value. The Group applies the 'short-term lease' and 'lease of low-value assets' recognition exemption for these leases. The election of short-term lease and low-value-lease exemption is made on lease-by-lease basis.

Set out below are the carrying amount of right-of-use assets recognised and the movements during the period:

Group

At 1 January 2019 Transfer from property, plant and equipment (Note 12(a)) Adoption of SFRS(I) 16 At 1 January 2019 (revised) Additions Depreciation for the year Exchange difference At 31 December 2019 and 1 January 2020 Additions Depreciation for the year Exchange difference At 31 December 2020 Net carrying amount: At 31 December 2019

At 31 December 2020

NOTES TO THE FINANCIAL STATEMENTS

Renovation US\$'000	Computers US\$'000	Office equipment US\$'000	Total US\$'000
214 79 –	178 389 (40)	4 9 -	396 477 (40)
293 	527 7 (6)	13 	833 7 (6)
293	528	13	834
98 40	126 81 (38)	4 2 -	228 123 (38)
138 41	169 92 (6)	6 4 -	313 137 (6)
179	255	10	444
155 114	358 273	7 3	520 390

Office equipment and	
motor vehicles	Total
US\$'000	US\$'000
-	-
218	218
425	11,491
643	11,709
90	4,236
(145)	(2,798)
	(14)
586	13,133
233	1,517
(235)	(3,066)
(30)	106
554	11,690
586	13,133
554	11,690
	equipment and motor vehicles US\$'000 - 218 425 643 90 (145) (2) 586 233 (235) (30) 554 586

For the financial year ended 31 December 2020

12. Property, plant and equipment (cont'd)

12(b) Right-of-use assets (cont'd)

Company	Land and office US\$'000	Office equipment and motor vehicles US\$'000	Total US\$'000
At 1 January 2019 Adoption of SFRS(I) 16	2.400	190	_ 2,590
At 1 January 2019 (revised) Additions Depreciation for the year Exchange difference	2,400 1,021 (822) 46	190 190 - (38) 3	2,590 1,021 (860) 49
At 31 December 2019 and 1 January 2020 Depreciation for the year Exchange difference	2,645 (969) (77)	155 (36) (5)	2,800 (1,005) (82)
At 31 December 2020	1,599	114	1,713
Net carrying amount: At 31 December 2019	2,645	155	2,800
At 31 December 2020	1,599	114	1,713

Motor vehicles with carrying amount of US\$118,000 (2019: US\$198,000) is secured over the lease liabilities of US\$98,000 (2019: US\$145,000) as at 31 December 2020.

The carrying amounts of lease liabilities are disclosed in Note 31.

13. Investment properties

		Group
	2020	2019
	US\$'000	US\$'000
Statement of financial position:		
At 1 January	44,718	46,799
Fair value gain recognised in profit or loss (Note 5)	793	80
Reclassification to assets of disposal group classified as held-for-sale (Note 23)	(1,680)	(4,820)
Exchange difference	(247)	2,659
At 31 December	43,584	44,718
Income statement:		
Rental income from investment properties:		
– Minimum lease payments	19	17
Direct operating expenses (including repairs and maintenance) arising from:		
 Rental generating properties 	10	9

The Group has no restrictions on the realisability of its investment properties and no contractual obligations to purchase, construct or develop investment property or for repairs, maintenance or enhancements.

Valuation of investment properties

Investment properties are stated at fair value, which has been determined based on valuations performed as at 31 December 2020 and 31 December 2019. The valuations were performed by independent valuers with recognised and relevant professional qualification and with recent experience in the location and category of the properties being valued. Details of valuation techniques and inputs used are disclosed in Note 36.

13. Investment properties (cont'd)

The investment properties held by the Group as at 31 December 2020 are as follows:

Description and Location

Residential houses in Palembang, Indonesia Land in Palembang, Indonesia Offices in Palembang, Indonesia
Shophouses in Medan, Indonesia
Shophouse in Jakarta, Indonesia
Residential house in Banjarmasin, Indonesia
Shophouse in Jambi, Indonesia
Land in Pontianak, Indonesia
Shophouse in Rantau, Indonesia
Land in Riau, Indonesia
Shophouse in Riau, Indonesia
Shophouses in Pontianak, Indonesia
Land in Songkhla, Thailand
Land in Pattani, Thailand
Residential houses and offices in Pattani, Thailand
Land in Chantaburi, Thailand
Factory buildings in Chantaburi, Thailand
Land in Nakornsri, Thailand
Factory buildings in Nakornsri, Thailand
Land in Krabi, Thailand
Land in Trang, Thailand
Land in Yala, Thailand
Land in Narathiwas, Thailand
Residential houses and offices in Narathiwas, Thailand

14. Investment in subsidiaries and associates

14(a) Investment in subsidiaries

Unquoted ordinary shares, at cost Amount due from subsidiaries

Amount due from subsidiaries are determined to be non-interest bearing, unsecured and have no repayment terms. Accordingly, amount due from subsidiary are treated as capital contribution and this amount is classified as investment in subsidiaries.

Details of the subsidiaries are as follows:

Name	Country of incorporation	Principal activities	Proporti of Group o ownership 2020	effective
Held by the Company Halcyon Rubber Company Pte. Ltd. ⁽¹⁾	Singapore	Investment holding	100.00	100.00
Corrie MacColl Pte. Ltd. (1)	Singapore	Investment holding	100.00	100.00
Sinochem International Natural Rubber Investment (Overseas) Pte. Ltd. ⁽¹⁾	Singapore	Natural rubber trading and investment holding	100.00	100.00
HAC Capital Pte. Ltd. (1)	Singapore	Investment holding	100.00	100.00
Corrie MacColl Limited (3)	United Kingdom	Investment holding	100.00	100.00
HeveaConnect Pte. Ltd. (1)	Singapore	Natural rubber supply chain and trading platform	71.09	71.09

NOTES TO THE FINANCIAL STATEMENTS

Existing Use	Tenure	Unexpired lease term
Residential	Leasehold	14 – 23 years
Vacant land	Leasehold	11 – 19 years
Offices	Leasehold	1 – 19 years
Shophouse	Leasehold	1 year
Shophouse	Leasehold	2 years
Residential	Leasehold	9 years
Shophouse	Leasehold	18 years
Vacant land	Leasehold	16 – 17 years
Shophouse	Leasehold	11 years
Vacant land	Leasehold	2 years
Shophouse	Leasehold	14 years
Shophouse	Leasehold	2 – 6 years
Vacant land	Freehold	-
Vacant land	Freehold	-
House and office	Freehold	-
Vacant land	Freehold	-
Vacant factory	Freehold	-
Vacant land	Freehold	-
Vacant factory	Freehold	-
Vacant land	Freehold	-
House and office	Freehold	-

	Company
202 US\$'00	
685,67	1 680,010
276,53	7 5,661
962,20	8 685,671

For the financial year ended 31 December 2020

14. Investment in subsidiaries and associates (cont'd)

14(a) Investment in subsidiaries (cont'd)

Name	Country of incorporation	Principal activities	of Group	tion (%) effective p interest
Subsidiaries of Halcyon Rubber Company Pte. Ltd.			2020	2019
Anson Company (Private) Limited ⁽¹⁾	Singapore	Investment holding	100.00	100.00
Hevea Global Pte. Ltd. ⁽¹⁾	Singapore	Natural rubber trading	100.00	100.00
Subsidiaries of Anson Company (Private) Limited				
Halcyon Agri Indonesia Pte. Ltd.	Singapore	Investment holding	100.00	100.00
PT. Hok Tong ⁽²⁾	Indonesia	Natural rubber processing	99.99	99.99
PT. Remco Rubber Indonesia (formerly known as PT. Remco) ⁽²⁾	Indonesia	Natural rubber processing	75.00	75.00
Subsidiaries of Halcyon Agri Indonesia Pte. Ltd.				
PT. Hevea MK ⁽²⁾	Indonesia	Natural rubber processing	100.00	100.00
PT. Hevea GE ⁽²⁾	Indonesia	Natural rubber processing	100.00	100.00
Subsidiaries of PT. Hok Tong				
PT. Bumi Jaya ⁽²⁾	Indonesia	Natural rubber processing	100.00	100.00
PT. Sunan Rubber (2)	Indonesia	Natural rubber processing	100.00	100.00
PT. Rubber Hock Lie (2)	Indonesia	Natural rubber processing	99.91	99.91
PT. GMG Sentosa (2)	Indonesia	Natural rubber processing	100.00	100.00
PT. Pulau Bintan Djaya (2)	Indonesia	Natural rubber processing	100.00	80.00
PT. Sumber Alam (2)	Indonesia	Natural rubber processing	100.00	100.00
PT. Sumber Djantin ⁽²⁾	Indonesia	Natural rubber processing	100.00	100.00
Subsidiaries of Corrie MacColl Pte. Ltd.				
G.P. Sentosa Enterprises Co., Ltd. (2)	Thailand	Investment holding	100.00	100.00
Teck Bee Hang Co., Ltd. (2)	Thailand	Natural rubber processing	55.00	55.00
lvoirienne de Traitement du Caoutchouc S.A. (2)	Ivory Coast	Dormant	60.00	60.00
GMG Investment Congo SARL (4)	Democratic Republic of Congo	In liquidation	100.00	100.00
JFL Agro Sdn. Bhd. (2)	Malaysia	In the process of strike off	100.00	100.00
Centrotrade Minerals and Metals, Inc $^{\scriptscriptstyle{(3)}}$	United States	Dormant	100.00	100.00
Subsidiaries of Teck Bee Hang Co., Ltd.				
Techem Industries Co., Ltd. (3)	Thailand	Manufacture & distribution of plastic products	54.10	54.10
Teck-Fu Joint Venture Co., Ltd. (3)	Thailand	Natural rubber processing	47.30	47.30

14. Investment in subsidiaries and associates (cont'd)

14(a) Investment in subsidiaries (cont'd)

14(u) I				Duranti	(9/)
M	Name	Country of incorporation	Principal activities	Proporti of Group e ownership 2020	effective
5	Subsidiary of JFL Agro Sdn. Bhd.			2020	2019
ŀ	lalcyon Rubber Estates Sdn. Bhd. (2)	Malaysia	Struck off during the year	-	100.00
5	Subsidiaries of Sinochem International Natural Rub	ber Investment (Ov	erseas) Pte. Ltd.		
١	New Continent Enterprises (Private) Limited ${}^{\scriptscriptstyle (1)}$	Singapore	Natural rubber trading and distribution	100.00	100.00
S	SINRIO Malaysia Pte. Ltd. ⁽¹⁾	Singapore	Investment holding	100.00	100.00
ŀ	lainan Sinochem Rubber Co., Ltd. (2)	People's Republic of China	Natural rubber processing	99.71	99.71
S	DCI Singapore Pte. Ltd. (1)	Singapore	Investment holding	100.00	100.00
S	SINRIO Thailand Pte. Ltd. (1)	Singapore	Investment holding	100.00	100.00
5	Subsidiary of New Continent Enterprises (Private) L	imited			
ŀ	Halcyon Agri Natural Rubber (Shanghai) Limited (2)	People's Republic of China	Natural rubber trading and distribution	100.00	100.00
5	Subsidiary of SINRIO Malaysia Pte. Ltd.				
S	SINRIO (Malaysia) Sdn. Bhd. (2)	Malaysia	Investment holding	100.00	100.00
5	Subsidiaries of SINRIO (Malaysia) Sdn. Bhd.				
F	Hevea KB Sdn. Bhd. (2)	Malaysia	Natural rubber processing	100.00	100.00
E	uroma Rubber Industries Sendirian Berhad (2)	Malaysia	Natural rubber processing	100.00	100.00
5	Subsidiaries of Hainan Sinochem Rubber Co., Ltd.				
Х	(ishuangbanna Sinochem Rubber Co., Ltd. (2)	People's Republic of China	Natural rubber processing	96.67	96.67
E	Baisha Sinochem Rubber Co., Ltd. (2)	People's Republic of China	Natural rubber procurement	100.00	100.00
ŀ	Hainan Baoting Sinochem Rubber Co., Ltd. $^{\scriptscriptstyle (2)}$	People's Republic of China	Natural rubber processing	100.00	100.00
S	Shanghai Hancheng Trading Co., Ltd. (2)	People's Republic of China	Dormant	100.00	100.00
5	Subsidiaries of SDCI Singapore Pte. Ltd.				
S	ociété de Développement du Caoutchouc Ivoirien S.A. ⁽²⁾	Ivory Coast	Natural rubber processing	100.00	100.00
Т	Fropical Rubber Côte d'Ivoire S.A. (2)	Ivory Coast	Natural rubber plantation	70.00	70.00
5	Subsidiaries of Corrie MacColl Limited				
C	Corrie MacColl International Pte. Ltd. ⁽¹⁾	Singapore	Investment holding	100.00	100.00
C	Corrie MacColl Plantations Pte. Ltd. (1)	Singapore	Investment holding	100.00	100.00



NOTES TO THE FINANCIAL STATEMENTS

For the financial year ended 31 December 2020

14. Investment in subsidiaries and associates (cont'd)

14(a) Investment in subsidiaries (cont'd)

Name	Country of incorporation	Principal activities	Proporti of Group e ownership 2020	effective
Subsidiaries of Corrie MacColl International Pte.	Ltd.			
Corrie MacColl Deutschland GmbH (formerly known as Centrotrade Deutschland GmbH) ⁽³⁾	Germany	Natural rubber trading and distribution	100.00	100.00
Corrie MacColl Malaysia Sdn. Bhd. (formerly known as Centrotrade Commodities Malaysia Sdn. Bhd.) ⁽²⁾	Malaysia	Natural rubber trading and distribution	100.00	100.00
Corrie MacColl Europe B.V. (formerly known as Wurfbain Polymer B.V.) ⁽²⁾	The Netherlands	Investment holding, trading and distribution of natural rubber and latex	100.00	100.00
Kelvin Terminals B.V. (4)	The Netherlands	Storage and trading of natural rubber, latex and synthetic rubber	100.00	100.00
Corrie MacColl (Thailand) Co., Ltd. (formerly known as Centrotrade (Thailand) Co., Ltd.) ⁽³⁾	Thailand	Investment holding	49.00	49.00
Shanghai CMI Rubber Co., Ltd. (3)	People's Republic of China	Trading and distribution of natural rubber and rubber related products	100.00	100.00
Subsidiaries of Corrie MacColl Europe B.V. (forme	erly known as Wurfbai	in Polymer B.V.)		
Corrie MacColl Rubber Ltd (3)	United Kingdom	Other business support service activities	100.00	100.00
Corrie MacColl Holdings, Inc. (formerly known as Corrie MacColl North America, Inc.) ⁽²⁾	United States	Investment holding	100.00	100.00
Corrie MacColl İthalat ve İhracat Anonim Şirketi (formerly known as Wurfbain Polymer İthalat ve İhracat Anonim Şirketi) (4)	Republic of Turkey	Trading and distribution of natural rubber	100.00	100.00
Subsidiaries of Corrie MacColl Holdings, Inc. (for	merly known as Corrie	e MacColl North America, Inc.)		
Corrie MacColl North America, Inc. (formerly known as Alan L Grant Polymer, Inc.) ^{(2) (5)}	United States	Trading and distribution of natural rubber, latex and synthetic rubber	100.00	100.00
Momentum Technologies Laboratories, Inc. (2)	United States	Provides laboratory services specialising in thermoplastic elastomers, resins, latex, polymers, and additives	100.00	100.00
Centrotrade Rubber, Inc. ^{(2) (5)}	United States	Trading and distribution of natural rubber, latex and synthetic rubber	-	100.00
Subsidiary of Corrie MacColl (Thailand) Co., Ltd.	(formerly known as Ce	entrotrade (Thailand) Co., Ltd.)		
Corrie MacColl Hatyai Co., Ltd. (formerly known as Centrotrade Hatyai Co., Ltd.) ⁽³⁾	Thailand	Trading and distribution of natural rubber, latex and synthetic rubber	100.00	100.00

14. Investment in subsidiaries and associates (cont'd)

14(a) Investment in subsidiaries (cont'd)

Socié			ountry of orporation	Principal activities	of Grou	ortion (%) p effective hip interest 2019
	diaries of Corrie MacColl Plan	tations Pte. Ltd.			2020	2013
Cac	té de Développement du outchouc Camerounais S.A. ⁽²⁾	c	Cameroon	Investment holding	100.00	100.00
JFL A	gro Pte. Ltd. (1)	S	Singapore	Investment holding	100.00	100.00
Subsi	diaries of Société de Dévelop	pement du Caoutchou	c Camerouna	is S.A.		
Hevea	a Cameroun S.A. (2)	c	Cameroon	Natural rubber plantatior processing	n and 90.00	90.00
Sud C	ameroun Hevea S.A. (2)	c	Cameroon	Natural rubber plantatior processing	n and 80.00	80.00
Subsi	diary of JFL Agro Pte. Ltd.					
JFL H	oldings Sdn. Bhd. (2)		Malaysia	Natural rubber and oil pa plantation	alm 100.00	100.00
(ii)	Transaction with non-controlli In January 2020, the Group's s the acquisition of 20% of the is a consideration of US\$4,859,00 With the completion of the ac 1% owned by Anson. Striking-off a subsidiary During the year, the Group stri did not result in any profit or lo	ubsidiaries, PT. Hok To ssued and paid-up share 00. quisition, PBD became uck off its wholly-owne	e capital of PT a 100% owne	. Pulau Bintan Djaya ("PBD") ed subsidiary of the Group,) from non-controlli with 99% owned by	ng interests f Hok Tong ar
Inves	tment in an associate					
The G	roup's investment in an associ	ate are summarized as l	below:			
					Gro 2020 US\$'000	up 2019 US\$'000
					1,298	
Feltex	Co., Ltd.				1,290	1,035
Name		Country of incorporation	Principa	activities	Proporti ownershi 2020	
Name <i>Held</i>		•	·	al activities	Proporti ownershi	on (%) of o interest

Total comprehensive income/(loss), net of tax



NOTES TO THE FINANCIAL STATEMENTS

	Group	
2020		2019
US\$'000		US\$'000
589		(581)

For the financial year ended 31 December 2020

15. Deferred tax

Deferred tax as at 31 December relates to the following:

	Group			Company		
_	Statement of financial position		Consolio	lated	Statement of financial position	
			income sta	tement		
	2020	2019	2020	2019	2020	2019
	US\$'000	US\$'000	US\$'000	US\$'000	US\$'000	US\$'000
Differences in depreciation for tax purposes	1,297	(144)	3,351	156	(178)	(66)
Tax losses carry forward	18,529	22,983	(4,591)	7,092	-	-
Retirement benefit liabilities	3,569	3,893	(219)	(445)	-	-
Fair value uplift of biological assets	(10,519)	(10,064)	(421)	(8,786)	-	-
Fair value uplift of investment properties	(5,005)	(3,677)	(47)	73	-	-
Fair value uplift of property, plant and equipment acquired in business						
combination	(27,981)	(31,549)	438	190	-	-
Unremitted foreign source income	(7,355)	(6,032)	(1,389)	128	(82)	(5)
Forward currency contracts	(1,235)	(3,556)	1,420	(1,088)	-	-
Others _	636	1,393	346	(147)	-	-
Tax expense		_	(1,112)	(2,827)		
Net deferred tax liabilities	(28,064)	(26,753)		_	(260)	(71)
Reflected in the statement of financial position as follows:						
Deferred tax assets	17,267	21,259			-	-
Deferred tax liabilities	(45,331)	(48,012)		_	(260)	(71)
 Deferred tax liabilities, net	(28,064)	(26,753)		_	(260)	(71)

	Group	
	2020	2019
	US\$'000	US\$'000
Reconciliation of deferred tax liabilities, net		
At 1 January	(26,753)	(23,587)
Tax expense during the year recognised in profit or loss	(1,112)	(2,827)
Tax expense during the year recognised in other comprehensive income	(204)	(215)
Utilisation of group relief	_	(280)
Exchange difference	5	156
At 31 December	(28,064)	(26,753)

Unrecognised tax losses and unabsorbed capital allowances

At the end of reporting period, the Group has tax losses and unabsorbed capital allowances amounting to US\$149,144,000 and US\$66,133,000 (2019: US\$87,156,000 and US\$52,444,000) respectively that are available for offset against future taxable profits. The tax losses have no expiry date except for an amount of US\$\$134,233,000 which will expire in five years (2019: US\$69,208,000) and U\$\$ 8,267,000 which will expire after five years (2019: U\$\$11,775,000).

The related deferred tax benefits of US\$\$47,284,000 (2019: US\$26,098,000) were not recognised as the recoverability was considered not probable.

Unrecognised temporary differences relating to investments in subsidiaries

A deferred tax liability of US\$\$28,284,000 (2019: US\$28,616,000) that could arise upon the distribution of profit at certain subsidiaries has not been provided for as at 31 December 2020 as the distributable profits is within the Group's control and there is currently no intention for the profits to be remitted to Singapore.

16. Plantation and biological assets

			Plantation (elated properti	es				
	Leasehold land use rights US\$'000	Freehold land use rights US\$'000	Plantation US\$'000	Plantation establishment costs US\$'000	Other plantation related costs US\$'000	Total plantation related properties US\$'000	Non- current biological assets US\$'000	Consumable biological assets	Total US\$'000
Group									
Cost									
At 1 January 2019	85,605	58,108	46,937	185,422	-	376,072	10,208		386,297
Additions	-	-	-	36,662	-	36,662	728		37,390
Capitalisation of depreciation Transfer to biological assets	_	-	(41,180)	348 (204,353)	-	348 (245,533)	245,533	-	348
Reclassification	_	-	(41,100)	(15,108)	15,108	(245,555)	245,555	_	_
Transfer to property, plant	_	_	_	(15,100)	13,100	_	_	_	_
and equipment (Note 12)	-	-	-	1.988	_	1.988	-	_	1.988
Fair value adjustment (Note 5)		-	_		_		52,709		52,698
Exchange difference	379	-	10	161	-	550	(4,076		(3,526)
At 31 December 2019	85,984	58,108	5,767	5,120	15,108	170,087	305,102	6	475,195
Additions	-	-	9	1.930	338	2,277	25.602	_	27,879
Capitalisation of depreciation	-	-	-	-	342	342	-	-	342
Reclassification	585	-	-	(499)	(259)	(173)	173	-	-
Transfer from property, plant									
and equipment (Note 12)	-	-	-	-	-	-	3,474		3,474
Fair value adjustment (Note 5)		-	-	-	-	-	3,454		3,454
Exchange difference	669	-	360	375	307	1,711	26,501	-	28,212
At 31 December 2020	87,238	58,108	6,136	6,926	15,836	174,244	364,306	6	538,556
Accumulated depreciation									
At 1 January 2019	1.712	-	4,177	_	_	5,889	-	_	5,889
Depreciation for the year	1,712		1,277			5,005			5,005
(Note 8)	1.013	-	1.805	-	-	2,818	46	-	2,864
Transfer to biological assets	-	-	(5,659)	-	-	(5,659)	5,659	-	-
Transfer to inventory	-	-	402	-	-	402	-	-	402
Exchange difference	23	-	(5)	-	-	18	(63) –	(45)
At 31 December 2019	2,748	-	720	-	-	3,468	5,642	_	9,110
Depreciation for the year									
(Note 8)	1,007	-	252	-	-	1,259	1,862	-	3,121
Transfer to inventory	-	-	-	-	-	-	500	-	500
Exchange difference	58	-	72	-	-	130	924	-	1,054
At 31 December 2020	3,813	-	1044	-	-	4,857	8,928	-	13,785
Carrying amount									
At 31 December 2019	83,236	58,108	5,047	5,120	15,108	166,619	299,460	6	466,085
At 31 December 2020	83,425	58,108	5,092	6,926	15,836	169,387	355,378	6	524,771

Details of the Group's plantation assets are summarised as follows:

Country	Malaysia	Cameroon	Cameroon	Ivory Coast
Type of ownership	Leasehold	Freehold	Land use rights	Land use rights
Total land area (ha)	9,844	58,929	52,607	1,581

The Group's biological assets mainly consist of rubber trees in Malaysia and Cameroonian plantations and produce that grows on oil palm trees in Malaysia plantation, all of which are grown for commercial sales as part of normal business operations.

Interest expense amounting to US\$10,040,000 was capitalised in 2020 (2019: US\$11,085,000). The rate used to determine the amount of borrowing costs eligible for capitalisation was 2.77% - 7.15% (2019: 3.81% - 7.15%) per annum, which is the effective interest rate of borrowings.

A review of the recoverable amount for the plantation in Cameroon was determined based on the value in use calculation and the discount rate used is 13.0% (2019: 13.0%) per annum.



NOTES TO THE FINANCIAL STATEMENTS

For the financial year ended 31 December 2020

17. Debt instruments

During the year, a subsidiary of the Group and a third party entered into an agreement to convert US\$3,000,000 of outstanding trade receivables from the third party into an investment of 3,000 Non-voting Class A Preferred Stock of the third party.

The Group classified the 3,000 Non-voting Class A Preferred Stock as non-current debt instrument at amortised cost of US\$3,000,000 and recognised a fair value adjustment of negative US\$287,000 in profit or loss.

As part of the investment arrangement, the Group is entitled to an annual dividend of 5.5%. The third party may redeem Class A preferred stock at any time before November 2023, where the redemption becomes mandatory.

The debt instrument measured at amortised cost as follows:

	Group 2020 US\$'000
3,000 Non-voting Class A Preferred Stock	3,000
Fair value adjustment at initial recognition	(287)
Debt instrument at amortised cost	2,713

18. Cash and bank balances

	G	Group		mpany
	2020 US\$'000	2019 US\$'000	2020 US\$'000	2019 US\$'000
Cash at bank and on hand Short term deposits	42,594 1,298	54,500 1,127	239	369
Cash and cash equivalents Short term deposits – pledged	43,892 1,830	55,627 2,278	239	369
Total cash and bank balances	45,722	57,905	239	369

Cash and bank balances comprise cash held by the Group and Company and short term bank deposits. The carrying amounts of these assets approximate their fair value.

Fixed deposits were made for varying periods, depending on immediate cash requirements of the Group, and earn interest at the respective short term deposit rates. The weighted average effective interest rate as at 31 December 2020 for the Group is 3.88% per annum (2019: 3.63%).

Cash and bank balances of US\$1,831,000 (2019: US\$2,278,000) of the Group have been charged as security for the Group's general banking facilities (Note 26) and performance guarantee.

As at each reporting date, the carrying amounts of cash and bank balances denominated in currencies other than the respective group entities' functional currencies are as follows:

	Group		Company	
	2020	2019	2020	2019
	US\$'000	US\$'000	US\$'000	US\$'000
United States Dollar	4,765	9,089	_	-
Singapore Dollar	1,081	1,141	154	170
Euro	1,960	888	8	122
Pound Sterling	309	949	4	5
Swedish Krona	6	-	-	-

External parties

19. Trade receivables

Trade receivables are repayable within the normal trade credit terms of 2 days to 90 days.

In determining the recoverability of trade receivables, the Group considers any change in the credit quality of the trade receivables from the date credit was granted up to the end of the reporting period.

Trade receivables of US\$26,777,000 (2019: US\$31,887,000) of the Group have been charged as security for the Group's banking facilities (Note 26).

As at each reporting date, the carrying amounts of trade receivables denominated in currencies other than the respective group entities' functional currencies are as follows:

United States Dollar Euro Pound Sterling Swedish Krona

Expected credit losses ("ECL")

The movement in allowance for expected credit losses of trade receivables computed based on ECL are as follows:

Loss allowances as at 1 January Charge for the year Written off Exchange difference At 31 December

20. Loans and other receivables

Financial assets

Non-current: Loan to non-controlling interests of a subsidiary Loan to a third party

Current: Loan to a third party Other receivables Amounts due from subsidiaries Deposits

Non-financial assets

Current: Prepayments Other tax receivables

Total non-financial assets

Total current loan and other receivables

Total non-current loan and other receivables

NOTES TO THE FINANCIAL STATEMENTS

	Group
2020	2019
US\$'000	US\$'000
157,385	133,753

	Group
2020	2019
US\$'000	US\$'000
14,641	16,209
13,466	10,502
3,436	2,648
403	1,181

2020 US\$'000	Group 2019 US\$'000
700	611
58	81
(142)	-
(9)	8
607	700

	Group		Company
2020	2019	2020	2019
US\$'000	US\$'000	US\$'000	US\$'000
3,741	3,425	_	_
56,483		-	-
60,224	3,425	-	-
572	52,298	-	-
25,971	17,710	111	1
-	-	650,668	861,101
10,852	20,491	306	392
37,395	90,499	651,085	861,494
21,981	34,212	267	375
27,210	34,989	149	55
49,191	69,201	416	430
86,586	159,700	651,501	861,924
60,224	3,425	-	-

For the financial year ended 31 December 2020

20. Loans and other receivables (cont'd)

The loan to non-controlling interests of a subsidiary is unsecured, repayable in 2025 and earns interest at 5% per annum (2019: 5%).

The loan to a third party was secured by the following:

- borrower's equity interest in a third-party company (i)
- (ii) borrower's receivables and bank balances
- (iii) certain borrower's investment properties

During the year, the loan to third party was successfully restructured with a new repayment schedule with progressive payments for a period up to 31 December 2024 which bears an interest at 10%-11% (2019: 5.5%-7.5%) per annum and to be repaid semi-annually. The Group assessed the provision of expected credit losses ("ECL"), and determine it is immaterial as at 31 December 2020 (2019: Nil).

Included within other receivables are corporate social responsibility receivable ("CSR receivable") amounting to US\$9,043,000 (2019: US\$7,640,000) and interest receivables amounting to US\$6,494,000 (2019:US\$1,430,000). CSR receivable relates to receivable from a local government of a country where the Group's subsidiaries operate in. The receivable arose from the costs incurred by the Group in building community for its workforce, such as: costs incurred in building hospital or school, which is co-funded by the local government.

During the year, the Group had assessed the recoverability of other tax receivables and provided for an allowance for other tax receivables amounting to US\$4,053,000 which relates to value-added tax receivables from certain local governments of countries where the Group's subsidiaries operates in.

As at 31 December 2020, amounts due from subsidiaries amounting to US\$81,338,700 (2019: US\$52,889,000) are unsecured bears an average interest of 2.25% (2019: 4.91%) per annum, repayable on demand and are expected to be settled in cash. The remaining amounts are unsecured, non-interest bearing, repayable on demand and are expected to be settled in cash.

Expected credit losses ("ECL")

The movement in allowance for expected credit losses of loans and other receivables computed based on ECL are as follows:

	c	Group		Company	
	2020	2019	2020 2019 2020	2020	2019
	US\$'000	US\$'000	US\$'000	US\$'000	
Opening loss allowance as at 1 January	3,393	668	166	61	
Charge for the year	2,007	2,741	(67)	105	
Exchange difference	131	(16)	-	_	
At 31 December	5,531	3,393	99	166	

As at each reporting date, the carrying amounts of loans and other receivables denominated in currencies other than the respective group entities' functional currencies are as follows:

	C	Group		Company	
	2020	2020	2019	2020 2019 2020	2019
	US\$'000	US\$'000	US\$'000	US\$'000	
United States Dollar	1,097	1	-	-	
Singapore Dollar	218	69	149	55	
Euro	2,125	1,703	-	-	
Chinese Yuan Renminbi	2,732	1,875	-	-	
Japanese Yen	771	1,462	-	-	

21. Derivative financial instruments

Forward currency contracts Forward commodity (natural rubber) contracts Total

Forward currency contracts

The Group utilises forward commodity (natural rubber) contracts and forward currency contracts to manage the fluctuations in natural rubber prices or exposure arising from foreign currencies.

At the end of the reporting period, the total notional amounts of derivative financial instruments to which the Group is committed to are as follows:

	Notional	amount	Positive fa	air value	Negative fa	air value
	2020	2019	2020	2019	2020	2019
	US\$'000	US\$'000	US\$'000	US\$'000	US\$'000	US\$'000
Forward contracts on commodity (natural rubber):						
- Sales	611,058	523,677	2,290	-	-	(8,733)
– Purchases	252,212	187,473	5,532	18,749	-	-
Forward currency contracts	896,519	697,236	8,032	1,774	(7,498)	(1,801)
_		_	15,854	20,523	(7,498)	(10,534)

The maturity period for forward commodity (natural rubber) contracts ranges from one to twelve months.

22. Inventories

At cost: - Consumables

At fair value:

- Raw materials

- Work-in-progress

- Finished goods held for resale

The inventories as at the end of each reporting period in 2020 and 2019 included fair value gains of US\$15,040,000 and US\$26,615,000 respectively

Inventories with carrying amount of US\$132,231,000 (2019: US\$132,856,000) have been pledged as security for a trade financing facility (Note 26).

23. Assets classified as held-for-sale

Non-current asset classified as held-for-sale

a) assets classified as held for sale

The completion of the transaction was delayed due to the COVID-19 situation, and is expected to be completed in financial year 2021. To reaffirm its interest, the interested party has placed an additional deposit of US\$709,000.

b) to assets classified as held for sale.



NOTES TO THE FINANCIAL STATEMENTS

For the financial year ended 31 December 2020

		Group	
	2020		2019
Assets	Liabilities	Assets	Liabilities
US\$'000	US\$'000	US\$'000	US\$'000
8,032	(7,498)	1,774	(1,801)
7,822	-	18,749	(8,733)
15,854	(7,498)	20,523	(10,534)

	Com	pany	
20	20	20	19
Assets US\$'000	Liabilities US\$'000	Assets US\$'000	Liabilities US\$'000
10,578	(10,335)	928	(507)

2020 US\$'000	Group 2019 US\$'000
27,223	26,767
128,840	103,209
33,790	30,208
199,399	215,210
362,029	348,627
389,252	375,394

In 2019, the Group decided to dispose certain offices located in Indonesia. There is an interested party who has placed a deposit of US\$354,000. Accordingly, these properties amounting to US\$4,820,000 have been reclassified from investment properties to

During the year, the Group decided to dispose certain offices located in China and have listed these offices on a trading exchange in China. Accordingly, these properties with book value amounting to US\$1,680,000 have been reclassified from investment properties

For the financial year ended 31 December 2020

24. Trade payables

	G	iroup
	2020	2019
	US\$'000	US\$'000
External parties	33,178	38,331

These amounts are non-interest bearing. Trade payables are normally settled on 60 days term.

As at each reporting date, the carrying amounts of trade payables denominated in currencies other than the respective group entities' functional currencies are as follows:

		Group
	2020 US\$'000	2019 US\$'000
United States Dollar Euro	1,569	6,044 1,344

25. Other payables

	Gr	oup	Con	npany
	2020	2019	2020	2019
	US\$'000	US\$'000	US\$'000	US\$'000
Financial liabilities				
Current:				
Other payables	18,834	17,802	790	184
Accrued operating expenses	25,207	20,209	1,651	1,541
Amounts due to penultimate holding company	1,200	-	1,200	-
Accrued interest expense	2,861	2,848	201	699
Amounts due to subsidiaries		-	179,488	255,490
	48,102	40,859	183,330	257,914
Non-financial liabilities				
Current:				
Other tax payables	4,496	7,413	85	77
Advances from customers	8,273	6,804	-	-
	12,769	14,217	85	77
Total current other payables	60,871	55,076	183,415	257,991
Financial liabilities				
Non-current:				
Amounts due to penultimate holding company	4,800	-	4,800	-
Amounts due to subsidiaries	-	-	75,658	-
Other payables	6,945	6,740	-	-
	11,745	6,740	80,458	-
Non-financial liabilities				
Non-current:				
Government grants	1,441	1,488	-	-
	1,441	1,488	-	-
Total non-current other payables	13,186	8,228	80,458	-

Current other payables are non-interest bearing and have an average term of six months.

As at 31 December 2020, certain amounts due to subsidiaries amounting to US\$24,194,000 (2019: US\$18,952,000) bears an average interest of 2.98% (2019: 4.23%) per annum, unsecured and repayable on demand. The remaining amounts due to subsidiaries are non-interest bearing, unsecured and repayable on demand.

Amounts due to penultimate holding company are relating to guarantee fee for issuance of perpetual securities (Note 29).

25. Other payables (cont'd)

United States Dollar Singapore Dollar


Euro

As at each reporting date, the carrying amounts of other payables denominated in currencies other than the respective group entities' functional currencies are as follows:

	G	roup	Com	npany
	2020 US\$'000	2019 US\$'000	2020 US\$'000	201 US\$'00
Current:				
– Working capital loans	463,524	572,644	215,500	317,3
– Term loans	373,191	39,177	358,607	29,67
	836,715	611,821	574,107	347,04
Non-current:				
	174,870	511,912	-	342,4
	<u> </u>	511,912 511,912		
– Term loans Total loan payables As at each reporting date, the carrying amour	174,870 1,011,585	511,912 1,123,733	574,107	342,45 689,50
 Term loans Total loan payables As at each reporting date, the carrying amour 	174,870 1,011,585 nts of loan payables denominated in	511,912 1,123,733	574,107 han the respective	342,45 342,45 689,50 group entit npany 201 US\$'00
Non-current: – Term loans Total loan payables As at each reporting date, the carrying amour functional currencies are as follows: United States Dollar	174,870 1,011,585 Its of loan payables denominated in G 2020	511,912 1,123,733 currencies other t roup 2019	574,107 han the respective Com 2020	342,4 689,5 group enti 1pany 20:

The Group and the Company has the following term loans:

Current
Loan A
Loan B
Loan C
Loan D
Loan F



NOTES TO THE FINANCIAL STATEMENTS

	Group	c	Company
2020	2019	2020	2019
US\$'000	US\$'000	US\$'000	US\$'000
2,194	37	-	-
137	6	-	-
3,962	2,624	-	_

	Group		Company
2020	2019	2020	2019
US\$'000	US\$'000	US\$'000	US\$'000
2,767	2,140	-	-
298,841	-	298,841	-
8,779	4,282	-	-
3,038	3,083	-	-
59,766	29,672	59,766	29,672
373,191	39,177	358,607	29,672
20,655	21,443	_	_
-	297,642	-	297,642
61,374	64,223	-	-
14,433	16,186	-	-
51,479	67,606	-	-
-	44,812	-	44,812
26,929	-	-	-
174,870	511,912	_	342,454



For the financial year ended 31 December 2020

26. Loan payables (cont'd)

Details of the term loans are as follow:

- Loan A bears an average effective interest of 6.00% (2019: 6.00%) per annum and repayable on monthly instalments until 2026. a) This loan is unsecured.
- Loan B bears an effective interest rate of 2.74% (2019: 4.06%) and is repayable in December 2021. This loan is unsecured. b)
- c) Loan C bears an average effective interest rate of 7.15% (2019: 7.15%) per annum. Repayment commenced in 2020 on semi-annual instalments until 2027. This loan is unsecured.
- Loan D bears an average effective interest rate of 9.00% (2019: 9.00%) per annum. Repayment has commenced during the year on d) quarterly instalments until 2026. This loan is secured on certain property, plant and equipment and inventories.
- Loan E bears an average effective interest rate of 3.60% (2019: 4.05%) per annum and is repayable in 2024 (2019: repayable in 2021). e) The loan is secured on certain property, plant and equipment, pledged deposit, trade receivables and inventories.
- Loan F bears an average effective interest rate of 2.06% (2019: 3.03%) per annum and is repayable on quarterly instalments until f) 2021. This loan is unsecured.
- Loan G bears an average effective interest rate of 2.95% per annum and is repayable in 2023. This sustainability linked loan is a) unsecured.

27. Retirement benefit obligations

The Group provides defined post-employment benefits for its qualifying employees in accordance with relevant labour laws and regulations in Indonesia, Thailand, Cameroon and Ivory Coast.

Changes in retirement benefit obligations are as follows:

	Gr	oup
	2020 US\$'000	2019 US\$'000
At 1 January Benefit paid for the year	22,541 (2,747)	19,024 (3,253)
Changes charged to profit or loss		
- Current service costs	2,168	2,708
 Interest cost on benefit obligations 	1,252	1,255
- Past service costs	25	64
 Net actuarial gain recognised during the year 	215	97
 Provision of long term employee benefit 	(152)	1,362
 Excess benefit 	796	1,530
Re-measurement losses/(gain) in other comprehensive income		
 Actuarial changes arising from changes in demographic assumptions 	(194)	117
 Actuarial changes arising from changes in financial assumptions 	1,095	(312)
 Experience adjustments 	(900)	(717)
Exchange difference	436	666
At 31 December	24,535	22,541

The cost of providing post-employment benefits is calculated by an independent actuary. The actuarial valuation was carried out using the following key assumptions:

	c	iroup
	2020	2019
Indonesia (Headcount: 2020 – 4.136. 2019 – 4.435)	%	%
Discount rate	6.32 - 7.36	5.42 - 8.19
Future salary increment rate	5.00 - 9.00	5.00 - 9.00
Thailand (Headcount: 2020 – 1,035, 2019 – 1,038)		
Discount rate	0.98	1.45
Future salary increment rate	1.00 - 4.00	1.00 - 4.00
Cameroon (Headcount: 2020 – 6,521, 2019 – 6,798)		
Discount rate	3.50	3.50
Future salary increment rate	2.00 - 4.02	1.00 - 2.99
Ivory Coast (Headcount: 2020 – 1,268, 2019 – 998)		
Discount rate	3.50 - 6.00	3.50 - 6.00
Future salary increment rate	3.50 - 5.00	3.50 - 5.00

Three other assumptions: mortality rate, disability rate and voluntary resignation rate are not significant assumptions for these plans as there are insignificant changes in retirement benefit obligations arising from them.

27. Retirement benefit obligations (cont'd)

The sensitivity of the defined benefit obligation to changes in the weighted principal assumptions is as follows:

Group

- One percentage point change in the assumed discount rate - (Decrease)/Increase on the aggregate current service cost and interest cost
- (Decrease)/Increase on retirement benefit obligation

One percentage point change in the salary growth rate: - Increase/(Decrease) on the aggregate current service cost

and interest cost - Increase/(Decrease) on retirement benefit obligation

The above sensitivity analysis is based on a change in an assumption while holding other assumptions constant. Changes in some of the assumptions may be correlated. When calculating the sensitivity of the retirement benefit obligations to significant actuarial assumptions, the same method (present value of the retirement benefit obligations calculated with the Projected Unit Credit method at the end of the reporting period) has been applied as when calculating the retirement benefit obligations recognised within the statement of financial position.

Through its retirement benefit pension plans, the Group is exposed to a number of risks, the most significant of which are detailed as below:

Changes in bond vields A decrease in government bond yield will increase plan liabilities.

Inflation risk

The majority of the plan's benefit obligations are linked to inflation which higher inflation will lead to higher liabilities.

The weighted average duration of the retirement benefits obligation is 16.8 years (2019: 18.1 years).

28. Share capital

Issued and fully paid ordinary shares

Balance at beginning and end of financial year

The holders of ordinary shares are entitled to receive dividends as and when declared by the Company. The ordinary shares of the Company have no par value.

29. Perpetual securities

Financial year ended 31 December 2019

During the financial year ended 31 December 2017, the Company issued perpetual securities with principal amount of US\$150,000,000 bearing distributions at rate of 4.50% per annum. An amount of US\$148,690,000 net of issuance costs, was recognised in equity. During the financial year 2019, the Board of Directors approved to distribute payment amounting to US\$3,375,000 to the holders of the securities. On 26 April 2019, the Group has redeemed all the principal amount of the perpetual securities of US\$150,000,000.

Financial year ended 31 December 2020

During the financial year ended 31 December 2020, the Company issued guaranteed subordinated perpetual securities with principal amount of US\$200,000,000 bearing distribution rate of 3.80% per annum. In the event of non-redemption by the Company in November 2025, the distribution rate will be reset and every five calendar years thereafter to a distribution rate equivalent to the sum of (a) the initial spread of 3.345%, (b) the then-prevailing five-year U.S. treasury rate and (c) a margin of 3.00% per annum. The perpetual securities were unconditionally and irrevocably guaranteed by Sinochem International Corporation, the major shareholder of the Company. An amount of US\$192,640,000 net of issuance costs and guarantee fees, was recognised in equity.

The perpetual securities bear distributions which are payable semi-annually. Subject to the relevant terms and conditions of the perpetual securities, the Company may elect to defer any scheduled distribution perpetually on the perpetual securities and is not subject to any limits as to the number of times a distribution can be deferred.

The perpetual securities are classified as equity and distributions are treated as dividends. This is on the basis that the Company has no contractual obligations to repay its principal or to pay any distributions. As a result, the instrument does not meet the definition as a financial liability under SFRS(I) 1-32 Financial Instruments: Disclosure and Presentation.



NOTES TO THE FINANCIAL STATEMENTS

Increase in	Decrease in	Increase in	Decrease in
assumption	assumption	assumption	assumption
2020	2020	2019	2019
US\$'000	US\$'000	US\$'000	US\$'000
(372)	414	(238)	275
(1,503)	1,748	(1,434)	1,663
429	(360)	372	(298)
1,748	(1,529)	1,816	(1,485)

Group and Company					
	2020			2019	
No. of shares '000		US\$'000	No. of shares '000		US\$'000
1,595,012		603,874	1,595,012		603,874

For the financial year ended 31 December 2020

30. Other reserves

a) Capital reserve

Capital reserves pertain to the excess of capital paid by a shareholder for the shares in the subsidiary over the capital received from the same shareholder for the swap of the shares in the Company.

Capital reserve also includes funds arising from the Group's People's Republic of China ("PRC") subsidiaries which are required to transfer 10% of the net income to the reserve fund in accordance with PRC Articles of Association.

b) Other reserves

Other reserves pertain to premium paid by non-controlling interests for interest in a subsidiary.

c) Foreign currency translation reserve

The foreign currency translation reserve represents exchange differences arising from the translation of the financial statements of foreign operations whose functional currencies are different from that of the Group's presentation currency.

31. Lease liabilities

		Office equipment	
	Land and	and motor	
Group	office	vehicles	Total
	U\$\$'000	US\$'000	US\$'000
At 1 January 2019	-	-	-
Finance lease liabilities under SFRS(I) 1-17	-	174	174
Adoption of SFRS(I) 16	11,066	425	11,491
	11,066	599	11,665
Additions	4,120	91	4,211
Interest expense (Note 6(b))	467	12	479
Lease payment	(2,856)	(199)	(3,055)
Exchange difference	10	17	27
At 31 December 2019 and 1 January 2020	12,807	520	13,327
Additions	1,285	233	1,518
Interest expense (Note 6(b))	576	14	590
Lease payment	(3,383)	(264)	(3,647)
Exchange difference	226	9	235
Derecognition of lease liabilities		(13)	(13)
At 31 December 2020	11,511	499	12,010

Company	Land and office US\$'000	Office equipment and motor vehicles US\$'000	Total US\$'000
At 1 January 2019	-	-	-
Additions	3,395	190	3,585
Interest expense	80	6	86
Lease payment	(865)	(41)	(906)
Exchange difference	75	4	79
At 31 December 2019 and 1 January 2020	2,685	159	2,844
Additions	-	-	-
Interest expense	107	7	114
Lease payment	(1,022)	(41)	(1,063)
Exchange difference	(73)	(6)	(79)
At 31 December 2020	1,697	119	1,816

31. Lease liabilities (cont'd)

Current Non-current

As at 31 December 2020, the average incremental borrowing rate applied and average interest rate in the lease were 5.16% and 4.92% (2019: 5.16% and 3.78%) per annum respectively. As at 31 December 2019, the Group leases motor vehicles under finance lease and average discount rate in finance lease was 1.89% per annum.

The Group lease liabilities of US\$98,000 (2019: US\$145,000) was secured over motor vehicles (Note 12(b)).

As at each reporting date, the carrying amounts of lease liabilities denominated in currencies other than the respective group entities' functional currencies are as follows:

Singapore Dollar

32. Commitments and contingencies

(a) Commitment for sales, purchases and forward currency contracts

The Group has committed sales, purchases and currency contracts that are entered into for the use of the Group. The contractual or notional amounts of the committed contracts with fixed pricing terms that was outstanding as at 31 December 2020 and 31 December 2019 are as disclosed in Note 21.

(b) Corporate guarantees

The following are the corporate guarantees given by the Company for the credit facilities extended by banks to:

Subsidiaries

33. Financial risks and management

(a) Categories of financial instruments

The following table sets out the financial instruments as at the end of the reporting period:

Note

24

25 26

Financial assets	
Debt instruments	17
Cash and bank balances	18
Trade receivables	19
Loans and other receivables	20
Derivative financial instruments	21

Financial liabilities	
Trade payables	
Other payables	
Loan payables	
Lease liabilities	

Eouri puyubics	20
Lease liabilities	31
Derivative financial instruments	21



NOTES TO THE FINANCIAL STATEMENTS

	Group		Company
2020	2019	2020	2019
US\$'000	US\$'000	US\$'000	US\$'000
2,621	3,124	1,058	1,021
9,389	10,203	758	1,823
12,010	13,327	1,816	2,844

	Group	(Company
2020 US\$'000	2019 US\$'000	2020 US\$'000	2019 US\$'000
2,059	3,187	1,816	2,844

	Company		
2020	2019		
US\$'000	US\$'000		
380,862	373,496		

	Group	(Company
2020	2019	2020	2019
US\$'000	US\$'000	US\$'000	US\$'000
2,713	-	-	-
45,722	57,905	239	369
157,385	133,753	-	-
97,619	93,924	651,085	861,494
15,854	20,523	10,578	928
319,293	306,105	661,902	862,791
33,178	38,331	-	-
59,847	47,599	263,788	257,914
1,011,585	1,123,733	574,107	689,501
12,010	13,327	1,816	2,844
7,498	10,534	10,335	507
1,124,118	1,233,524	850,046	950,766

For the financial year ended 31 December 2020

33. Financial risks and management (cont'd)

(b) Financial risk management policies and objectives

The Group and the Company is exposed to financial risks arising from its operations and the use of financial instruments. The key financial risks include foreign currency risk, interest rate risk, credit risk, liquidity risk and commodity price risk. The Group has documented financial risk management policies. These policies set out the Group's overall business strategies and its risk management philosophy. The Group's overall financial risk management programme seeks to minimise potential adverse effects on the financial performance of the Group.

The Group does not hold or issue derivative financial instruments for speculative purposes.

There has been no change to the Group's exposure to these financial risks or the manner in which it manages and measures the risk.

Foreign currency risk (i)

As disclosed in Note 2.7 of the financial statements, the functional currency of the Company is the United States Dollar.

The Group faces foreign exchange risk as its borrowings, export sales and the costs of certain purchases are denominated in a currency other than the respective functional currencies of the Group entities, primarily Singapore Dollar, Euro, Indonesian Rupiah, Malaysian Ringgit, Chinese Yuan Renminbi, CFA Franc and Thai Baht. The Group also holds cash and short-term deposits denominated in foreign currencies for working capital purposes.

The Group enters into foreign currency forward contracts to hedge the foreign currency exposure for some of its receivables.

Foreign currency sensitivity

The following table details the sensitivity to a 5% increase and decrease in the relevant foreign currencies against the functional currency of each Group entity. 5% is the sensitivity rate used when reporting foreign currency risk internally to key management personnel and represents management's assessment of the reasonably possible change in foreign exchange rates. The sensitivity analysis includes only outstanding foreign currency denominated monetary items and adjusts their translation at the period end for a 5% change in foreign currency rates. The sensitivity analysis includes external loans as well as loans to foreign operations within the Group where they gave rise to an impact on the Group's profit or loss and/or equity.

If the relevant foreign currency strengthens by 5% against the functional currency of each Group entity, income will increase/ (decrease) by:

	Group		Company	
20	20	2019 20	20 2	2019
US\$'0	00 US	\$\$'000 US\$'0	00 US\$	000
United States Dollar	(68)	(1,002)	_	_
Singapore Dollar	(45)	60	15	11
Euro (1)	683)	456	-	6
Pound Sterling	.84	180	-	-
Swedish Krona	20	59	-	-
Chinese Yuan Renminbi	L43	99	1	-
Japanese Yen	39	75	-	-

⁽¹⁾ It excludes the effect of foreign currency exposure that has been materially hedged

Interest rate risk (ii)

Interest rate risk is the risk that the fair value or future cash flows of the Group's and the Company's financial instruments will fluctuate because of changes in market interest rates. The Group's primary interest rate risk arises from its loan payables.

The Group's exposures to interest rates are set out below.

Interest rate sensitivity

The sensitivity analyses below have been determined based on the exposure to interest rates for non-derivative instruments at the end of the reporting period and the stipulated change taking place at the beginning of the financial year and held constant throughout the reporting period in the case of instruments that have floating rates. A 50 basis point increase or decrease is used when reporting interest rate risk internally to key management personnel and represents management's assessment of the possible change in interest rates.

If interest rates had been 50 basis points higher or lower and all other variables were held constant, the Group's income for the financial year would decrease/increase by US\$3,848,000 (2019: decrease/increase by US\$4,540,000). This is mainly attributable to the Group's exposure to interest rates on its balance due to the banks and financial institutions, and certain loan receivables.

33. Financial risks and management (cont'd)

(b) Financial risk management policies and objectives (cont'd)

(iii) Credit risk

Credit risk refers to the risk that a counterparty will default on its contractual obligations resulting in financial loss to the Group. The Group has adopted a policy of only dealing with creditworthy counterparties and obtaining sufficient collateral where appropriate, as a means of mitigating the risk of financial loss from defaults. The Group's exposure and the credit ratings of its counterparties are continuously monitored and the aggregate value of transactions concluded is spread amongst approved counterparties.

The Group does not have any significant credit risk exposure to any single counterparty or any Group of counterparties having similar characteristics. The Group defines counterparties as having similar characteristics if they are related entities. The credit risk on liquid funds and derivative financial instruments is limited because the counterparties are creditworthy entities.

The maximum exposure to credit risk in the event that the counterparties fail to perform their obligations as at the end of the reporting period in relation to each class of recognised financial assets is the carrying amount of those assets as stated in the statement of financial position.

The Group considers the probability of default upon initial recognition of asset and whether there has been a significant increase in credit risk on an ongoing basis throughout each reporting period.

The Group has determined the default event on a financial asset to be when the counterparty fails to make contractual payments, within 90 days of when they fall due, which are derived based on the Group's historical information.

To assess whether there is significant increase in credit risk, the Group compares the risk of a default occurring on the asset as at reporting date with the risk of default as at the date of initial recognition. The Group considers available reasonable and supportive forward-looking information which includes the following indicators:

- Internal credit rating
- External credit rating
- a significant change to the borrower's ability to meet its obligation
- or credit enhancements
- status of borrowers in the group and changes in the operating results of the borrower.

Regardless of the analysis above, a significant increase in credit risk is presumed if a debtor is more than 90 days past due in making contractual payment.

The Group determined that its financial assets are credit-impaired when

- There is significant difficulty of the issuer or the borrower
- A breach of contract, such as a default or past due event
 - There is disappearance of an active market for the financial asset because of financial difficulty

The Group categorises a loan or receivable for potential write-off when a debtor fails to make contractual payments more than 365 days past due. Financial assets are written off when there is no reasonable expectation of recovery, such as a debtor failing to engage in repayment plan with the Group. Where loans and receivables have been written off, the Group continues to engage enforcement activity to attempt to recover the receivable due. Where recoveries are made, these are recognised in profit or loss.

The following are credit risk management practices and qualitative information about amount arising from expected credit losses for each class of financial assets.

(A) Trade receivables

grouping of customers which are:

- HRC Group - Corrie MacColl Group
- (B) Other receivables

The Group provides for ECL for all financial assets based on general approach of 12-months ECL either individual or collective basis.

The Group has performed specific credit risk assessment on the loan to a third party. The Group assessed the latest performance and financial position of the counterparties, adjusted for the future outlook of the industry in which the counterparties operate in, and concluded that there has been no significant increase in the credit risk since the initial recognition of the financial assets. Accordingly, the Group measured the impairment loss allowance using 12-month ECL and determined that the ECL is insignificant.

(C) Debt instruments

During the year, the non-current debt instrument is recognised initially at fair value. Further details of the initial recognition are disclosed in Note 17. Subsequently, the Group assess and record the ECL for debt instrument based on general approach of 12-months ECL and computes the ECL based on probability-weighted scenario analysis.



NOTES TO THE FINANCIAL STATEMENTS

For the financial year ended 31 December 2020

Actual or expected significant adverse changes in business, financial or economic conditions that are expected to cause

Actual or expected significant changes in the operating results of the borrower

Significant increases in credit risk on other financial instruments of the same borrower

Significant changes in the value of the collateral supporting the obligation or in the quality of third party guarantees

Significant changes in the expected performance and behaviour of the borrower, including changes in the payment

It is becoming probably that the borrower will enter bankruptcy or other financial reorganisation

The Group provides for expected credit losses ("ECL") for all trade receivables using a provision matrix. The provision rates are determined based on the Group's historical observed default rates analyse in accordance to days past due by

For the financial year ended 31 December 2020

33. Financial risks and management (cont'd)

(b) Financial risk management policies and objectives (cont'd)

(iii) Credit risk (cont'd)

Credit risk concentration profile

The Group determines concentrations of credit risk by monitoring the country profile of its trade receivables on an on-going basis. The credit risk concentration profile of the Group's trade receivables (net of impairment loss on receivables) at the statement of financial position date is as follows:

	Gr	oup
	2020	2019
	US\$'000	US\$'000
By country:		
Asia (excluding Singapore and China)	33,176	30,742
China	30,998	21,845
Singapore	5,507	3,793
United States of America ("USA")/Canada	36,889	40,878
Europe	43,213	28,692
Others	7,602	7,803
	157,385	133,753

The credit risk exposure on the Group's trade receivables is as follow:

			Days pa	st due		
31 December 2020	Current	<30 days	30-60 days	61-90 days	>91 days	Total
	US\$'000	US\$'000	US\$'000	US\$'000	US\$'000	US\$'000
ECL rate	0.25%	0.29%	0.36%	0.49%	61.83%	
Total trade receivables	133,001	23,764	632	272	323	157,992
ECL	335	69	2	1	200	607
			Days pa	st due		
31 December 2019	Current	<30 days	30-60 days	61-90 days	>91 days	Total
	US\$'000	US\$'000	US\$'000	US\$'000	US\$'000	US\$'000
ECL rate	0.25%	0.29%	0.36%	0.49%	50.11%	
Total trade receivables	97,620	32,872	1,880	1,388	693	134,453
ECL	244	95	7	7	347	700

Further details of credit risk on trade receivables are disclosed in Note 19 to the financial statements.

(iv) Liquidity risk

Liquidity risk is the risk that the Group or the Company will encounter difficulty in meeting financial obligations due to shortage of funds. The Group's and the Company's exposure to liquidity risk arises primarily from mismatches of the maturities of financial assets and liabilities.

The Group maintains sufficient liquidity at all times by efficient cash and working capital management.

The Group's ability to meet its obligations is managed by maintaining appropriate level of cash balance and working capital balances.

Subsequent to 31 December 2020, the Company has successfully secured a syndicated loan to refinance the Loan before it comes due as disclosed in Note 39(c). As such, the Board believe that the going concern assumption remain appropriate in the preparation of the financial statements.

Non-derivative financial instruments

The following tables detail the remaining contractual maturity for non-derivative financial instruments.

The tables have been drawn up based on the undiscounted cash flows of financial liabilities based on the earliest date on which the Group can be required to pay. The tables include both interest and principal cash flows. The adjustment column represents the possible future interest cash outflow attributable to the instrument included in the maturity analysis which are not included in the carrying amount of the financial asset or liabilities on the statement of financial position.

2019 US\$'000 to ars One Ę with e ve 2 2 ő Weighted average effective Adju Over years **2020** JS\$'000 ę Õ or within one year 5 ive ive Neighte Non-derivative

(p

(cont

objectives

pud

policies

Financial risk manag

(q)

33.

Ð

Liquidity risk (con

(iv)

Financial risks and management (cont'd)

55,134 172,543

(1,028)

1.454

1

51,708 172,543

69

65,465

568)

20,

238

8

31,622

6,273 189,539

9.66

Total

Over years

three

54,500 1,127 283,304

. . .

1 1 1

1 1 1

54,500 1,127

3.63

50)

1 1 1

2,713

42,593 1,349

3.88

20

18,238

4 335

39,

inancial liabilities:

028)

154

NOTES TO THE FINANCIAL STATEMENTS

i rade and other payables – interest bearing	6.93	I	1,800	1,600	(711)	2,689	6.93	I	1,800	1,600	(946)	2,454
Trade and other payables												
 non-interest bearing 		82,483	2,400	5,455	I	90,338		79,190	I	4,285	I	83,475
Lease liabilities	4.92	3,059	3,632	27,033	(21,714)	12,010	3.78	3,532	4,975	13,099	(8,279)	13,327
Loan payables – variable rate	2.76	715,157	81,442	I	(25,711)	770,888	3.73	500,617	460,001	I	(51,497)	909,121
Loan payables – fixed rate	7.17	161,483	43,019	77,313	(41,118)	240,697	7.92	129,762	42,672	90,028	(47,851)	214,611
Total undiscounted financial liabilities		962,182	132,293	111,401	(89,254)	1,116,622		713,101	509,448	109,012	(108,573)	1,222,988
							I					

NOTES TO THE FINANCIAL STATEMENTS For the financial year ended 31 December 2020

			2020 USS'000	o					2019 USS'000	6		
	Weighted						Weighted		•			
	average effective	On demand or within	One to	Over			average effective	On demand or within	One to	Over		
-	interest rate %	one year	three years	three years	Adjustment	Total	Total interest rate %	one year	three years	three years Adjustment	Adjustment	Total
Company Financial assets:												
Trade and other receivables												
 non-interest bearing Trade and other receivables 		568,446	I	I	I	568,446		808,605	I	I	I	808,605
 interest bearing 	2.91	85,041	I	I	(2,402)	82,639	4.91	55,487	I	I	(2,598)	52,889
Cash at banks and in hand		239	I	I	I	239	I	369	I	I	I	369
Total undiscounted financial assets		653,726	1	T	(2,402)	651,324	I	864,461	ı	1	(2,598)	861,863
Financial liabilities:												
Trade and other payables		150126		70 050	I	220 604		020 0ZC	l		I	690 82C
Trade and other payables		OCT'CCT	001/7	000'07	I	+00,002		206,002	I	I	I	200,002
 interest bearing 	2.98	24,915	I	I	(721)	24,194	4.23	19,754	I	I	(802)	18,952
Lease liabilities (Note 31)	3.63	1,107	734	12	(37)	1,816	3.27	1,088	1,801	56	(101)	2,844
Loan payables – variable rate	2.70	591,046	I	I	(16,939)	574,107	3.67	342,787	389,628	I	(42,914)	689,501
Total undiscounted financial liabilities		776.204	3.134	78.070	(17.697)	839.711		602.591	391.429	56	(43.817)	950.259

33. Financial risks and management (cont'd)

(b) Financial risk management policies and objectives (cont'd)

(iv) Liquidity risk (cont'd)

Derivative financial instruments

The liquidity analysis for derivative financial instruments has been drawn up based on the undiscounted net cash inflows/ (outflows) on the derivative instrument that settle on a net basis and the undiscounted gross inflows and outflows on those derivatives that require gross settlement. When the amount payable or receivable is not fixed, the amount disclosed has been determined by reference to the projected interest rates as illustrated by the yield curves existing at the end of the reporting period

Please refer to Note 21 for more details.

(v) Commodity price risk

Due to the nature of the Group's operations, the Group is exposed to changes in agricultural commodity prices.

The Group managed the exposure on commodity price risk by utilising forward physical contracts and/or derivatives to manage our open commodity positions. The Group also reviewed daily monitoring reports on market positioning to facilitate decision making process on our exposure.

At the end of the reporting period, a 5% increase/decrease of the commodities price index, with all other variables held constant, would have increased/decreased profit before income tax by US\$430,000 (2019: increased/decreased profit before income tax by US\$1,172,000) and increased/decreased equity by US\$430,000 (2019: increased/decreased equity by US\$1 172 000)

34. Related party transactions

Some of the Company's transactions and arrangements are with related parties and the effect of these on the basis determined between the parties is reflected in these financial statements

The Group entities entered into the following transactions with related parties:

Banking facilities covered by letter of comfort from penultimate ho Fee charged by penultimate holding company for issuance of letter Guarantee fee chargeable by penultimate holding company relating issuance of perpetual securities

Compensation of directors and key management personnel

The remuneration of directors and other members of key management personnel during the year were as follows:

Directors' fees (Note 8)

Short-term benefits

- Directors of the Company
- Other key management personnel

35. Segment information

The Group is a global leader in natural rubber industry, supporting the world's growing mobility needs through the origination, production and distribution of natural rubber. The Group sources a broad range of grades from all major origins globally, operates 38 natural rubber processing facilities in Indonesia, Malaysia, Thailand, China, Cameroon and Ivory Coast, and distributes to an international customer base through its network of warehouses and sales offices in South East Asia, China, the United States of America and Europe.

The key segments of the Group comprises the following:

- our distribution business under the brand name of Corrie MacColl, Momentum Technologies and Kelvin Terminals
- (b) distribution business in Singapore and China, whose customers are predominantly top-tier global tyre makers.
- (c) and taxation

Segmental performance is continuously monitored to optimise the allocation of resources between segments.

Segment assets and liabilities include items directly attributable to a segment as well as those that can be allocated on a reasonable basis.

159 Halcyon Agri | Corporate Report 2020 Book 2: Corporate Governance and Financial Reports

Financial risks and management (cont'd) M M

(cont'd)

and objectives

ent policies

Financial risk manageı

(q)

(p

risk (cont

Liquidity

(iv)



NOTES TO THE FINANCIAL STATEMENTS

For the financial year ended 31 December 2020

	Gr	oup
	2020	2019
	US\$'000	US\$'000
olding company	520,000	490,000
er of comfort ng to the	518	-
	6,000	-

	Group
2020 US\$'000	2019 US\$'000
399	446
981	1,145
1,118	1,056
2,498	2,647

(a) Corrie MacColl Group - This business segment includes our plantation and processing business in Cameroon and Malaysia and

HRC Group - This business segment includes our processing factories in Indonesia, China, Malaysia, Thailand and Ivory Coast, and

Corporate segment - covers group strategic management, corporate finance, group administration and legal matters, treasury,

For the financial year ended 31 December 2020

Corrie MacCo	Corrie MacColl Group	HRC Group		Corporate		Elimination			Consolidated	
	2019 US\$'000	000,\$SN	2019 US\$'000	000,\$SN	2019 US\$'000	2020 US\$'000	2019 US\$'000		2020 US\$'000	2019 US\$'000
	594,967 1,791	1,175,290 58,424	1,312,721 61,333	201 14,014	59 14,961	- (73,925)	- (78,085)	۲	1,708,786 _	1,907,747 -
34,782	596,758	1,233,714	1,374,054	14,215	15,020	(73,925)	(78,085)		1,708,786	1,907,747
21,658	30,697	80,259	76,595	14,062	15,021	(14,409)	(14,961)	в	101,570	107,352
(31,056)	45,382	2,311	(6,696)	(2,410)	(537)	(116)	171		(31,271)	38,320
									5,829 (31,228) 253	6,069 (40,826) (252)
									(56,417) (4,196)	3,311 (7,041)
									(60,613)	(3,730)
1,237,845	1,271,969	1,025,317	1,054,205	1,637,769	1,637,419	(1,936,940)	(2,048,636)	υ	1,963,991	1,914,957
789,664	808,246	844,474	866,140	852,352	1,029,239	(1,271,604)	(1,377,656)	۵	1,214,886	1,325,969
ı	I	13,618	14,702	(13,618)	(14,702)	I	I		I	I
9,359 -	9,108 -	21,240 (793)	21,993 (80)	1,264 _	1,064 _	1 1	1 1		31,863 (793)	32,165 (80)
(3,454)	(52,698)	1	I	I	I	I	I		(3,454)	(52,698)
11,482	5,917	2,510	(13,797)	I	I	I	I		13,992	(7,880)
8,697 27,558	19,645 37,105	7,506 321	10,139 285	346 -	1,071 _	1 1	1 1		16,549 27,879	30,855 37,390

nue to third party -segment revenue ta X asso id (loss)/pi result of befo nt assets ofit f ð tal

Segment information (cont'd)

35.

Halcyon Agri | Corporate Report 2020 161 Book 2: Corporate Governance and Financial Reports **35.** Segment information (cont'd)

Nature of adjustments and eliminations to arrive at amounts reported in the consolidated financial statements

- A. Inter-segment revenues are eliminated on consolidation.
- Management fee is eliminated on consolidation. Β.
- C. Elimination on investment in subsidiaries and intercompany balances.

D. Elimination on intercompany balances.

Geographical information

The Group's revenue from external customers and information about its segment assets (non-current assets including intangible assets, property, plant and equipment, plantation related properties, biological assets, investment properties, deferred charges and other assets) by geographical location are detailed below:

Sales of natural rubber Singapore Asia (excluding Singapore and China) China USA/Canada Europe Others

The table above shows the Group's revenue by geographical locations based on the origin of the customers' ultimate parent company.

Non-current assets Singapore Asia Africa Europe Others

Non-current assets presented above includes intangible assets, property, plant and equipment, plantation related properties, biological assets, investment properties, deferred charges, loans and other receivables, investment in associates and other assets as presented in the consolidated statement of financial position.



	Group
2020	2019
US\$'000	US\$'000
00.067	27.026
80,963	27,026
478,505	562,731
494,731	507,329
310,757	396,217
289,539	374,241
54,291	40,203
1,708,786	1,907,747

2020 US\$'000	Group 2019 US\$'000
76,761 558,238 559,722 28,001 16,957	22,226 562,384 500,614 28,842 15,835
1,239,679	1,129,901

For the financial year ended 31 December 2020

36. Fair value of assets and liabilities

(a) Fair value hierarchies

The Group categorises fair value measurements using a fair value hierarchy that is dependent on the valuation inputs used as follows:

Level 1 - Quoted prices (unadjusted) in active market for identical assets or liabilities that the Group can access at the measurement date,

Level 2 – Inputs other than quoted prices included within Level 1 that are observable for the asset or liability, either directly or indirectly, and

Level 3 - Unobservable inputs for the asset or liability.

(b) Assets and liabilities measured at fair value

The following table shows an analysis of each class of assets and liabilities measured at fair value at the end of the reporting period:

		Gro 20		
	Fair value meas	urements at the e	end of the reporting	period using
	Quoted prices	Significant		
	in active	observable		
	markets for	inputs other	Significant	
	identical	than quoted	unobservable	
	instruments	prices	inputs	
	(Level 1)	(Level 2)	(Level 3)	Total
	US\$'000	US\$'000	US\$'000	US\$'000
Assets measured at fair value				
Financial assets:				
Derivative financial instruments	15,854	-	-	15,854
Financial assets as at 31 December 2020	15,854	_	-	15,854
Non-financial assets:				
Inventories	-	362,029	-	362,029
Biological assets	-	-	355,378	355,378
Investment properties	-	-	43,584	43,584
Non-financial assets as at 31 December 2020	-	362,029	398,962	760,991
Liabilities measured at fair value				
Financial liabilities:				
Derivative financial instruments	7,498	-	-	7,498
Financial liabilities as at 31 December 2020	7,498	-	-	7,498
		Gro		
		20		
			end of the reporting	period using
	Quoted prices	Significant		
	in active	observable		
	markets for	inputs other	Significant	
	identical	than quoted	unobservable	
	instruments	prices	inputs	
	(Level 1)	(Level 2)	(Level 3)	Total
	US\$'000	US\$'000	US\$'000	US\$'000
Assets measured at fair value				
Financial assets:				
Derivative financial instruments	20,523	-	-	20,523
Einancial accets as at 31 December 2019	20 523			20 527

Financial assets as at 31 December 2019	20,523	-	-	20,523
Non-financial assets:				
Inventories	-	348,627	-	348,627
Biological assets	-	-	299,466	299,466
Investment properties	-	-	44,718	44,718
Non-financial assets as at 31 December 2019	-	348,627	344,184	692,811
Liabilities measured at fair value				
Financial liabilities:				
Derivative financial instruments	10,534	-	-	10,534
Financial liabilities as at 31 December 2019	10,534	_	_	10,534

36. Fair value of assets and liabilities (cont'd)

(b) Assets and liabilities measured at fair value (cont'd)

Assets measured at fair value Financial assets: Derivative financial instruments Financial assets as at 31 December 2020

Liabilities measured at fair value Financial liabilities: Derivative financial instruments

Financial liabilities as at 31 December 2020

Assets measured at fair value Financial assets: Derivative financial instruments
Financial assets as at 31 December 2019
Liabilities measured at fair value <i>Financial liabilities:</i> Derivative financial instruments
Financial liabilities as at 31 December 2019

(c) Level 2 fair value measurements

The fair value of inventories (except consumables) are calculated using quoted prices in relevant commodity exchanges at the end of the reporting period, making adjustments according to the stage of production of the inventories, port of loading, and grades of products. Where such prices are not available, the Group uses valuation models to determine the fair values based on relevant factors, including trade price quotations, time value and volatility factors underlying the commodities and commodity exchange price quotations and dealer quotations for similar commodities traded in different markets and geographical areas, existing at the end of the reporting period.



NOTES TO THE FINANCIAL STATEMENTS

Fair value meas Quoted prices in active markets for identical instruments (Level 1) US\$'000	Com 20; urements at the e Significant observable inputs other than quoted prices (Level 2) US\$'000	20	ng period using Total US\$'000		
10,578 10,578			10,578 10,578		
10,335 10,335	-		10,335 10,335		
Company 2019 Fair value measurements at the end of the reporting period using Quoted prices Significant in active observable markets for inputs other Significant identical than quoted unobservable instruments prices inputs (Level 1) (Level 2) (Level 3) Total US\$'000 US\$'000 US\$'000					

928	-	-	928
928	-	-	928
507	-	-	507
507	-	-	507

For the financial year ended 31 December 2020

36. Fair value of assets and liabilities (cont'd)

(d) Level 3 fair value measurements

(i) Information about significant unobservable inputs used in Level 3 fair value measurements

Biological assets

The fair value of the Group's major biological assets has been determined based on valuations by an independent professional valuer using the discounted cash flow valuation approach. The most significant inputs into the discounted cash flow valuation approach are the average annual yield and discount rate. The fair value of biological assets is computed using the following:

	2020	2019
Malaysia		
Average annual yield for oil palm and rubber trees in Malaysia plantation		
(mT per ha)	1.7	1.7
Discount rate for oil palm and rubber trees in Malaysia plantation (%)	11.0	11.0
Average yield per tapping cycle for oil palm in Malaysia plantation		
(mT per ha)	7.4	7.4
Cameroon		
Average annual yield for rubber trees in Cameroon plantation		
(mT per ha)	1.7 – 2.0	1.7 - 2.0
Discount rate for rubber trees in Cameroon plantation (%)	13.0	13.0

An increase in average annual yield per hectare will result in an increase to the fair value of biological assets, while an increase in discount rate will result in a decrease of estimated fair value.

At the end of the reporting period, a 1.0% increase/decrease in average annual yield will increase/decrease the fair value of biological asset by US\$6,488,000 and a 0.5% increase/decrease in discount rate will decrease/increase the fair value of biological asset by US\$19,577,000 for Cameroon plantations.

Investment properties

The fair value of the Group's investment properties has been derived using the sales comparison approach. Sales prices of comparable properties in close proximity are adjusted for differences in key attributes such as property location, accessibility, topography, facilities and utilities, size and date of transaction.

(ii) Movements in Level 3 assets measured at fair value

The following table presents the reconciliation for all assets measured at fair value based on significant unobservable inputs (Level 3):

	Biological assets US\$'000	2020 Investment properties US\$'000	Total U\$\$'000
Group			
Opening balance	299,466	44,718	344,184
Fair value gain recognised in profit or loss	3,454	793	4,247
Additions	25,602	-	25,602
Depreciation for the year	(1,862)	-	(1,862)
Reclassification to assets of disposal classified			
as held-for-sale (Note 23)	_	(1,680)	(1,680)
Reclassification	3,147	-	3,147
Exchange differences	25,577	(247)	25,330
Closing balance	355,384	43,584	398,968

	Biological assets US\$'000	2019 Investment properties US\$'000	Total US\$'000
Group			
Opening balance	10,225	46,799	57,024
Fair value gain recognised in profit or loss	52,698	80	52,778
Additions	728	-	728
Depreciation for the year	(46)	-	(46)
Reclassification to assets of disposal classified			
as held-for-sale (Note 23)	_	(4,820)	(4,820)
Reclassification	239,874	-	239,874
Exchange differences	(4,013)	2,659	(1,354)
Closing balance	299,466	44,718	344,184

There has been no transfer from Level 1 and Level 2 to Level 3 for the financial years ended 31 December 2020 and 31 December 2019.

36. Fair value of assets and liabilities (cont'd)

(d) Level 3 fair value measurements (cont'd)

(iii) Valuation policies and procedures

It is the Group's policy to engage external valuation experts to perform the valuation of biological assets and investment properties. The management is responsible for selecting and engaging valuation experts that possess the relevant credentials and knowledge on the subject of valuation, valuation methodologies, and SFRS(I) 13 fair value measurement guidance.

Management reviews the appropriateness of the valuation methodologies and assumptions adopted, and the reliability of the inputs used in the valuations.

(e) Fair value of financial instruments not measured at fair value and whose carrying amounts are reasonable approximation of fair value

The carrying amounts of cash and bank balances (Note 18), trade receivable (Note 19), loans and other receivables (Note 20), trade payables (Note 24), other payables (Note 25), and loan payables (Note 26) approximate their respective fair values due to the relatively short-term maturity of these financial instruments or that they are floating rate instruments that are re-priced to market interest rates on or near the statement of financial position date.

37. Dividends on ordinary shares

The Group has not paid dividend on ordinary shares during the Financial Year 2020 and 2019.

38. Capital management

The Group reviews its capital structure at least annually to ensure that the Group will be able to continue as a going concern, while maximising the return to stakeholders through the optimisation of the debt and equity balance. Refer to Note 2.1 for current year review.

The Group is required to comply with loan covenants imposed by the lenders, unless it is specifically waived by the lenders. This externally imposed requirement has been complied with by the Group in financial year ended 31 December 2019 and 31 December 2020, with the exception of loans of certain subsidiaries for financial year ended 31 December 2020. As at 31 December 2020, the subsidiaries obtained waivers from the banks for bank loans with carrying amount of US\$180,861,000 (2019: US\$97,540,000) for the non-fulfilment of financial covenants. The Company has obtained waiver from the bank to test certain financial covenants for a bank loan amounting to US\$58,766,000 (2019: US\$74,485,000) as at 31 December 2020.

The capital structure of the Group comprises only of issued capital and retained earnings. The Group manages its capital structure and makes adjustments to it, in light of changes in economic conditions. To maintain or adjust the capital structure, the Group may adjust the dividend payment to shareholders, return capital to shareholders or issue new shares. No changes were made in the objectives, policies or processes during the years ended 31 December 2020 and 31 December 2019.

The Group monitors capital using a gearing ratio, which is net borrowing divided by total equity. The Group includes within net borrowing, loans and borrowings, lease liabilities, adjusted for working capital items.

Loan payables (Note 26)
Lease liabilities (Note 31)
Total borrowing

Adjust for: Working capital items

- Trade receivables (Note 19)

- Inventories (Note 22)
- Cash and bank balances (Note 18)
- Trade payables (Note 24)

Adjusted net borrowing

Total equity

Adjusted gearing ratio



NOTES TO THE FINANCIAL STATEMENTS

	Group
2020	2019
US\$'000	US\$'000
1,011,585	1,123,733
12,010	13,327
1,023,595	1,137,060
(157,385)	(133,753)
(389,252)	(375,394)
(45,722)	(57,905)
33,178	38,331
464,414	608,339
749,105	588,988
0.62	1.03

For the financial year ended 31 December 2020

39. Event occurring after the reporting period

a) Striking-off a subsidiary

In February 2021, the Group struck off its wholly-owned dormant subsidiary, JFL Agro Sdn. Bhd. The deregistration did not result in any profit or loss impact.

b) Changes of interest in a subsidiary

In March 2021, a subsidiary of the Group, HeveaConnect Pte. Ltd. ("HeveaConnect") issued 35,162 new ordinary shares ("HC shares") to a third party for US\$1,500,000 and the Company transferred 56,962 HC shares (the "Trust Shares") into a trust managed and administered by an independent trustee.

Subsequent to the issuance of new HC shares and transfer of the Trust Shares, the Company's effective shareholding in HeveaConnect has reduced from 71.09% to 49.91%. Accordingly, HeveaConnect ceased to be a Company's subsidiary and it will be equity-accounted for as an associate.

c) Loan refinancing

> In April 2021, the Company has secured a syndicated loan of US\$270,000,000 (the "Syndicated Loan") with an option to upsize to US\$300,000,000. The Syndicated Loan carries a tenure of three years and the proceeds will be used to refinance an existing term loan of US\$300,000,000 that is due in December 2021. The completion of Syndicated Loan is subject to fulfilment of, inter alia, the Conditions Precedent as set out in the facility agreement, which are expected to be satisfied in May 2021.

The proforma financial effects subsequent to the drawdown of the Syndicated Loan are as follows:

	31 December 2020	Effects of Syndicated Loan	31 December 2020 (Proforma)
	US\$'000	US\$'000	US\$'000
Consolidated statement of financial position			
Loan payables (current)	836,715	(270,000)	566,715
Net current (liabilities)/assets	(240,530)	270,000	29,470
Loan payables (non-current)	174,870	270,000	444,870

d) Return of the South Concession owned by Sud Cameroun Hevea S.A. ("Sudcam")

In February 2021, the Board of Sudcam, a non-wholly owned subsidiary of the Group, has approved the returning of the South Concession, which comprises 13,731 hectare of unplanted lands, to the Cameroonian government. Subsequently, the management of Sudcam has submitted a formal request to the Ministry of State Property, Surveys and Land Tenure of Cameroon regarding this matter, to which the Ministry has yet to respond.

40. Authorisation of financial statements for issue

The financial statements for the year ended 31 December 2020 were authorised for issue in accordance with a resolution of the directors on 10 May 2021.

STATISTICS OF SHAREHOLDINGS

AS AT 30 APRIL 20

Issued and paid-up share cap Number of issued shares Number of treasury shares Number of subsidiary holdings Voting rights on a poll

08 46 595,011,9

IGS

DISTRIBUTION OF SHAREHO

SIZE OF SHAREHOLDING

00 - 1,0001,001 - 10,000 10,001 - 1,000,000 1,000,001 AND ABOVE TOTAL

EHOLDERS **TWENTY LARGEST SH**

ONAL (OVERSEAS) PTE L TE LIMITED ES SINGAPORE PTE LTD IVATE) LIMITED K.) LIMITED L FUND II (CAYMAN) LIMITED ES (PTE.) LIMITED S PRIVATE LIMITED) LTD ORE LIMITED

EES SINGAPORE PTE. LTD D PTE LTD APORE) PT ETER SILVIO

MAYBANK KIM ENG

CREDENCE CA

RAFFLES N

OCBC SECU

ANWELL (

SUBSTANTIAL SHAREHOLDERS

antial Share nternational (Overseas), I chem International Corpora Corporatio

China-Africa Ag

ted.

Each of

(3)

China-Africa oration Gondobi e Bintati by GMG Holding (H.H


ndobintoro are dee

REHOLDINGS HELI

IN HANDS OF PUBLIC

d by the public.

erested in the shares





HALCYON AGRI CORPORATION LIMITED

180 Clemenceau Avenue #05-02 Haw Par Centre Singapore 239922 www.halcyonagri.com

