

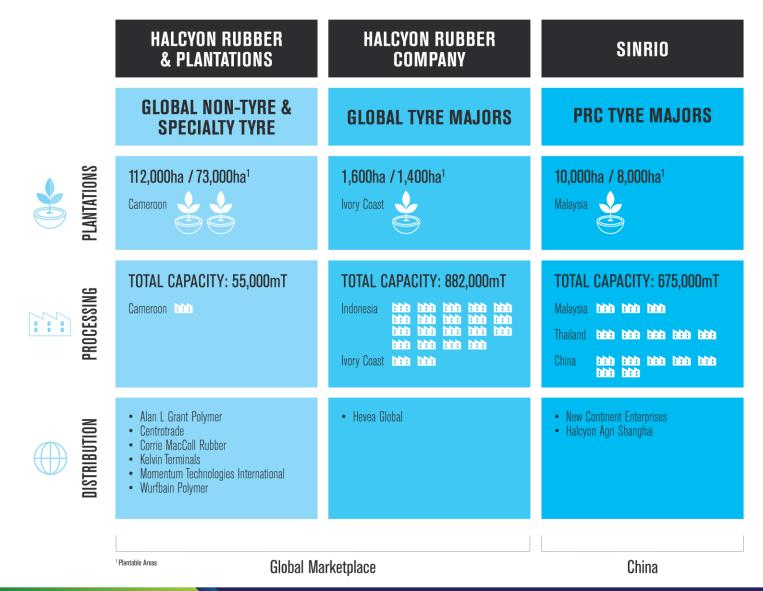


# **Annual General Meeting**

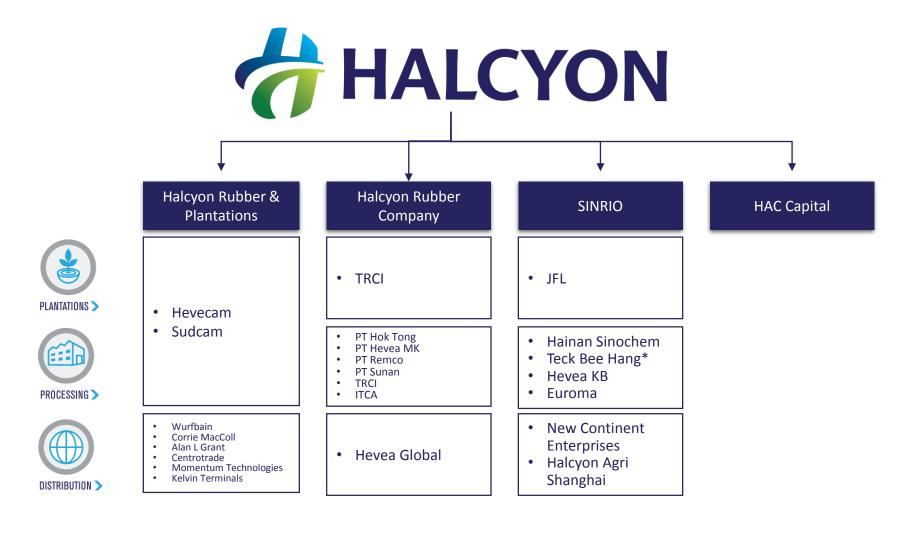
23 April 2018

# Our Business Architecture

# Halcyon Global Operating Structure



## Halcyon Corporate Structure



<sup>\*</sup> Teck Bee Hang's shareholding is currently owned by HRP

## Halcyon Rubber & Plantations

- Under the **Centrotrade** franchise, HRP is well positioned to supply specialised latex and other rubber products to customers.
- Recent acquisition and revival of some of world's oldest rubber trading names in Wurfbain, Corrie MacColl and Alan L Grant allows us to further expand our distribution network through these regional champions.
- Processing is supported by Hevecam.
- Our NR plantation land in Cameroon is almost <u>112,000 hectares</u> (that is 1.5x land size of Singapore!).



## Halcyon Rubber Company

- HEVEA Global is well positioned to provide Technically Specified Rubber (TSR) from Indonesia and Africa to the Global Tyre Majors.
- Supported by production capacity of 19 factories in Indonesia and 2 factories in Ivory Coast.
- We are now the single largest SIR producer with 826,000 MT capacity.
- Setting the industry standard HEVEAPRO framework represents our unwavering commitment to uphold the highest standard for quality, responsibility and sustainability in global rubber production.

### **Major Customers**











### **SINRIO**

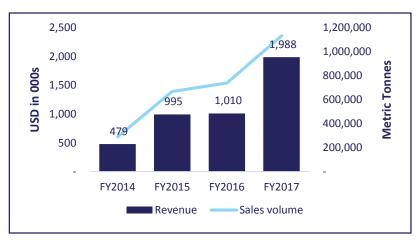
- New Continent Enterprises spearheads our distribution into the PRC tyre manufacturers market.
- Backed by annual production capacity of 675,000 MT, NCE distributes
  HEVEAPRO quality TSR from Malaysia, Thailand and China.
- NCE also aims to serve as a partner for the PRC Tyre Majors, by providing endto-end supply chain services for TSR products.



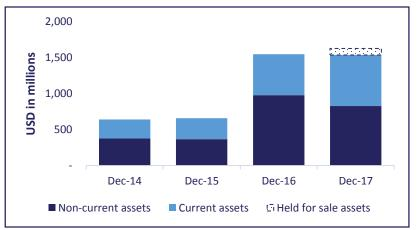
# Our Performance

# Halcyon Group Financials

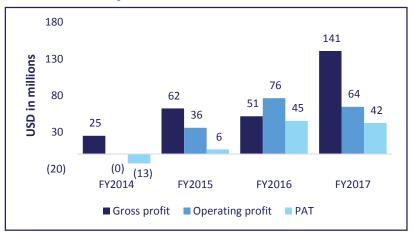
#### **Revenue and Sales Volume**



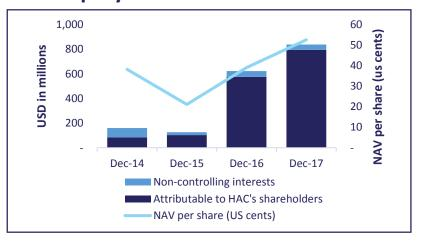
#### **Total Assets**



### **Profitability**

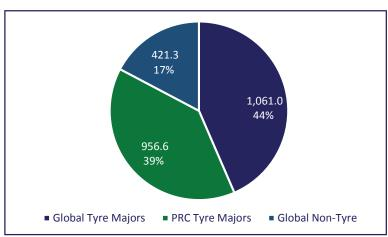


### **Total Equity**

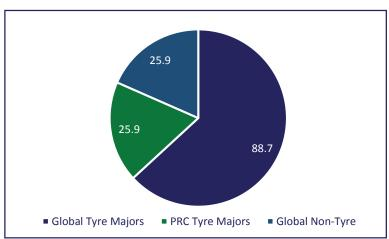


### Performance of Business Units

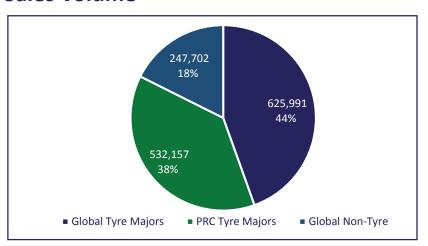
#### Revenue<sup>1</sup>



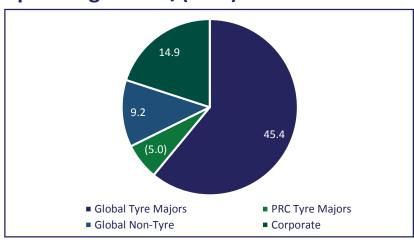
#### **Gross Profits**



#### Sales Volume<sup>1</sup>



### **Operating Profits/(Loss)**



 $<sup>^{1}</sup>$  Before elimination of US\$460.5m and 272,999 mT respectively

Latest Update: SudCam Development

























